

New Process for Submitting Ongoing Obligation Requirements in CIDI

June 24, 2021

Customer Readiness Team Nicole Hines

Updated 5/13/2021

The information contained in these materials is provided for general information only and does not constitute legal or regulatory advice. The ultimate responsibility for complying with the ISO FERC Tariff and other applicable laws, rules or regulations lies with you. In no event shall the ISO or its employees be liable to you or anyone else for any decision made or action taken in reliance on the information in these materials.

Housekeeping



Make sure to keep yourself muted unless you have a question If you have a question, you may either ask over the phone or in the chat



ISO PUBLIC - © 2021 CAISO

Agenda

- Introduction
- What is an ongoing obligation?
- What is CIDI?
 - How do I get access?
 - Logging in and submitting an ongoing obligation CIDI ticket
 - Adding comments and attachments
- Naming convention
- Live walkthrough
- Survey





Introduction

- Today's Training is Split into 2 Parts:
 - General Overview of New Process
 - Step-by-Step Walkthrough of Submitting a CIDI Ticket
 - Documented Procedure: <u>http://www.caiso.com/Documents/How-to-Submit-Documentation-for-Applications-and-Ongoing-Obligations.pdf</u>

CBT Ongoing Obligations: http://www.caiso.com/CBT/OngoingObligationsOfSchedulingCoordinators/OngoingObliga tionsOfSchedulingCoordinators.html



Acronyms

- SC: Scheduling Coordinator
- CRRH: Congestion Revenue Rights Holder
- BPM: Business Practice Manual
- CIDI: Customer Inquiry, Dispute and Information
- SCID: Scheduling Coordinator identifier
- BSCID: Base Schedule Coordinators identifier
- UAA: User Access Administrator
- CBT: Computer based training (links in presentation)
- Org ID: organizational identifier



What is an Ongoing Obligation?

- As outlined in the CAISO Tariff section 4, CAISO agreements and the SC and CRR Holder BPMs, ongoing obligations are continues changes that impact market participants.
- These changes include, but are not limited to:
 - Banking changes
 - Legal name and address changes
 - Resource transfers and end dates
 - SCID/BSCID maintenance
 - Terminations

CBT Ongoing Obligations:

http://www.caiso.com/CBT/OngoingObligationsOfSchedulingCoordinators/OngoingObligationsOfSche dulingCoordinators.html



Why Change?

Current Process

- The current process is to send an email with ongoing obligation or maintenance requests to a group email box.
- Cons of current process:
 - Emails can be overlooked
 - No visibility once submitted
 - Was it submitted?
 - Less Secure (from IT prospective)

New Process

- The new process addresses the shortfalls of current process
 - More secure: certificate required
 - Direct visibility to request
 - Confirmation of submission and status
 - Keeps company information in single location for better customer service



What Is CIDI?

Customer Inquiry, Dispute and Information

- Central database used for more efficient customer relations
- Allows customers to submit questions, settlement disputes and information requests from CAISO subject matter experts
- Secured system that requires a login to better ensure customer data.



New as of April 2021: You will now use CIDI to submit ongoing obligation data.



How Do I Get Access to CIDI?

Each entity has a User Access Administrator (UAA)

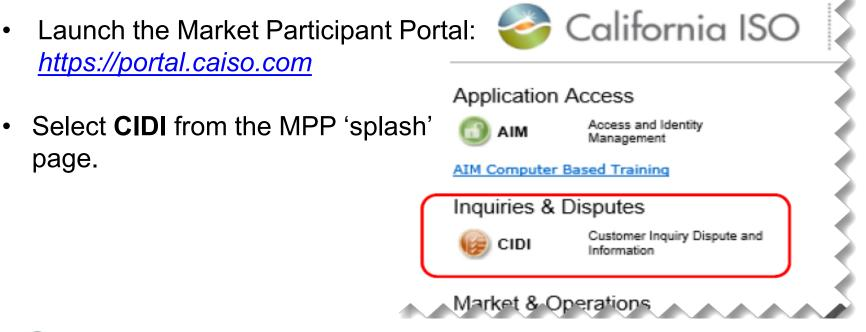
- UAAs are responsible for provisioning access to CIDI and other CAISO applications for their company.
- If you do not have a CIDI log in, please ask your UAA to provision you access
- If you do not know who your UAA is, please reach out to your client rep or email <u>SCRequests@caiso.com</u> and we can provide you with the name of your UAA

CBT: <u>http://www.caiso.com/CBT/How-To-Gain-Access-To-CAISO-Applications/HowToGainAccessToCAISOApplications.html#/</u>



Logging into CIDI for Existing Clients

- You must have an SCID or Org ID and a CAISO issued certificate to enter CIDI:
 - An Org ID is an identifier used for applicants until a company is certified with the CAISO. Use Org ID anytime it asks for SCID.



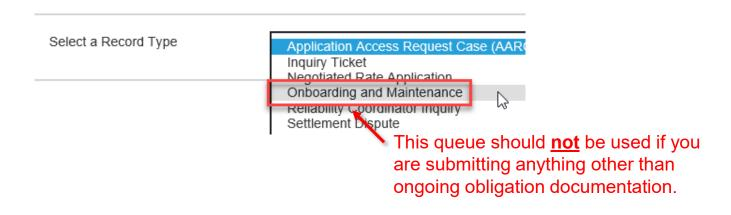


How to Submit a CIDI Ticket

• Log into CIDI, click on Submit a Case.



- Select Onboarding and Maintenance as the Record Type.
 - This is key to prevent delays and routing error to another team.
 - This queue is for submitting ongoing obligation documentation ONLY! New Case





Enter applicable SCID(s). If you have multiple SCIDs (i.e. banking changes) you would enter the parent SCID.

Select SCID from the drop down list



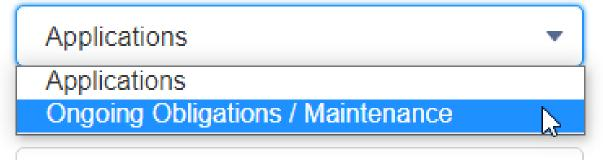


SCID

Select "Ongoing Obligations/Maintenance" option.

Select Ongoing Obligations / Maintenance for the request type

* Request Type - Please select one





Request

Type

Inquiry Type From the drop down, pick one of the 6 defined items or select 'Other' if you are not sure or your submission is not defined.

The inquiry type will help define the submission.

* Inquiry Type - Please select one

Banking Change

Banking Change Name, Address, Contact Changes Transfers or End Dates Information Sheets Additional SCID Request Termination Other



How do I categorize my document?

- There are 7 inquiry options to choose from:
 - Banking
 - Name, Address, Contact Changes
 - Transfers or End Dates
 - Information Sheets

- Additional SCID Request
- Termination
- Other
- If your ongoing obligation does not fit one of the 6 defined inquiry types, please select 'Other'
- See Appendix A of the "<u>How to submit Documentation</u>" document on the CAISO website for a list of inquiry types and links to the documents



Appendix A: Document Types

Below is a list of documents and links for submission.

New clients can also go to our website for more information by clicking <u>HERE</u>.

Existing clients can also go to our website for more information by clicking <u>HERE</u>.

Convergence Bidding Registration information <u>HERE</u>.

Congestion Revenue Rights information <u>HERE</u>.

List of documents for Inquiry Type

- Banking Change
 - This is used to update any banking information or type (Fed Wire, ACH, Direct Debit)
 - EFT Procedure:

http://www.caiso.com/Documents/ElectronicFundsTransferProcedure.pdf



Subject

Enter a short description of the submission.

Enter in a short summary of why you are submitting a CIDI ticket

* Subject

Banking change for CAISO SCID 0INT



Description

Enter a longer case description (up to 32,000 characters). Text field only all graphics must be submitted as attachments. If multiple SCID(s) list all here.

Enter longer description that will provide additional information about your request.

* Description

The CAISO would like to change the banking information for SCID 0INT and all child SCID associated: 1INT, 2INT, 3INT.



What Information Goes into the CIDI Ticket? Resource Doly as applicable: Enter the Resource ID if the ticket is associated to a given resource.

When applicable, please insert the resource ID for your request. If you are submitting multiple resource ID on one (1) document submission, please list all of the resource IDs in the description.

Resource ID

ResID_Unit_2



Enter other users' email addresses that you wish to receive ticket status updates. Recipients

Your email address is default when submitting a CIDI ticket; however, if multiple personnel need to be kept informed of the ticket status, enter the email addresses here.

Email Recipients

nhines@caiso.com, screquests@caiso.com



Email

New Case: Onboarding and Maintenance

OINT	•	
*Request Type - Please select (one	
Applications	•	
* Inquiry Type - Please select or	e	
Banking Change	•	
*Subject		
Banking change for CAISO S	CID 0INT	
* Description		
The CAISO would like to chan associated: 1INT, 2INT, 3INT.	nge the banking informat	tion for SCID 0INT and all child SCI

Resource ID

ResID_Unit_2

Email Recipients

nhines@caiso.com, screquests@caiso.com



Submitting A Ticket

• Once all the information is entered into the CIDI ticket, click 'Next' at the bottom of the screen.

mail Recipients	
SCRequests@caiso.com	
	Cancel Next



Submitting A Ticket

• After clicking 'Next', you will be re-directed to a page that shows you the ticket/case number

Case Number	
00235017	
ormation	
	Follow-up Date
_	Functional Environment
	Production
	00235017



Adding Additional Information

You can post additional information to the 'Comments' section by clicking 'Add Comment'.

✓ Detailed Information

Resource ID ABC Unit1 Contact Information Contact Name Contact Email Customer SERVICE4 mmouanetry@caiso.com Contact Phone Email Recipients SCRequests@caiso.com System Information Date/Time Opened Date/Time Closed 3/2/2021 9:25 AM

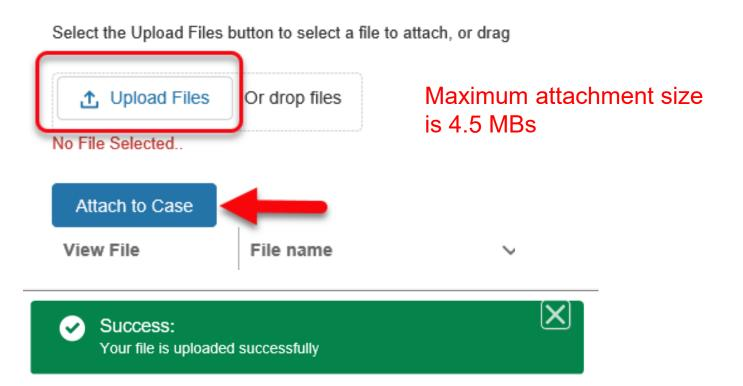
Case Comments





Adding Attachments

You can post additional information to the 'Comments' section and add attachments where it says 'Upload Files'









- These documents are used for audit purposes. It is important that you use the proper naming convention.
- See Appendix B of the "<u>How to Submit Documentation</u>" document on the CAISO website for a list of how to name your documents.
- If you are unsure how to name your document and you cannot find it in Appendix B, please email us at <u>SCRequests@caiso.com</u>



Appendix B: Document Naming Convention

Document	NAMING CONVENTION
Additional BSCID Request Letter	BSCID_BSCID REQUEST_DATE
Additional SCID Request Letter	SCID_SCID REQUEST_DATE
Address Change Form	SCID_ADDRESS_DATE
Affiliate Form	SCID_AFFILIATE_DATE
Any document not listed	SCID_OTHER_DATE



Refer to your agreements in place with the ISO & the ISO tariff for required ongoing obligations and responsibilities





ISO PUBLIC - © 2021 CAISO





ISO PUBLIC - © 2021 CAISO

29

Live Walkthrough: Step-By-Step





Questions on the walkthrough?



ISO PUBLIC - © 2021 CAISO

31

What Did You Think of Today's Training?

We hope today's training was helpful. Please use the below link to take a short 3 to 5 minute survey and let us know how we did today.

https://www.surveymonkey.com/r/caisocoursesurvey





Thank you for your participation!

For more detailed information on anything presented, please visit our website at: www.caiso.com

Or send an email to: SCRequests@caiso.com



ISO PUBLIC - © 2021 CAISO