

Wind and Solar Curtailment April 02, 2017

This report is produced daily to provide a detailed accounting of the wind and solar renewable generation that was curtailed and the reasons why¹. This report should be read in the context of the Renewables Watch report for a more complete understanding of both renewable curtailment and generation².

Wind and solar curtailments are grouped into the following categories:

- 1. Economic Local: Market dispatch of generators with economic bids to mitigate local congestion³.
- 2. Economic System: Market dispatch of generators with economic bids to mitigate systemwide oversupply⁴.
- 3. SelfSchCut Local: Market dispatch of self-schedules to mitigate local congestion.
- 4. SelfSchCut System: Market dispatch of self-schedules to mitigate system-wide oversupply.
- 5. ExDispatch Local: Exceptional dispatch to mitigate local congestion.
- 6. ExDispatch System: Exceptional dispatch to mitigate system-wide oversupply.

Note: Amounts smaller than 1 MW are filtered out for simplicity. Such small curtailments are occasionally observed when forecasts are lower than Pmin when market will de-commit the unit and send the 0 MW dispatch.

CAISO/HZ 1 April 02, 2017

¹Only wind and solar resources can be reported in this manner because these resources have a forecast. Curtailment is defined as the difference between actual production and the forecast when actual production is less than the forecast.

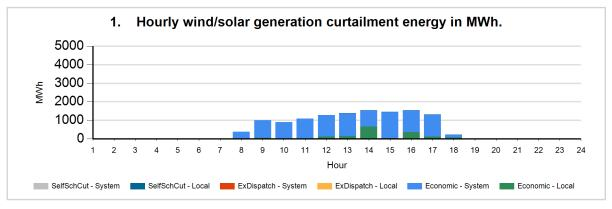
²The Renewables Watch report provides daily actual renewable production within the ISO grid. It is available at: http://www.caiso.com/green/renewableswatch.html.

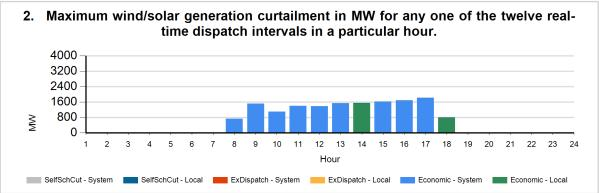
³Congestion occurs when available, least-cost energy cannot be delivered to some loads because transmission facilities do not have sufficient capacity to deliver the energy.

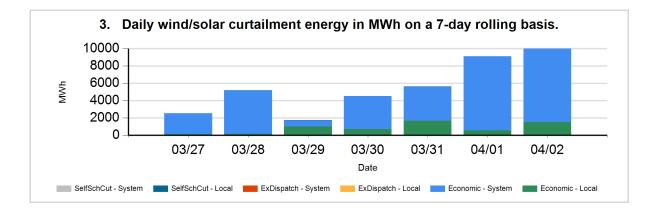
⁴For more information on oversupply conditions, please see: https://www.caiso.com/Documents/FlexibleResourcesHelpRenewables FastFacts.pdf

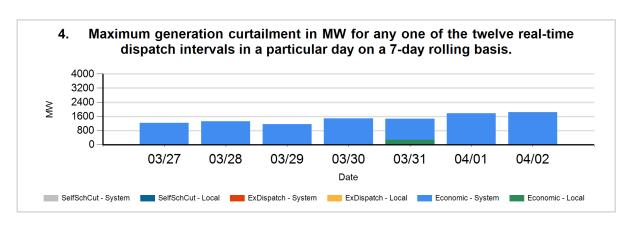


The following charts show the daily and 7-day rolling wind and solar curtailment by category, if any.











Data used to produce hourly charts

DATE	HOUR	CURT TYPE	REASON	FUEL TYPE	CURTAILED MWH	CURTAILED MW
04/02	8	Economic	Local	SOLR	0	
04/02	8	Economic	System	SOLR	320	636
04/02	8	Economic	System	WIND	56	105
04/02	9	Economic	Local	SOLR	45	
04/02	9	Economic	Local	WIND	0	
04/02	9	Economic	System	SOLR	951	1484
04/02	9	Economic	System	WIND	10	29
04/02	10	Economic	Local	SOLR	2	2
04/02	10	Economic	System	SOLR	902	1090
04/02	10	Economic	System	WIND	1	2
04/02	11	Economic	Local	SOLR	4	4
04/02	11	Economic	System	SOLR	1093	1403
04/02	11	Economic	System	WIND	0	0
04/02	12	Economic	Local	SOLR	111	7
04/02	12	Economic	Local	WIND	0	
04/02	12	Economic	System	SOLR	1170	1382
04/02	12	Economic	System	WIND	0	0
04/02	13	Economic	Local	SOLR	137	29
04/02	13	Economic	Local	WIND	0	
04/02	13	Economic	System	SOLR	1245	1494
04/02	13	Economic	System	WIND	0	0
04/02	13	SelfSchCut	Local	SOLR	2	3
04/02	14	Economic	Local	SOLR	651	1541
04/02	14	Economic	Local	WIND	5	13
04/02	14	Economic	System	SOLR	867	
04/02	14	Economic	System	WIND	4	
04/02	14	SelfSchCut	Local	SOLR	3	3
04/02	15	Economic	Local	SOLR	24	20
04/02	15	Economic	System	SOLR	1421	1566



04/02	15	Economic	System	WIND	10	25
04/02	15	SelfSchCut	Local	SOLR	4	4
04/02	16	Economic	Local	SOLR	353	20
04/02	16	Economic	Local	WIND	1	
04/02	16	Economic	System	SOLR	1168	1658
04/02	16	Economic	System	WIND	7	8
04/02	16	SelfSchCut	Local	SOLR	4	4
04/02	17	Economic	Local	SOLR	118	18
04/02	17	Economic	Local	WIND	0	
04/02	17	Economic	System	SOLR	1176	1656
04/02	17	Economic	System	WIND	23	147
04/02	17	SelfSchCut	Local	SOLR	2	4
04/02	18	Economic	Local	SOLR	74	790
04/02	18	Economic	Local	WIND	0	1
04/02	18	Economic	System	SOLR	136	
04/02	18	Economic	System	WIND	0	
04/02	18	SelfSchCut	Local	SOLR	5	14
04/02	19	Economic	Local	SOLR	1	6

The information contained in this report is preliminary and subject to change without notice. No inference, decision or conclusion should be made based on the information in this report or any series of these reports. All values are hourly average unless otherwise stated. Questions about this report should be directed to Hong Zhou at hzhou@caiso.com.

CAISO/HZ 4 April 02, 2017