

Wind and Solar Curtailment April 25, 2024

This report is produced daily to provide a detailed accounting of the wind and solar renewable generation that was curtailed and the reasons why¹. This report should be read in the context of the Renewables Watch report for a more complete understanding of both renewable curtailment and generation².

Wind and solar curtailments are grouped into the following categories:

- 1. Economic Local: Market dispatch of generators with economic bids to mitigate local congestion³.
- 2. Economic System: Market dispatch of generators with economic bids to mitigate system-wide oversupply.
- 3. SelfSchCut Local: Market dispatch of self-schedules to mitigate local congestion.
- 4. SelfSchCut System: Market dispatch of self-schedules to mitigate system-wide oversupply.
- 5. ExDispatch Local: Exceptional dispatch to mitigate local congestion.
- 6. ExDispatch System: Exceptional dispatch to mitigate system-wide oversupply.

Note: Amounts smaller than 1 MW are filtered out for simplicity. Such small curtailments are occasionally observed when forecasts are lower than Pmin when market will de-commit the unit and send the 0 MW dispatch.

¹Only wind and solar resources can be reported in this manner because these resources have a forecast. Curtailment is defined as the difference between actual production and the forecast when actual production is less than the forecast.

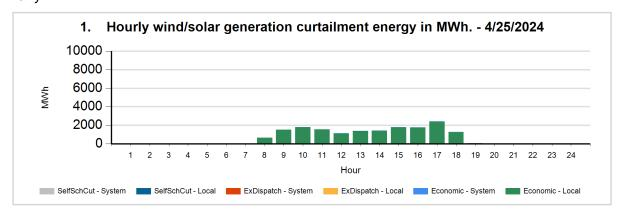
²The Renewables Watch report provides daily actual renewable production within the ISO grid. It is available at: http://www.caiso.com/green/renewableswatch.html.

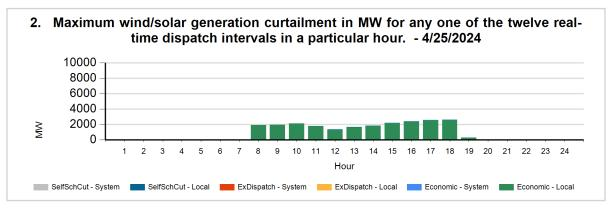
³Congestion occurs when available, least-cost energy cannot be delivered to some loads because transmission facilities do not have sufficient capacity to deliver the energy.

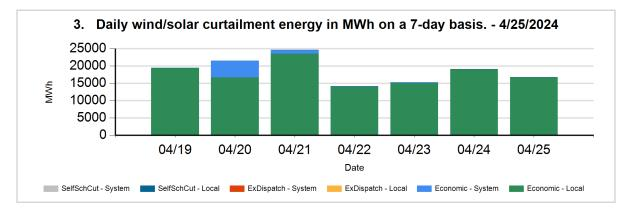
For more information on oversupply conditions, please see: https://www.caiso.com/Documents/FlexibleResourcesHelpRenewables FastFacts.pdf

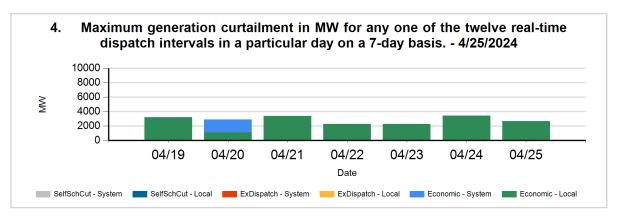


The following charts show the daily and 7-day wind and solar curtailment by category, if any.



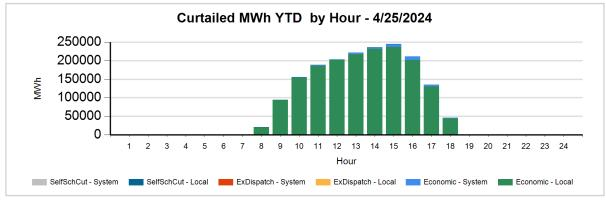




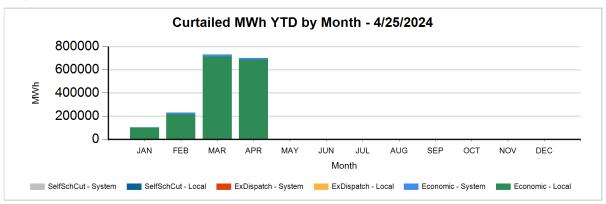




The following charts show hourly year to date wind and solar curtailment by category, if any.



The following charts show monthly year to date wind and solar curtailment by category, if any.



TYPE	YTD CURTAILED MWH - 4/25/2024
LocalEconomic	1,718,229
LocalSelfSchCut	1,011
SystemEconomic	39,986
TOTAL	1,759,226



Data used to produce hourly chart

DATE	HOU R	CURT TYPE	REASON	FUEL TYPE	CURTAILED MWH	CURTAILED MW
04/25	6	Economic	Local	WIND	0	
04/25	6	Economic	System	WIND	1	14
04/25	8	Economic	Local	SOLR	641	1886
04/25	8	Economic	Local	WIND	3	17
04/25	9	Economic	Local	SOLR	1512	1948
04/25	10	Economic	Local	SOLR	1694	1820
04/25	10	Economic	Local	WIND	115	291
04/25	11	Economic	Local	SOLR	1553	1751
04/25	11	Economic	Local	WIND	5	56
04/25	12	Economic	Local	SOLR	1137	1369
04/25	12	Economic	System	SOLR	1	9
04/25	13	Economic	Local	SOLR	1372	1678
04/25	13	Economic	System	SOLR	9	
04/25	13	SelfSchCut	Local	SOLR	1	5
04/25	14	Economic	Local	SOLR	1409	1832
04/25	14	Economic	System	SOLR	1	
04/25	14	SelfSchCut	Local	SOLR	2	4
04/25	15	Economic	Local	SOLR	1746	2047
04/25	15	Economic	Local	WIND	33	120
04/25	15	Economic	System	SOLR	24	37
04/25	15	Economic	System	WIND	1	
04/25	15	SelfSchCut	Local	SOLR	0	
04/25	16	Economic	Local	SOLR	1709	2322
04/25	16	Economic	Local	WIND	38	92
04/25	16	Economic	System	SOLR	0	1
04/25	16	Economic	System	WIND	1	
04/25	16	SelfSchCut	Local	SOLR	1	
04/25	17	Economic	Local	SOLR	2328	2422
04/25	17	Economic	Local	WIND	79	106
04/25	17	Economic	System	SOLR	27	51
04/25	18	Economic	Local	SOLR	1198	2271



04/25	18	Economic	Local	WIND	79	349
04/25	18	Economic	System	SOLR	7	18
04/25	19	Economic	Local	SOLR	59	300

The information contained in this report is preliminary and subject to change without notice. No inference, decision or conclusion should be made based on the information in this report or any series of these reports. All values are hourly average unless otherwise stated. Questions about this report should be directed to Short-Term Forecasting at ShortTermForecasting@caiso.com.