

## Wind and Solar Curtailment March 13, 2024

This report is produced daily to provide a detailed accounting of the wind and solar renewable generation that was curtailed and the reasons why¹. This report should be read in the context of the Renewables Watch report for a more complete understanding of both renewable curtailment and generation².

Wind and solar curtailments are grouped into the following categories:

- 1. Economic Local: Market dispatch of generators with economic bids to mitigate local congestion<sup>3</sup>.
- 2. Economic System: Market dispatch of generators with economic bids to mitigate system-wide oversupply.
- 3. SelfSchCut Local: Market dispatch of self-schedules to mitigate local congestion.
- 4. SelfSchCut System: Market dispatch of self-schedules to mitigate system-wide oversupply.
- 5. ExDispatch Local: Exceptional dispatch to mitigate local congestion.
- 6. ExDispatch System: Exceptional dispatch to mitigate system-wide oversupply.

Note: Amounts smaller than 1 MW are filtered out for simplicity. Such small curtailments are occasionally observed when forecasts are lower than Pmin when market will de-commit the unit and send the 0 MW dispatch.

<sup>1</sup>Only wind and solar resources can be reported in this manner because these resources have a forecast. Curtailment is defined as the difference between actual production and the forecast when actual production is less than the forecast.

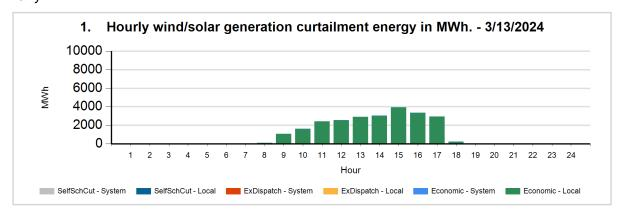
<sup>2</sup>The Renewables Watch report provides daily actual renewable production within the ISO grid. It is available at: <a href="http://www.caiso.com/green/renewableswatch.html">http://www.caiso.com/green/renewableswatch.html</a>.

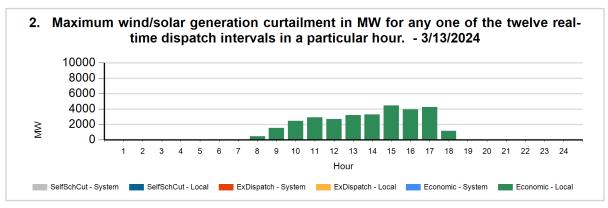
<sup>3</sup>Congestion occurs when available, least-cost energy cannot be delivered to some loads because transmission facilities do not have sufficient capacity to deliver the energy.

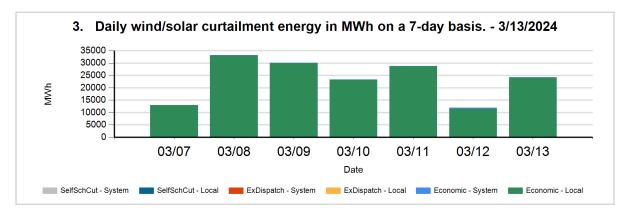
For more information on oversupply conditions, please see: https://www.caiso.com/Documents/FlexibleResourcesHelpRenewables FastFacts.pdf

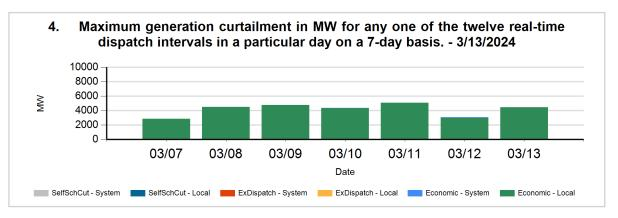


The following charts show the daily and 7-day wind and solar curtailment by category, if any.



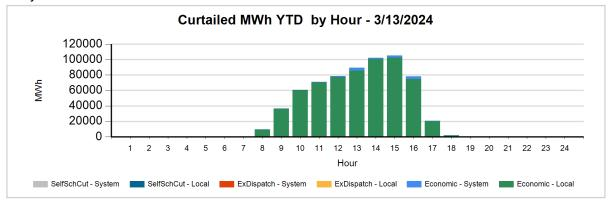




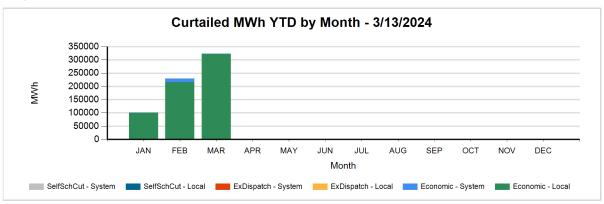




The following charts show hourly year to date wind and solar curtailment by category, if any.



The following charts show monthly year to date wind and solar curtailment by category, if any.



TYPE	YTD CURTAILED MWH - 3/13/2024
LocalEconomic	638,127
LocalSelfSchCut	257
SystemEconomic	14,580
TOTAL	652,965



## Data used to produce hourly chart

DATE	HOU R	CURT TYPE	REASON	FUEL TYPE	CURTAILED MWH	CURTAILED MW
03/13	8	Economic	Local	SOLR	84	439
03/13	9	Economic	Local	SOLR	1065	1560
03/13	10	Economic	Local	SOLR	1562	2239
03/13	10	Economic	Local	WIND	73	208
03/13	10	Economic	System	SOLR	2	
03/13	10	Economic	System	WIND	0	
03/13	11	Economic	Local	SOLR	2318	2760
03/13	11	Economic	Local	WIND	114	137
03/13	12	Economic	Local	SOLR	2400	2528
03/13	12	Economic	Local	WIND	138	148
03/13	12	Economic	System	SOLR	0	2
03/13	12	Economic	System	WIND	4	32
03/13	13	Economic	Local	SOLR	2766	3099
03/13	13	Economic	Local	WIND	127	120
03/13	14	Economic	Local	SOLR	2907	3113
03/13	14	Economic	Local	WIND	146	179
03/13	14	Economic	System	WIND	1	
03/13	15	Economic	Local	SOLR	3638	3985
03/13	15	Economic	Local	WIND	307	460
03/13	15	Economic	System	WIND	1	
03/13	16	Economic	Local	SOLR	3125	3646
03/13	16	Economic	Local	WIND	231	297
03/13	16	Economic	System	WIND	3	
03/13	17	Economic	Local	SOLR	2639	3749
03/13	17	Economic	Local	WIND	302	507
03/13	18	Economic	Local	SOLR	224	1055
03/13	18	Economic	Local	WIND	15	51
03/13	18	Economic	System	SOLR	7	42
03/13	18	Economic	System	WIND	3	
03/13	19	Economic	Local	SOLR	4	
03/13	19	Economic	System	SOLR	2	25



The information contained in this report is preliminary and subject to change without notice. No inference, decision or conclusion should be made based on the information in this report or any series of these reports. All values are hourly average unless otherwise stated. Questions about this report should be directed to Short-Term Forecasting at ShortTermForecasting@caiso.com.