

Wind and Solar Curtailment September 15, 2017

This report is produced daily to provide a detailed accounting of the wind and solar renewable generation that was curtailed and the reasons why¹. This report should be read in the context of the Renewables Watch report for a more complete understanding of both renewable curtailment and generation².

Wind and solar curtailments are grouped into the following categories:

- 1. Economic Local: Market dispatch of generators with economic bids to mitigate local congestion³.
- Economic System: Market dispatch of generators with economic bids to mitigate systemwide oversupply⁴.
- 3. SelfSchCut Local: Market dispatch of self-schedules to mitigate local congestion.
- SelfSchCut System: Market dispatch of self-schedules to mitigate system-wide oversupply.
- 5. ExDispatch Local: Exceptional dispatch to mitigate local congestion.
- 6. ExDispatch System: Exceptional dispatch to mitigate system-wide oversupply.

Note: Amounts smaller than 1 MW are filtered out for simplicity. Such small curtailments are occasionally observed when forecasts are lower than Pmin when market will de-commit the unit and send the 0 MW dispatch.

¹Only wind and solar resources can be reported in this manner because these resources have a forecast. Curtailment is defined as the difference between actual production and the forecast when actual production is less than the forecast.

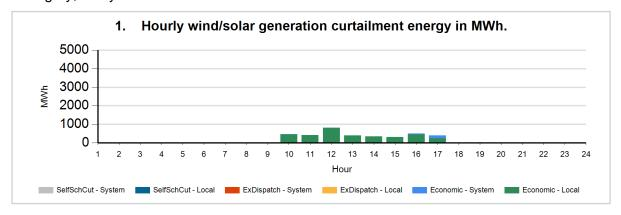
²The Renewables Watch report provides daily actual renewable production within the ISO grid. It is available at: http://www.caiso.com/green/renewableswatch.html.

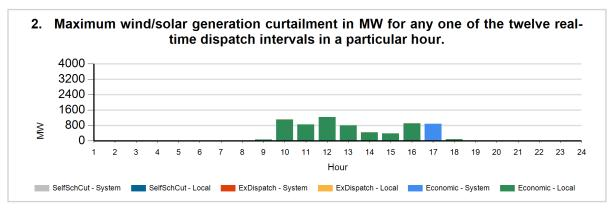
³Congestion occurs when available, least-cost energy cannot be delivered to some loads because transmission facilities do not have sufficient capacity to deliver the energy.

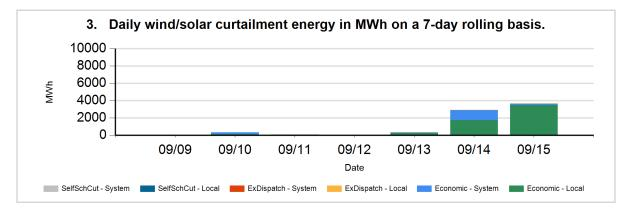
⁴For more information on oversupply conditions, please see: https://www.caiso.com/Documents/FlexibleResourcesHelpRenewables FastFacts.pdf

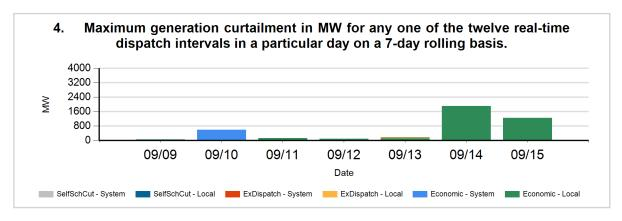


The following charts show the daily and 7-day rolling wind and solar curtailment by category, if any.



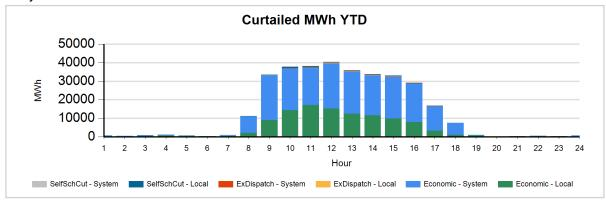




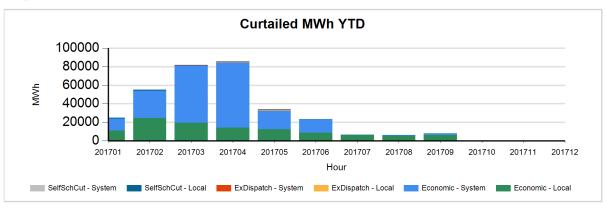




The following charts show hourly year to date wind and solar curtailment by category, if any.



The following charts show monthly year to date wind and solar curtailment by category, if any.



TYPE	YTD CURTAILED MWH
LocalEconomic	107,850
LocalExDispatch	1,481
LocalSelfSchCut	3,708
SystemEconomic	211,721
SystemExDispatch	544
SystemSelfSchCut	828
TOTAL	326,132



Data used to produce hourly chart

DATE	HOU R	CURT TYPE	REASON	FUEL TYPE	CURTAILED MWH	CURTAILED MW
09/15	8	Economic	Local	SOLR	2	10
09/15	9	Economic	Local	SOLR	9	66
09/15	9	ExDispatch	System	SOLR	0	
09/15	10	Economic	Local	SOLR	465	1121
09/15	10	Economic	Local	WIND	2	2
09/15	10	Economic	System	SOLR	1	
09/15	10	ExDispatch	Local	SOLR	0	0
09/15	11	Economic	Local	SOLR	415	854
09/15	11	Economic	Local	WIND	2	2
09/15	11	ExDispatch	Local	SOLR	0	
09/15	12	Economic	Local	SOLR	808	1231
09/15	12	Economic	Local	WIND	3	7
09/15	12	ExDispatch	Local	SOLR	0	
09/15	13	Economic	Local	SOLR	400	793
09/15	13	Economic	Local	WIND	2	2
09/15	13	ExDispatch	Local	SOLR	0	
09/15	14	Economic	Local	SOLR	343	450
09/15	14	Economic	Local	WIND	2	2
09/15	14	ExDispatch	Local	SOLR	0	0
09/15	15	Economic	Local	SOLR	300	386
09/15	15	Economic	Local	WIND	2	2
09/15	15	ExDispatch	Local	SOLR	0	
09/15	16	Economic	Local	SOLR	453	890
09/15	16	Economic	Local	WIND	4	8
09/15	16	Economic	System	SOLR	47	14
09/15	16	Economic	System	WIND	0	
09/15	16	ExDispatch	Local	SOLR	0	0
09/15	17	Economic	Local	SOLR	243	
09/15	17	Economic	Local	WIND	3	
09/15	17	Economic	System	SOLR	148	881
09/15	17	Economic	System	WIND	2	10



09/15	18	Economic	Local	SOLR	11	79
09/15	18	Economic	Local	WIND	0	2
09/15	18	Economic	System	SOLR	1	

The information contained in this report is preliminary and subject to change without notice. No inference, decision or conclusion should be made based on the information in this report or any series of these reports. All values are hourly average unless otherwise stated. Questions about this report should be directed to Hong Zhou at hzhou@caiso.com.