

Wind and Solar Curtailment September 28, 2021

This report is produced daily to provide a detailed accounting of the wind and solar renewable generation that was curtailed and the reasons why¹. This report should be read in the context of the Renewables Watch report for a more complete understanding of both renewable curtailment and generation².

Wind and solar curtailments are grouped into the following categories:

- 1. Economic Local: Market dispatch of generators with economic bids to mitigate local congestion³.
- Economic System: Market dispatch of generators with economic bids to mitigate systemwide oversupply.
- 3. SelfSchCut Local: Market dispatch of self-schedules to mitigate local congestion.
- 4. SelfSchCut System: Market dispatch of self-schedules to mitigate system-wide oversupply.
- 5. ExDispatch Local: Exceptional dispatch to mitigate local congestion.
- 6. ExDispatch System: Exceptional dispatch to mitigate system-wide oversupply.

Note: Amounts smaller than 1 MW are filtered out for simplicity. Such small curtailments are occasionally observed when forecasts are lower than Pmin when market will de-commit the unit and send the 0 MW dispatch.

¹Only wind and solar resources can be reported in this manner because these resources have a forecast. Curtailment is defined as the difference between actual production and the forecast when actual production is less than the forecast.

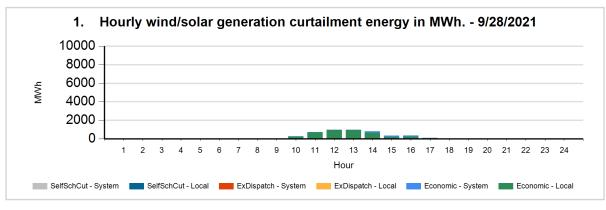
²The Renewables Watch report provides daily actual renewable production within the ISO grid. It is available at: <u>http://www.caiso.com/green/renewableswatch.html</u>.

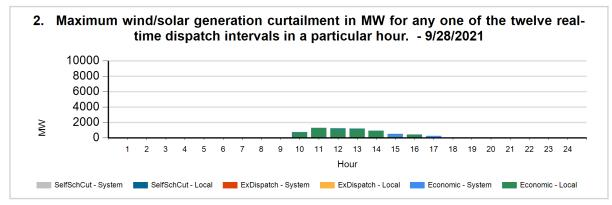
³Congestion occurs when available, least-cost energy cannot be delivered to some loads because transmission facilities do not have sufficient capacity to deliver the energy.

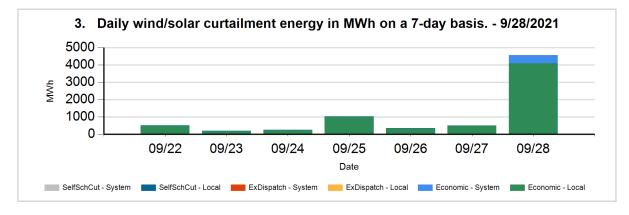
For more information on oversupply conditions, please see: <u>https://www.caiso.com/Documents/FlexibleResourcesHelpRenewables_FastFacts.pdf</u>

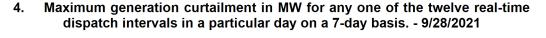


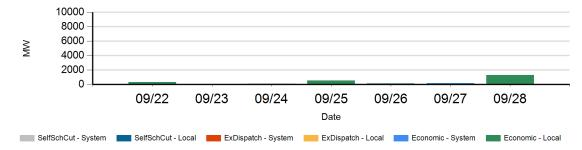
The following charts show the daily and 7-day wind and solar curtailment by category, if any.





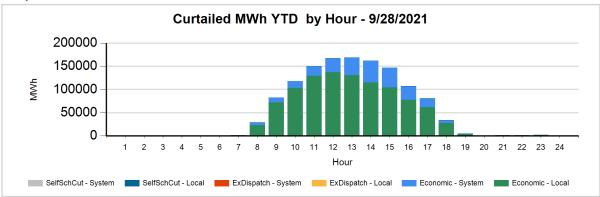




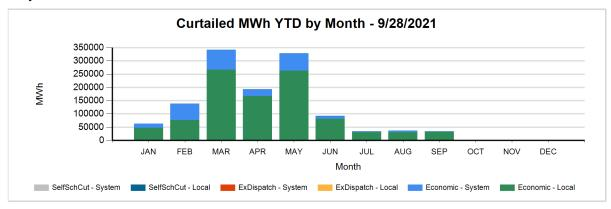




The following charts show hourly year to date wind and solar curtailment by category, if any.



The following charts show monthly year to date wind and solar curtailment by category, if any.



TYPE	YTD CURTAILED MWH - 9/28/2021
LocalEconomic	991,540
LocalSelfSchCut	5,840
SystemEconomic	262,378
TOTAL	1,259,758



Data used to produce hourly chart

DATE	HOU R	CURT TYPE	REASON	FUEL TYPE	CURTAILED MWH	CURTAILED MW
09/28	8	Economic	System	SOLR	3	13
09/28	9	Economic	Local	SOLR	5	19
09/28	9	Economic	System	SOLR	2	
09/28	10	Economic	Local	SOLR	280	721
09/28	10	Economic	Local	WIND	1	9
09/28	10	Economic	System	SOLR	2	3
09/28	11	Economic	Local	SOLR	705	1261
09/28	11	Economic	Local	WIND	20	39
09/28	11	Economic	System	SOLR	5	
09/28	11	Economic	System	WIND	2	
09/28	11	SelfSchCut	Local	SOLR	0	
09/28	12	Economic	Local	SOLR	919	1136
09/28	12	Economic	Local	WIND	16	11
09/28	12	Economic	System	SOLR	35	93
09/28	12	Economic	System	WIND	3	
09/28	12	SelfSchCut	Local	SOLR	1	
09/28	13	Economic	Local	SOLR	968	1177
09/28	13	Economic	System	SOLR	5	12
09/28	13	SelfSchCut	Local	SOLR	1	
09/28	14	Economic	Local	SOLR	649	919
09/28	14	Economic	Local	WIND	2	13
09/28	14	Economic	System	SOLR	129	
09/28	14	Economic	System	WIND	3	
09/28	14	SelfSchCut	Local	SOLR	2	1
09/28	15	Economic	Local	SOLR	211	101
09/28	15	Economic	System	SOLR	134	375
09/28	15	Economic	System	WIND	1	9
09/28	15	SelfSchCut	Local	SOLR	0	2
09/28	16	Economic	Local	SOLR	241	397
09/28	16	Economic	System	SOLR	82	
09/28	16	SelfSchCut	Local	SOLR	5	10



09/28	17	Economic	Local	SOLR	55	54
09/28	17	Economic	System	SOLR	59	191
09/28	18	Economic	Local	SOLR	12	37

The information contained in this report is preliminary and subject to change without notice. No inference, decision or conclusion should be made based on the information in this report or any series of these reports. All values are hourly average unless otherwise stated. Questions about this report should be directed to Short-Term Forecasting at ShortTermForecasting@caiso.com.