

2023 ISO LCR Study Criteria, Methodology, and Assumptions

Catalin Micsa

Senior Advisor Regional Transmission Engineer

Stakeholder Web Conference October 27, 2021

CAISO Public

Housekeeping reminders

- Stakeholder calls and meetings related to Transmission Planning are not recorded.
 - Given the expectation that documentation from these calls will be referred to in subsequent regulatory proceedings, we address written questions through written comments, and enable more informal dialogue at the call itself.
 - Minutes are not generated from these calls, however, written responses are provided to all submitted comments.
- Meeting is structured to stimulate dialogue and engage different perspectives.
- Please keep comments professional and respectful.
- Please try and be brief and refrain from repeating what has already been said so that we can manage the time efficiently.



Instructions for raising your hand to ask a question

- If you are connected to audio through your computer or used the "call me" option, select the raise hand icon b above the chat window located on bottom right corner of the screen. Note: #2 only works if you dialed into the meeting.
- If you need technical assistance during the meeting, please send a chat to the event producer.
- Please remember to state your name and affiliation before making your comment.
- You may also send your question via chat to the meeting host – Isabella Nicosia.



Agenda

- Introductions
- General Resource Adequacy (RA) concepts
- General interpretation of existing standards
- Applicable ratings
- Deliverability of generation and imports
- Definition of load pockets
- Transparency of operating solutions
- Contingencies
- Load forecast
- Summary of all LCR assumptions
- Next Steps
- Improvement to the process, other stakeholder input
- Action Items



General LCR Transparency

- Base Case Disclosure
 - -ISO will publish the base cases on the ISO protected web site
 - (https://mpp.caiso.com/tp/Pages/default.aspx)
 - -Remember to execute WECC/ISO non-disclosure agreements
 - (http://www.caiso.com/planning/Pages/TransmissionPlanning/Defa ult.aspx)
- Publication of Study Manual (Plan)
 - Provides clarity and allows for study verification
- Description of Proposed Operating Solutions
 - Subject to established ISO Confidentiality Rules
 - Will not indicate specific operational impact on particular generating facilities during identified contingencies
- ISO to respond in writing to questions raised (also in writing) during stakeholder process



GENERAL RA CONCEPTS AND INTERPRETATION OF APPLICABLE STANDARDS



General Resource Adequacy Concepts

Resource Adequacy (RA)

- Ensure that capacity exists and is under contract in order for all load to be served by responsible Load Serving Entities (LSEs)
- Generally, LSEs will demonstrate that they have secured adequate qualified capacity to serve their peak load including planning reserve (every month in the month ahead timeframe).
- Generally, LSEs will demonstrate, in the year ahead timeframe that they have secured minimum 90% of the next summer's peak load needs including planning reserve.
- All resources participating in the ISO markets under an RA contract will have an RA must-offer-obligation to the ISO.



General Resource Adequacy Concepts

- ISO Tariff
 - ISO can determine minimum local resource requirements on LSEs in order to maintain reliability standards
 - If LSE procurement falls short of ISO's identified needs then ISO may engage in backstop procurement role to assure reliability standards are met in local areas
- Minimize ISO Backstop Procurement
 - General agreement exists that ISO reliability back-stop procurement role should be minimized
 - The ISO methodology meets reliability requirements and minimizes its backstop procurement
 - LCR methodology is based on the existing applicable reliability standards used by the ISO to measure its own compliance

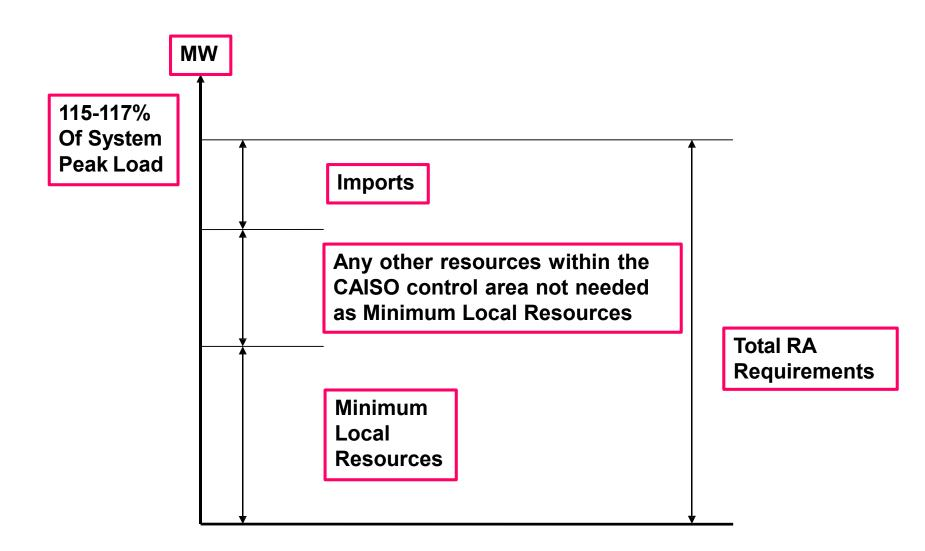


General Resource Adequacy Concepts

- Year ahead Resource Adequacy & Reliability Planning
 - If a resource is not under an RA type contract or otherwise retained by the ISO for reliability services, it will be considered off-line and will not be available to meet reliability needs of the ISO because:
 - These resources will have no must-offer-obligation to the ISO; therefore, they are not obligated to have bids in the ISO markets. ISO could be forced to go out-of-market and these resources may be unavailable or unwilling to respond to the ISO reliability calls.
 - As a result, all units under RA contract + those retained by the ISO for reliability reasons can be used to meet applicable reliability standards.



Total Resource Adequacy Procurement





1

Minimum Local Capacity Requirements

P0			• P7	
Loading within A/R (normal) as well as making sure the system can support the loss of the most stringent next single element or credible double and be within post-contingency A/R (emergency).			Loading Within A/R (emergency)	
P0	P1, P2, P3, P4, P5		Second	
Loading Within A/R (normal)	Loading Within A/R (emergency)	After P1 Manual System Adjustment per NERC P6 in order to support the Loss of the next element.	trip occurs	
			P6	
	First N-1 occurs		Loading Within A/R (emergency)	
(emergency)				

Load Shedding Not Allowed After:

P0, P1, P2.1, P2.2EHV, P2.3EHV, P3, P4.1-5EHV, P5.1-5EHV, P6(High Density), P7(High Density)

Planned and Controlled Load Shedding Allowed After:

P2.2HV, P2.3HV, P2.4, P4.1-5HV, P4.6, P5.1-5HV, P6(Non-High Density), P7(Non-High Density)



CAISO Public

Terms

- P0 (N-0) normal system conditions; use normal ratings
- P1, P2 (N-1) single contingency conditions: use emergency ratings
- P3 (G-1)(N-1) conditions; use emergency ratings
- P4, P5 (N-1)(breaker or relay failure) conditions: use emergency ratings
- P6 (N-1-1) conditions; non-generator P1 manual readjustment and then another non-generator P1; use emergency ratings
- P7 (N-2) common mode (same structure); use emergency ratings
- EHV BES Voltage level > 300 kV
- HV BES Voltage level <= 300 kV
- A/R Applicable Rating
- Manual Adjustment any adjustment done by operators (other than load drop) in order to assure that the system is in a safe operating zone and can support the loss of the next most stringent single contingency
- Planned load drop means that the most limiting equipment has a higher short-term emergency rating (i.e., 30 min) AND the operators have a operating procedure that clearly describes the actions needed to be taken in order to shed load
- Controlled load drop means the use of a Special Protection Scheme



WHAT IS AN APPLICABLE RATING?



CAISO Public

LCR Criteria

- The LCR study is a planning function that currently forecasts local operational needs one year in advance
- The LCR study relies on:
 - ISO/NERC/WECC Planning Standards
 - WECC OC Path Rating
 - System Operating Limits (SOL)
- Applicable Ratings Incorporate:
 - ISO/NERC/WECC Planning Standards Thermal Rating
 - WECC OC Path Rating
 - System Operating Limits (SOL)



Summary

- LCR Criteria includes ISO/NERC/WECC Planning Standards, WECC OC Path Rating and RC System Operating Limits (SOL)
- ISO and PTO transmission expansion plans will need to recognize WECC OC Path Rating and RC System Operating Limits (SOL) in order to propose transmission projects which would reduce LCR



ENFORCING DELIVERABILITY



CAISO Public

Deliverability Recap

Basics

- A resource must be deemed "deliverable" under on-peakload conditions (FCDS, PCDS, or IDS) to count for RA
- Being deemed "deliverable" conveys no priority rights when a resource utilizes the ISO controlled grid

Study Methodology

- Peak load condition
- "Generation Pocket" concept generation in an area may exceed the transmission capacity available to deliver resource outside the area

Resources

- Imports (into the control area) deliverable amount determined based on average of highest historical usage during summer peak conditions
- Generation deliverable amount determined based on studies with deliverable imports enforced



LCR Recap

Basics

- It is a subset of the System RA requirements and represents the capacity that needs to be procured in specific local areas
- Represents the minimum resource capacity needed and available in a local area to safely operate the grid

Study Methodology

- Peak load condition
- "Load Pocket" concept load within a local area may exceed the maximum transmission capacity available to deliver resources into that area

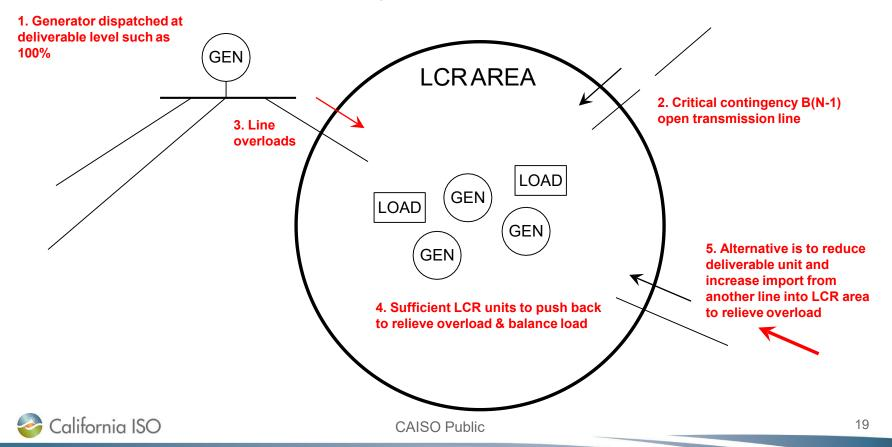
Resources

Any resources that are considered deliverable within the defined local area



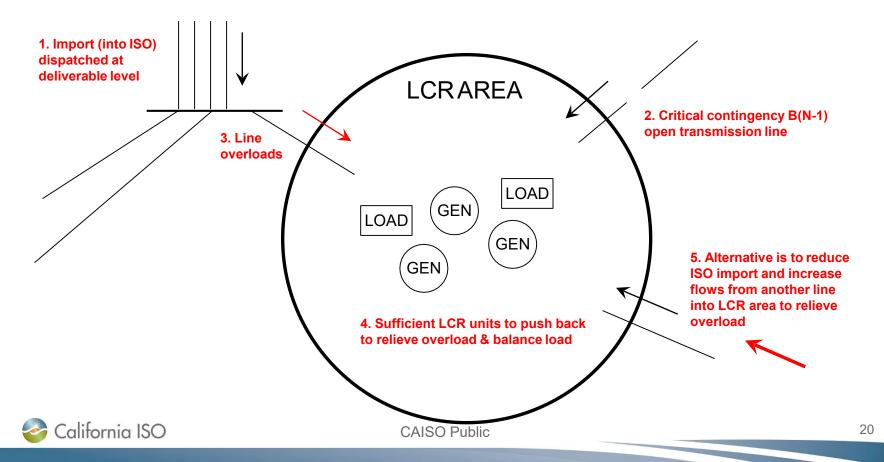
Deliverable Generation Enforced

Deliverability of generator outside the LCR area is enforced under normal P0 (N-0), single P1 (N-1), and common mode P7 (N-2) contingencies. For P3 & P6 (N-1-1), immediately after the first contingency <u>any unit</u> (subject to maximum MW number) can be decremented as part of the manual adjustment.



Deliverable Import (into the control area) Enforced

Deliverability of generator outside the LCR area is enforced under normal P0 (N-0), single P1 (N-1), and common mode P7 (N-2) contingencies. For P3 & P6 (N-1-1), immediately after the first contingency <u>any import</u> (subject to maximum MW number) can be decremented as part of the manual adjustment per existing operating procedure agreed upon by both neighboring control areas.



If Deliverability is not enforced in the LCR Analysis

- Minimum LCR requirements will be reduced or remain the same
- Potentially there will be an insufficient amount of LCR to ensure deliverability of import and/or internal generation
- Could result in less procurement if the "deliverable resources" (imports/generation) are not procured for RA or otherwise extensively used in real-time
- ISO would NEED to rely on other tools like:
 - Using it's year ahead back stop procurement authority for requirements beyond those published in the LCR requirements
 - Day ahead and real time use market units without an RAcontract with potential of engaging the backstop procurement authority
 - Load shedding if local area uncontracted units retire and are needed



Actual Examples . . .

- Local areas most impacted are Sierra and Fresno
- For Sierra, the impact is driven by COI imports as well as PG&Eowned Northern Hydro River System and the State Water Projects
- For the most part, there will be rather large decreases in import allocations and generation deliverability for rather small decreases in local area LCR requirements
- Showings will likely rely on the above mentioned resources. As such, the ISO would need to account for their full RA capacity
- In Summary:
- Deliverability of allocated RA Imports and existing generation should be maintained under normal P0 (N-0), single contingency P1 (N-1), and common mode P7 (N-2) contingency conditions



Major path flows that influence LCR

General rule

- If a major path (that does not flow directly into a local area) influences the LCR evaluation then, it should be chosen such that the resulting local generation can support the maximum path flow we have seen in the last 3 years for the hour of study
- This will assure that the local area problem will not exacerbate into a zonal or system problem because of insufficient local generation

• Path 15

 Path 15 flow will be set at 2500 MW South to North flow when studying Fresno LCR



DEFINITION OF LOAD POCKETS



CAISO Public

Technical versus Commercial Issues

- Technical definition of load pocket:
 - Based on a transmission constraint(s), which will change as the system changes => different physical needs and different boundaries
 - Results in more frequent changes in LCR requirements and resources needed to mitigate them
 - Hard to achieve in local areas where more then one contingency drives the total requirement
- Commercial definition of load pocket:
 - Based on a fixed transmission boundary
 - Desire to enter into LT contracts where resources and load responsible for meeting LCR requirements are more stable and will continue to count towards local RA obligation for the term of the contract (even though physical needs may not be met)



Transmission Reinforcements

- Changes in the transmission network will change:
 - The boundary of Load Pockets
 - The effectiveness of generators and/or loads to relieve the potential transmission constraint(s)
- Relief of existing transmission constraint may shift the transmission constraint outside the Load Pocket
 - Thus enlarging the Load Pocket resulting in larger number of generators to meet LCR (more generators may increase competition leading to lower prices)
- Leads to lower number of generators required for LCR



If Load Pocket Boundaries are <u>NOT</u> Fixed

- In general, the probability of long term Local RA contracts becoming a "stranded cost" is greater
- Hard to implement in local areas where more then one contingency drives the total LCR requirement
- When the transmission system changes, so would the transmission constraint(s) and local area resources available for LCR procurement



If Load Pocket Boundaries are Fixed

- Resources outside the old pocket boundary that may effectively relieve the new constraint(s) would not be counted towards the local requirement
- Generation that LSEs do procure in an old pocket boundary may no longer meet the local area need
- Long-term, misalignment could increase the chance of ISO back-stop procurement potentially resulting in increased cost



TRANSPARENCY IN OPERATIONAL SOLUTIONS



CAISO Public

Consensus:

- Any new "manual" operational adjustments used by ISO in its studies should be fully transparent such that stakeholders can perform studies of the limiting contingency.
- Any operational solution must be validated and implemented in real time by ISO.
- Manual operational solutions should be implemented by market engineering group as best as possible in order to assure that the solution could be run by SCOPF (Security Constrained Optimal Power Flow).



CONTINGENCIES



CAISO Public

Contingencies to be used

- Any contingency can determine the minimum LCR requirement
- Limiting equipment determine if a condition should be catalogued as local, zonal or system
 - Example: An outage of SWPL will have a local effect if the overload is on the South of Songs 230 kV path; a zonal effect for a SCIT violation or overload on path 26; and a system effect if reserves dip below minimum allowed, or if COI is overloaded
- Limiting the number of contingencies (e.g., boundary elements) would contradict with real time operations where the ISO needs to maintain system reliability for all possible contingencies



LOAD FORECAST, OTHER CONSIDERATIONS AND SUMMARY OF LCR ASSUMPTIONS



Load Forecast to be used

- Use the latest available CEC load forecast
- CEC to provide the ISO and PTO the starting data before December 1, 2021 for initial base case development (else the California Energy Demand 2020-2030 Baseline Forecast - Mid Demand Case – corrected posted on April 20, 2021 will be used)
- 2021 IEPR Adopted forecast will be used to update base cases for LCR study (January 15, 2022)
- LCR study is fully integrated into the annual transmission planning process. As such it uses the 1-in-10 year summer peak forecast for local areas.
 - See CAISO Planning Standards at: <u>http://www.caiso.com/Documents/ISOPlanningStandards-September62018.pdf</u>



Other Considerations

- Peak shift (moving of actual peak hour later in the day mostly due to distributed PV installations)
 - CEC managed peak demand will be used
 - For areas where CEC does not provide direct forecasting the PTO/ISO will provide the managed peak demand
- Effective resources shall be dispatch up to the latest available NQC and, where applicable, not to exceed historical (projected for new resources) output values at the time of the managed peak load in the local area
 - CEC provided solar output shapes for managed peak hour (ISO to provide solar output shape if not available from CEC)
 - Consistent with TPP assumptions for other resources (Wind, QF)



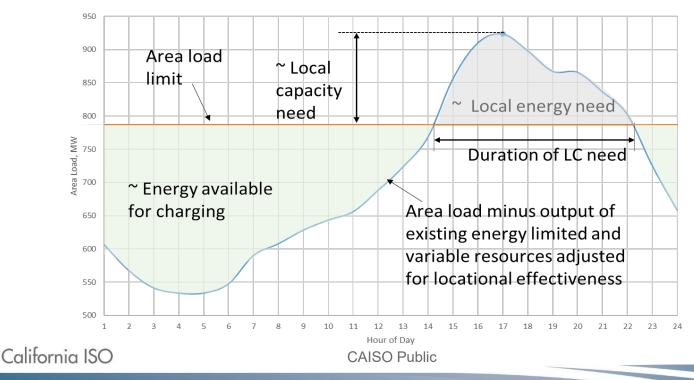
Charging for Storage used as local RA resources

- Local storage resources must be able to charge from the grid during all extended outage conditions (except extreme events) by using
 - Remaining transmission capacity into the constrained area
 - Other contracted for resources inside the constrained area



Methodology for assessing local energy need and charging feasibility

- Due to the energy limitation and need for charging, the following the methodology has been developed for assessing energy requirement and charging feasibility.
- The methodology is based on comparing the forecast hourly area effective net load for peak day against the area load carrying capability limit (area load limit).



Energy Storage Assessment Approach – Load vs load serving capability

- The assessment includes an hour-by-hour comparison of the net load versus the total (transmission + generation) load serving capability.
- Peak day 24-hour load profile is used, either directly from the CEC hourly load forecast or future year load profile developed by escalating from the historical load profile for the study area.
- Total local load serving capability includes the transmission load serving capability and local generation load serving capability.
 - The transmission load serving capability is calculated under the worst contingency condition without any local generation.
 - The local generation load serving capability is calculated under the worst contingency condition with the amount of generation needed according to the local capacity requirement considering effectiveness of the aggregate of local generation to the worst constraint.



Key assumptions used in energy storage assessment

Assumption	Rationale
Storage added displaces existing generation (all types) MW for MW in aggregation.	To maintain local RA capacity. Any incremental storage is assumed to be a local RA resource.
Maximum storage addition cannot exceed LCR amount.	To maintain local RA capacity. Any incremental storage is assumed to be a local RA resource.
Includes storage charging/discharging efficiency of 85%.	Based on general battery efficiency.
Storage is charged in all hours where the storage is not discharged. Maximum charging is capped at the amount of storage size (Pmin).	Under worst contingency condition, for battery to have sufficient discharge energy, it is assumed that battery is charged in all hours it is not discharged.
An hourly energy margin of 5% or 10 MW, the larger of the two, is applied to both charging and discharging need.	To add margin when battery is discharging so it does not have to follow load curve exactly. For charging same margin is added to discount available system capability each hour.



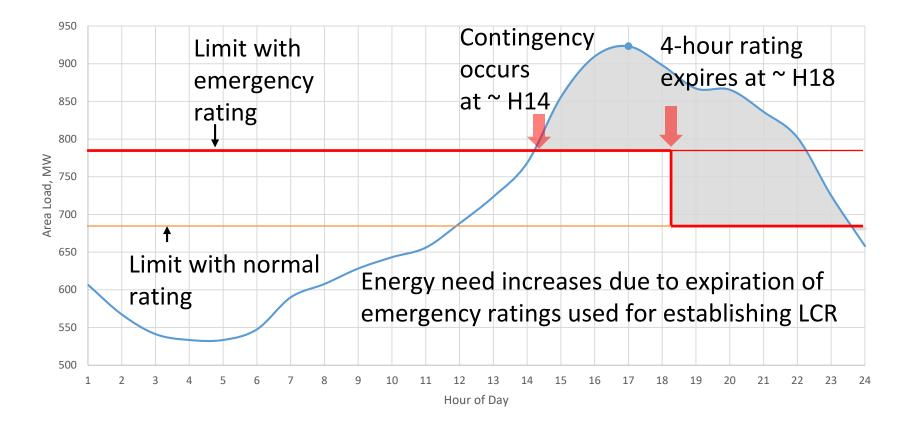
Additional consideration in presenting storage capability as part of Local Capacity Requirement (LCR) study

- Majority of LSEs are procuring 4 hour batteries (due to current CPUC rules for system RA counting)
- The CAISO has introduced "Maximum MW quantity of 4-hour battery as 1 for 1 replacement" of resources needed in that local area or sub-area
 - Beyond this limit batteries may not reduce the need for other local resource on a 1 for 1 bases.



Effect of difference between normal and emergency ratings

Relevant for thermal rating limited areas



参 California ISO

CAISO Public

Summary of LCR Assumptions

- Transmission and generation modeled if on-line before June 1, 2023
- Maximize import capability into local areas
- Maintain established path flow limits
- Units under long-term contract turned on first
- Maintain deliverability of generation and imports
- Fixed load pocket boundary
- Maintain the system into a safe operating range
- Performance criteria includes normal, single as well as double contingency conditions in order to establish the LCR requirements in a local area
- Any relevant contingency can be used if it results in a local constraint
- System adjustment applied (up to a specified limit) between two single contingencies
- Use the latest CEC 1-in-10 peak load in defined load pockets
- Use of managed peak demand and effective resource output at the time of managed peak (not to exceed NQC)



NEXT STEPS



CAISO Public

Current Calendar

Methodology, criteria, and assumptions for 2023 LCR study finalized by early-December

- CPUC and the ISO have determined overall timeline
- Submit comments by November 10, 2021
- Posting of comments with ISO response by the November 24, 2021
- Base case development will start in November-December 2021
- Receive base cases from PTOs January 4, 2022
- Publish base cases January 14, 2022 comments by the 28th
- Draft study completed by February 25, 2022
- ISO Stakeholder meeting March 9, 2022 comments by the 23rd
- ISO receives new operating procedures March 23, 2022
- Validate op. proc. publish draft final report April 1,2022
- ISO Stakeholder call April 12, 2022 comments by the 29th
- Final report April 29, 2022



Comments

- Submit comments on the stakeholder call discussion and the 2023 LCR Study Criteria, Methodology, and Assumptions by November 10.
- Submit comments through the ISO commenting tool, using the template provided on the process webpage: <u>https://stakeholdercenter.caiso.com/RecurringStakehold</u> <u>erProcesses/Local-capacity-requirements-process-2023</u>



OPEN DISCUSSION REGARDING IMPROVEMENTS TO THE PROCESS, OTHER STAKEHOLDER INPUT



Action Items

Thank you for your participation.



CAISO Public

Storage Forum – Energy Markets for the Future Oct. 28, 2021, 12:00 – 3:00 p.m. Pacific Time

- Forum featuring a comprehensive discussion by a select panel of energy storage experts.
- Discussion topics include interconnection of storage resources, integration of storage in other regional markets, and enhancements needed to foster participation (i.e., technologies, storage-specific products or price signals).
- Registration is requested by end of day October 27
 - Register online
- Visit the <u>public forum webpage</u> for more information
- Questions? Contact Jimmy Bishara at jbishara@caiso.com.

