

October 7, 2022

The Honorable Kimberly D. Bose Secretary Federal Energy Regulatory Commission 888 First Street, NE Washington, DC 20426

Re: California Independent System Operator Corporation

Docket: ER15-2565-__

Independent Assessment by the Department of Market Monitoring

August 2022 Western Energy Imbalance Market Transition Period Report for Avista

Utilities

Dear Secretary Bose:

The Department of Market Monitoring (DMM) hereby submits its independent assessment on the transition period of Avista Utilities (AVA) during its first six months of participation in the Western Energy Imbalance Market (WEIM) for August 2022, as AVA joined the WEIM on March 2, 2022.

Please contact the undersigned directly with any questions or concerns regarding the foregoing.

Respectfully submitted,

By: /s/ Eric Hildebrandt

Eric Hildebrandt
Director of Market Monitoring
California Independent System Operator
Corporation
250 Outcropping Way
Folsom, CA 95630

Tel: (916) 608-7123
Fax: (916) 608-7222
ehildebrandt@caiso.com



California ISO

Report on Western Energy Imbalance Market issues and performance: Avista Utilities for August 2022

October 7, 2022

Prepared by: Department of Market Monitoring

Executive summary

Pursuant to the Commission's October 29, 2015 order on the California ISO's Western Energy Imbalance Market (WEIM), the California ISO (CAISO) filed a report on September 26, 2022 covering the period from August 1 through August 31, 2022 (August report) for Avista Utilities (AVA) in the Western Energy Imbalance Market. AVA joined the Western Energy Imbalance Market on March 2, 2022, and the transition period will apply to the AVA balancing authority area (BAA) until August 31, 2022.²

This report provides a review by the Department of Market Monitoring (DMM) of Western Energy Imbalance Market performance for the AVA balancing authority area during the period covered in the CAISO's August report. This is the sixth and final report for the transition period of the AVA balancing authority area. Key findings in this report include the following:

- Prices in the AVA area tracked well with prices in the North WEIM region. Overall, AVA area prices were lower throughout the day than prices at the Pacific Gas and Electric (PG&E) default aggregation point within the CAISO.
- The AVA balancing authority area failed the upward sufficiency and capacity tests during 4 intervals and 1 interval, respectively. The AVA balancing authority did not fail the downward sufficiency or capacity tests in August.
- There were 2 valid under-supply infeasibilities in the 15-minute market and 9 in the 5-minute market. There were no valid-over supply infeasibilities for AVA in August.
- Transition period pricing decreased AVA area prices in the 15-minute and 5-minute markets by \$0.43/MWh and \$0.80/MWh, respectively.

Section 1 of this report provides a description of prices and power balance constraint relaxations and Section 2 discusses the flexible ramping sufficiency and bid range capacity tests.

Report on Western Energy Imbalance Market Issues and Performance

The CAISO's August 2022 Report was filed at FERC on September 26, 22022 and posted on the CAISO website on September 27, 2022: http://www.caiso.com/Documents/Sep26-2022-Aug2022-WEIMTransitionPeriodReport-AvistaUtilities-ER15-2565.pdf

² This follows from the application of CAISO Tariff section 27(b)(1), which refers to a number of months rather than a number of days.

1 Western Energy Imbalance Market prices

Figure 1.1 and Figure 1.2 show hourly average 15-minute and 5-minute prices during August for AVA compared with prices in the CAISO at the Pacific Gas and Electric (PG&E) default load aggregation point and the average North WEIM regional prices.³ Figure 1.3 shows the average hourly 5-minute locational marginal price (LMP) by component for the Avista area.

Average prices in the Avista Utilities area tracked well with prices in the North WEIM region. Compared to prices at the PG&E default aggregation point within the CAISO, AVA prices were lower during all hours. For the month, AVA prices averaged \$67.71/MWh in the 15-minute market and \$62.77/MWh in the 5-minute market. The prices in the area were driven down by congestion on internal CAISO constraints throughout the day.

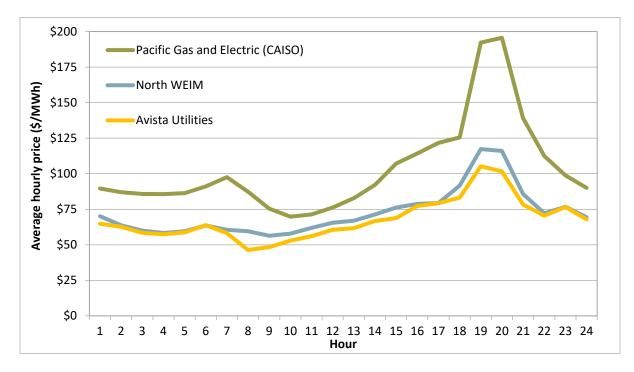


Figure 1.1 Average hourly 15-minute price (August 2022)

Ī

³ The North WEIM region includes PacifiCorp West, Portland General Electric, Puget Sound Energy, Seattle City Light, and Powerex. Avista Utilities, Tacoma Power, and Bonneville Power Administration are located in the North WEIM region but are not included in the regional average for this analysis.

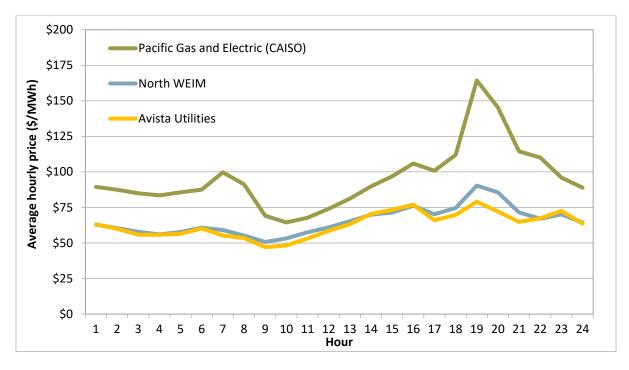
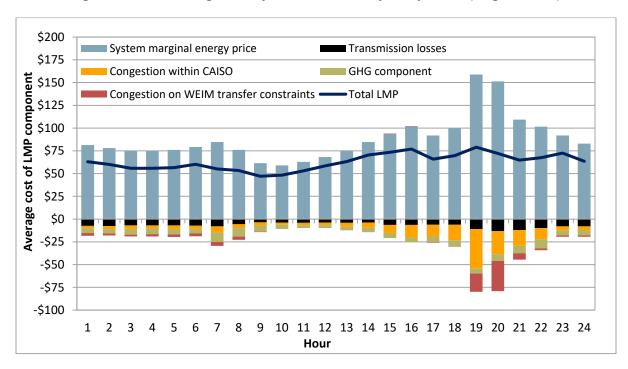


Figure 1.2 Average hourly 5-minute price (August 2022)





All power balance constraint relaxations that occurred in August were subject to the six-month transition period pricing that expires on September 1, 2022.² The transition period pricing mechanism sets prices at the highest cost supply bid dispatched to meet demand rather than at the \$1,000/MWh penalty parameter while relaxing the constraint for shortages, or the -\$155/MWh penalty parameter while relaxing the constraint for excess energy.^{4 5} Power balance constraint relaxations can be grouped in the following categories:

- Valid under-supply infeasibility (power balance constraint shortage). These occurred when the power balance constraint was relaxed because load exceeded available generation. The CAISO validated that their software was working appropriately during these instances.
- Valid over-supply infeasibility (power balance constraint excess). These occurred when the
 power balance constraint was relaxed because generation exceeded load. The CAISO
 validated that their software was working appropriately during these instances.
- Load conformance limiter would have resolved infeasibility. The load conformance limiter automatically reduces the size of an operator load adjustment and sets prices at the last economic signal when the conditions for the limiter are met.⁶ During the transition period, the limiter does not change price outcomes because transition period pricing is applied during these intervals instead. However, in these cases, the load conformance limiter would have resolved the infeasibility had transition period pricing not been in effect.
- Correctable infeasibility. These occurred when the CAISO software relaxed the power balance constraint concurrent with a software error or data error that resulted in a price correction or would have triggered a price correction if transition period pricing were not active.⁷

Figure 1.4 and Figure 1.5 show the monthly frequency of under-supply and over-supply infeasibilities, respectively, in the 15-minute and 5-minute markets. In August, there were 2 valid under-supply infeasibilities in the 15-minute market and 9 in the 5-minute market. There were no valid-over supply infeasibilities during the month.

⁴ When transition period pricing provisions are triggered by relaxation of the power balance constraint, any shadow price associated with the flexible ramping product is set to \$0/MWh to allow the market software to use the last economic bid dispatched.

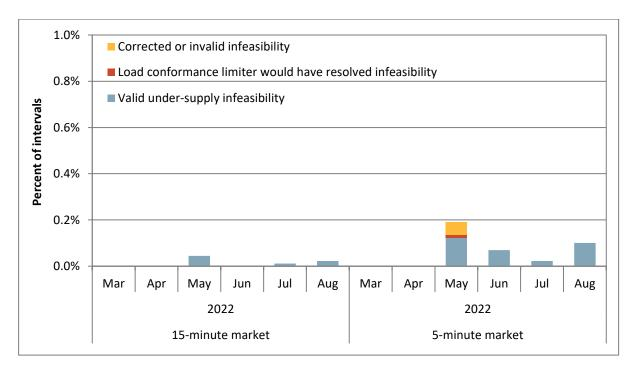
⁵ The penalty parameter while relaxing the constraint for shortages may rise from \$1,000/MWh to \$2,000/MWh, depending on system conditions, per phase 2 implementation of FERC Order 831.

⁶ The CAISO implemented an enhancement to the load conformance limiter, effective February 27, 2019. With the enhancement, the load conformance limiter triggers by a measure based on the change in load adjustment from one interval to the next, rather than the total level of load adjustment.

Section 35 of the CAISO tariff provides the CAISO authority to correct prices if it detects an invalid market solution or issues due to a data input failure, occurrence of hardware or software failure, or a result that is inconsistent with the CAISO tariff. During erroneous intervals, the CAISO determined that prices resulting under transition period pricing were equivalent to prices that would result from a price correction, so no further price adjustment was appropriate. http://www.caiso.com/Documents/Section35 MarketValidationAndPriceCorrection May1 2014.pdf

Additionally, there was no interval in August when the load conformance limiter would have triggered for the AVA balancing authority area, had transition period pricing not been in effect.

Figure 1.4 Frequency of under-supply power balance infeasibilities by month Avista Utilities



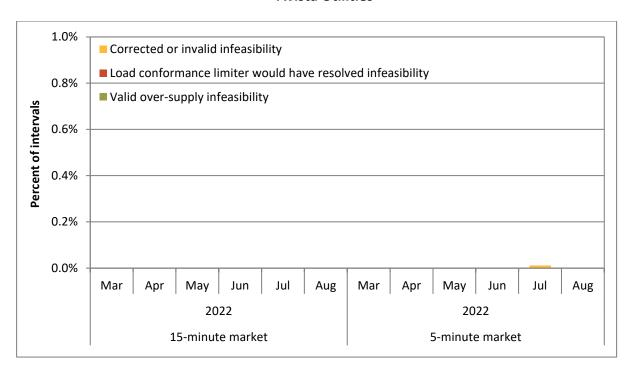


Figure 1.5 Frequency of over-supply power balance infeasibilities by month Avista Utilities

Figure 1.6 and Figure 1.7 show the average monthly prices in the 15-minute and 5-minute markets *with* and *without* the special transition period pricing provisions applied to mitigate prices in the AVA area during the month.⁸ On average for August, transition period pricing decreased AVA area prices in the 15-minute and 5-minute markets by \$0.43/MWh and \$0.80/MWh, respectively.

⁸ A detailed description of the methodology used to calculate these counterfactual prices that would result without transition period pricing was provided on p. 7 of the January 2017 report for Arizona Public Service from DMM:
http://www.caiso.com/Documents/May1 2017 Department MarketMonitoring EIMTransitionPeriodReport ArizonaPublicS
ervice Jan2017 ER15-2565.pdf

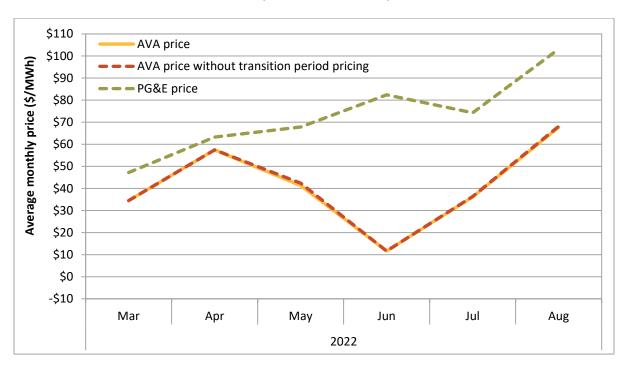
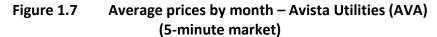
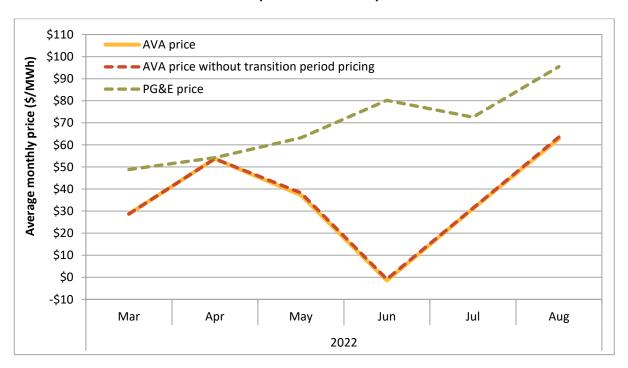


Figure 1.6 Average prices by month – Avista Utilities (AVA) (15-minute market)





2 Flexible ramping sufficiency and bid range capacity tests

As part of the Western Energy Imbalance Market, each area, including the California ISO, is subject to a resource sufficiency evaluation. The evaluation is performed prior to each hour to ensure that generation in each area is sufficient without relying on transfers from other balancing areas. The evaluation includes two tests:

- The bid range capacity test (capacity test) requires that each area provide incremental bid-in capacity to meet the imbalance between load, intertie, and generation base schedules.
- The flexible ramping sufficiency test (sufficiency test) requires that each balancing area has
 enough ramping flexibility over an hour to meet the forecasted change in demand as well as
 uncertainty.

If an area fails either the bid range capacity test or flexible ramping sufficiency test, WEIM transfers into that area cannot be increased. Failures of the capacity and sufficiency test are important because these outcomes limit transfer capability. Constraining transfer capability may affect the efficiency of the WEIM by limiting transfers into and out of a balancing area that could potentially provide benefits to other balancing areas. Reduced transfer capability also affects the ability for an area to balance load, since there is less availability to import-from or export-to neighboring areas. This can result in local prices being set at power balance constraint penalty parameters.

Figure 2.1 shows the monthly frequency of upward and downward flexible ramping sufficiency test failures, while Figure 2.2 shows the number of bid range capacity test failures by month. The AVA balancing authority area failed the upward sufficiency and capacity tests during 4 intervals and 1 interval, respectively. The AVA balancing authority did not fail the downward sufficiency or capacity tests in August.

.

⁹ If an area fails either test in the upward direction, net WEIM imports (negative) during the hour cannot exceed the lower of either the base transfer or optimal transfer from the last 15-minute interval prior to the hour.

Figure 2.1 Frequency of upward and downward sufficiency test failures by month Avista Utilities (AVA)

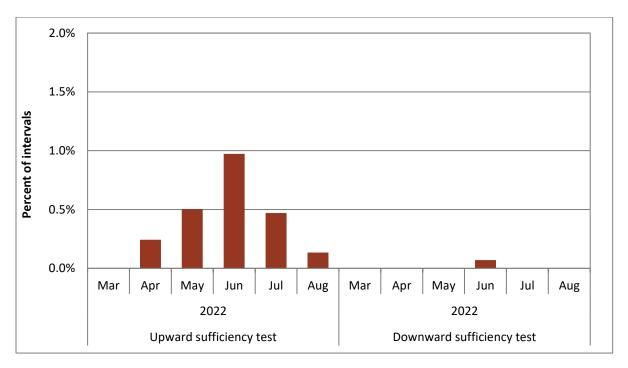
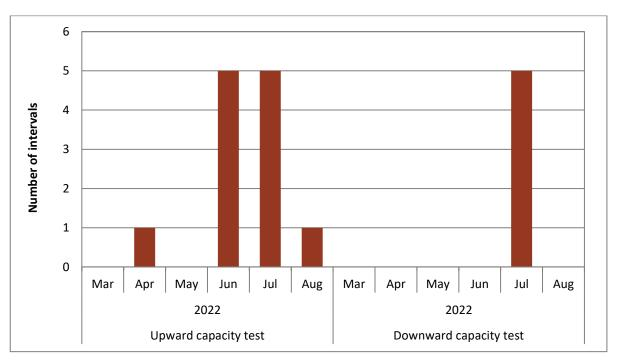


Figure 2.2 Frequency of upward and downward capacity test failures by month Avista Utilities (AVA)



CERTIFICATE OF SERVICE

I certify that I have served the foregoing document upon the parties listed on the official service list in the captioned proceedings, in accordance with the requirements of Rule 2010 of the Commission's Rules of Practice and Procedure (18 C.F.R. § 385.2010).

Dated at Folsom, California, this 7th day of October, 2022.

<u>Is/ Jennifer Shirk</u> Jennifer Shirk