


# FRACMOO 2 Working Group

August 2, 2017



## Agenda


Time	Item	Presenter
10:00-10:10	Introduction	Greg Cook
10:10-11:00	Operational Needs Assessment	Clyde Loutan and ISO Operations
11:00-11:30	Proposed Framework for CAISO Flexible Capacity Procurement	Hannes Pfeifenberger, The Brattle Group
11:30-11:55	Flexibility Metrics and Future Considerations	Karl Meeusen
11:55-12:00	Next Steps	Kim Perez





# Introduction

### Greg Cook – Director, Markets and Infrastructure Policy



Based on stakeholder feedback, the ISO is reframing the flexible capacity initiative.

- Broad opposition to previous ISO flexible capacity proposal, including
  - Concern about conflating three separate drivers
    - Renewable curtailments
    - Risk of retirements
    - Operational needs
  - Expressed need to take additional time to vet durable solution
  - Expressed need to include intertie resources
- CAISO is resetting the effort



### Path forward

- Re-focus CAISO efforts on developing flexible capacity requirements aligned with operational needs
  - Develop an analytical approach to supporting proposed solutions
- Draft Final Proposal planned by end of the year
  - Provide proposal for CPUC consideration
  - Target implementation for 2020 RA compliance year
- Bring resulting policy to ISO Board summer 2018




### Today's focus

- What are the operational challenges facing the ISO?
- Where is the current 3-hour max net load ramp based requirement falling short?
- What changes are needed to the current flexible capacity product?
- What is the right framework for informing and assessing flexible capacity procurement needs?

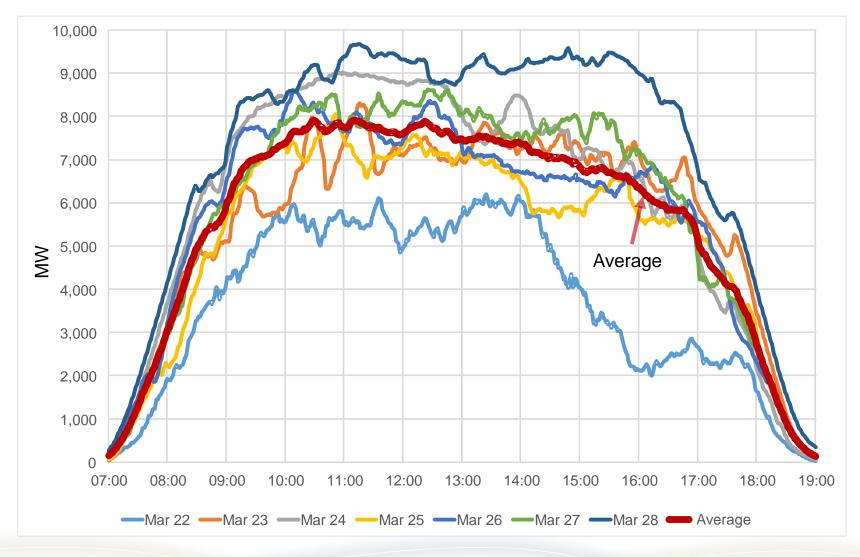




## Operational Needs Assessment Clyde Loutan – Principal, Renewable Energy Integration

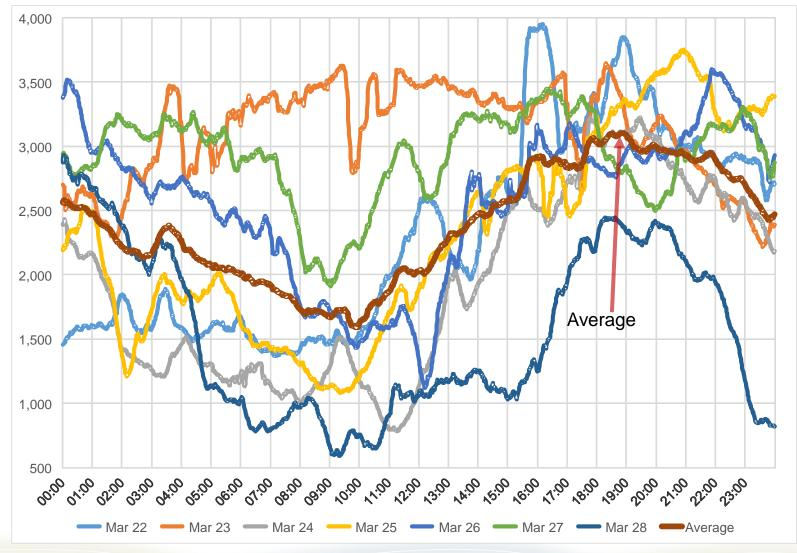


## Solar production varies from one day to the next -One week in March 2017

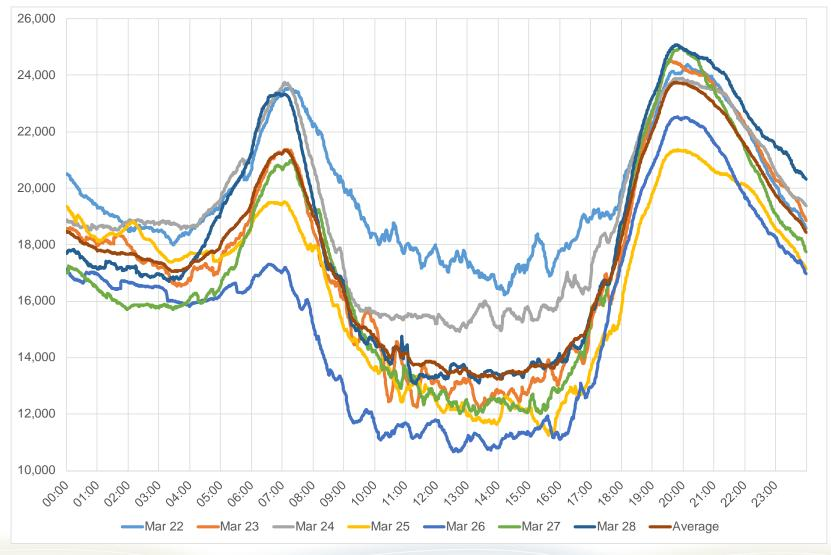




## Wind production varies from one day to the next ----One week in March 2017



## Net Load varies from one day to the next ----One week in March 2017



## The assessment of a Balancing Authority control performance is based on the following components

Balancing Authority Ace Limit (BAAL) - is a real-time measure of area control error and system frequency which cannot exceed predefined limits for more than 30-minutes

BAAL<sub>Limit</sub> ≤ 30 minutes

- Control Performance Standard (CPS1) measures how well a BA's ACE performs in conjunction with the frequency error of the Interconnection CPS1 Pass ≥ 100% over rolling 12 months
- **Disturbance Control Standard (DCS)** is the responsibility of a BA to recover its ACE to zero if its ACE just prior to the disturbance was greater than zero or to its pre-disturbance level if ACE was less than zero within 15 minutes

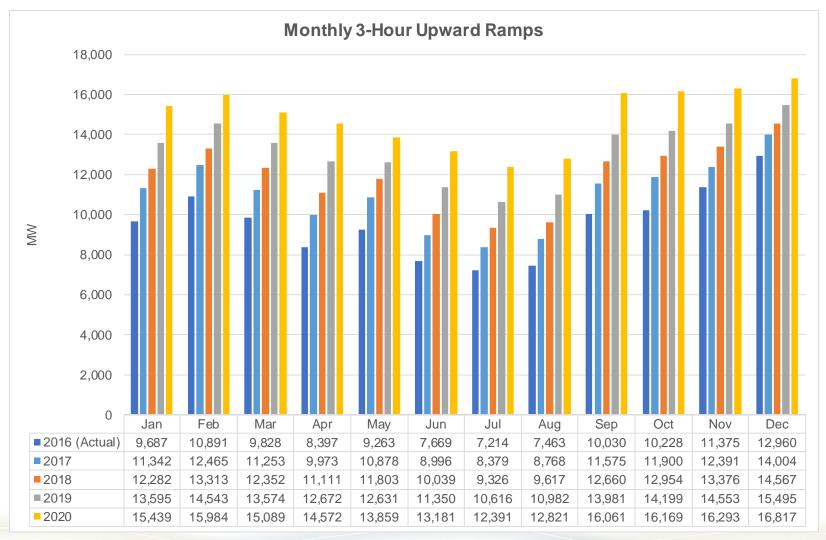
DCS = 100%

#### Frequency Response

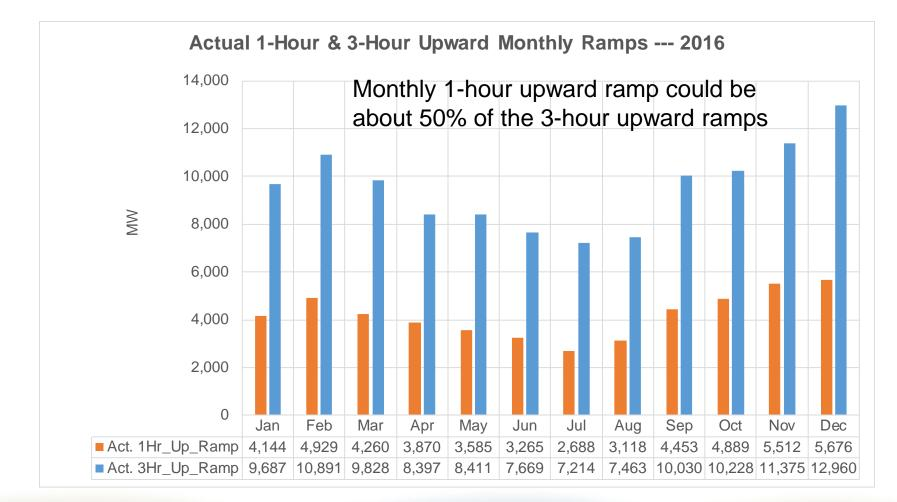
 All BAs to support the interconnection frequency within 52 seconds following a disturbance greater than 500 MW anywhere within the interconnection



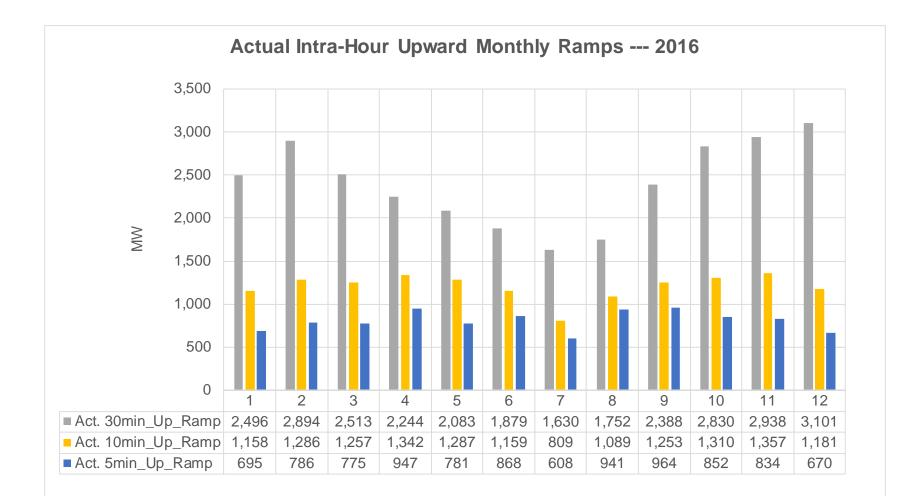
# 3-hour ramps increase over time with build out of renewables and addition of behind-the-meter resources



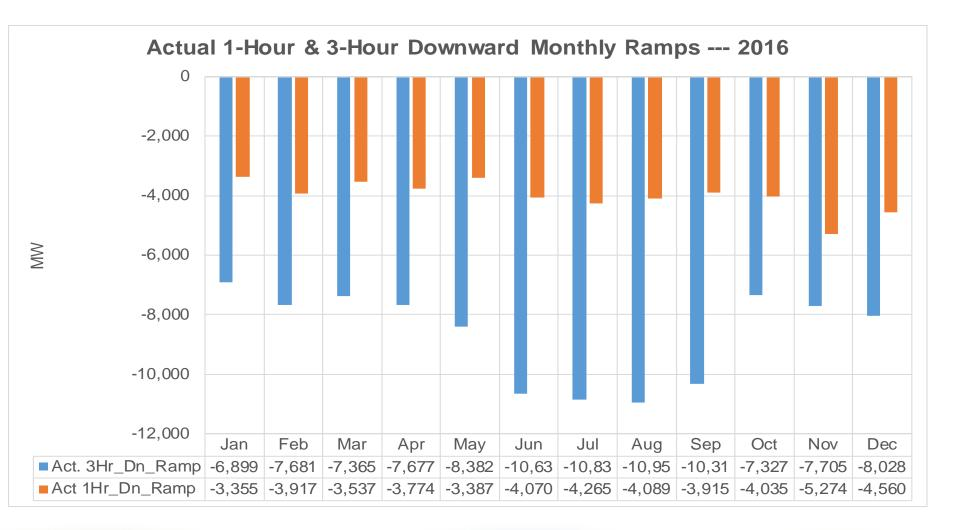
3-hour flex capacity is important but is insufficient to meet all flexible ramping needs going forward, additional speed is needed



## Intra-hour upward ramping needs for 2016

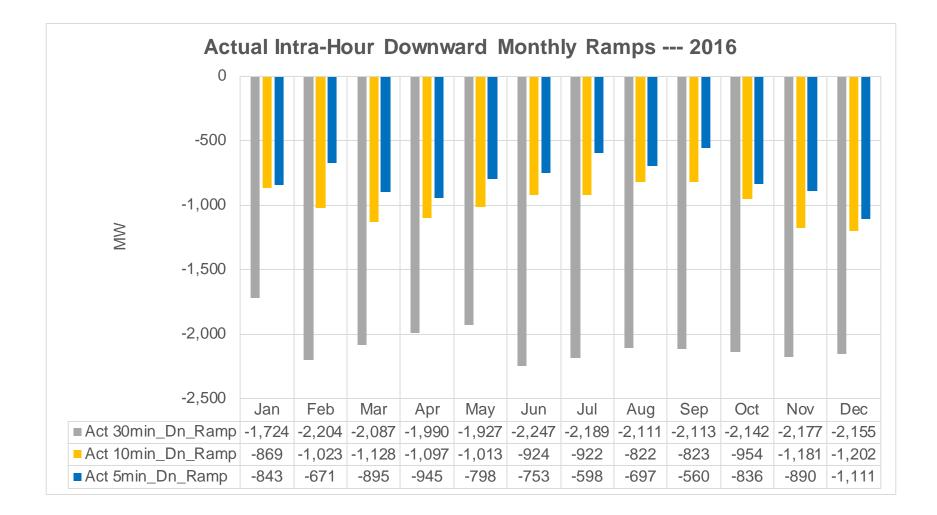


# Actual monthly 1-hour and 3-hour downward ramps for 2016 were greater during the summer months

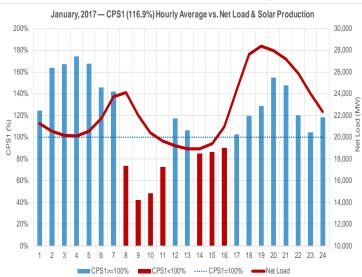


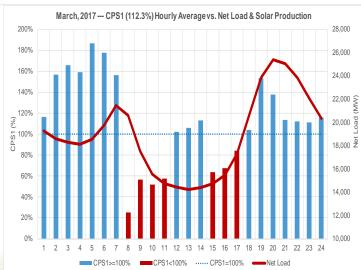


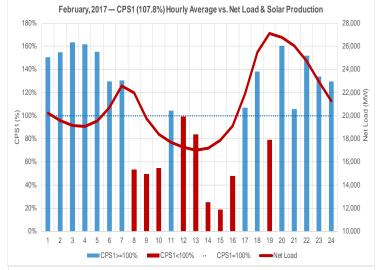
#### Intra-hour downward ramping needs for 2016



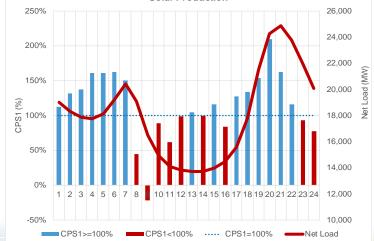
# Controlling CPS1 scores has been a recurring operational challenge – data from Jan to April 2017



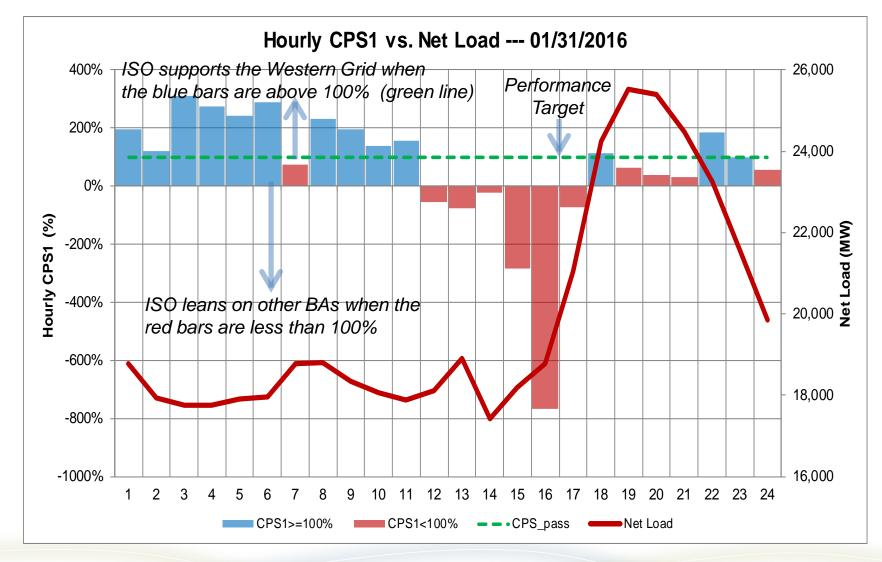






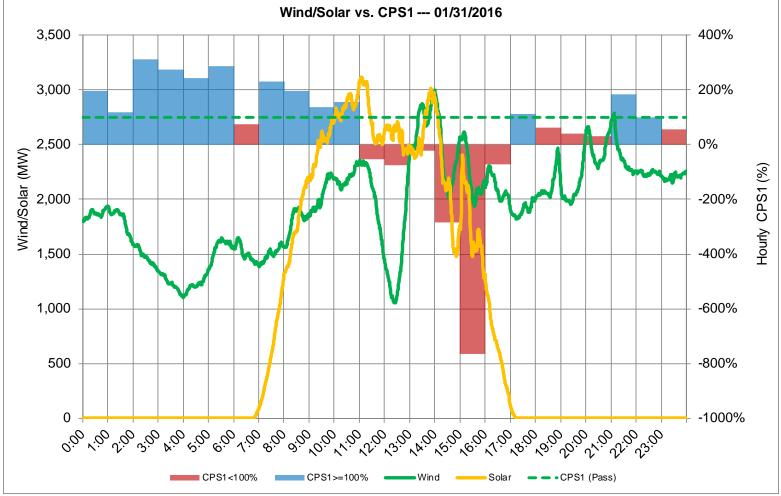


# At certain times, ISO has persistent challenge balancing real-time supply and demand





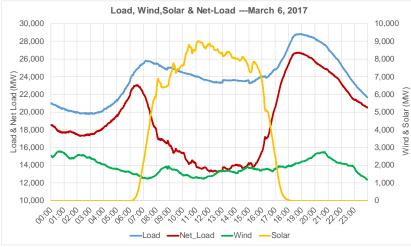
# Intra-hour variability and uncertainty can result in inability to control the interconnection frequency in real-time

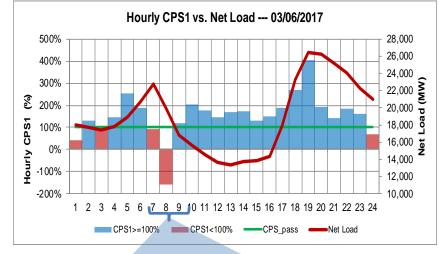


CPS1 is evaluated on a rolling 12-month average. Over the past few years, the rolling average has been declining as a result of some poor daily performances. Thus, the CAISO needs to take measures to improve daily performance on days with higher variability.

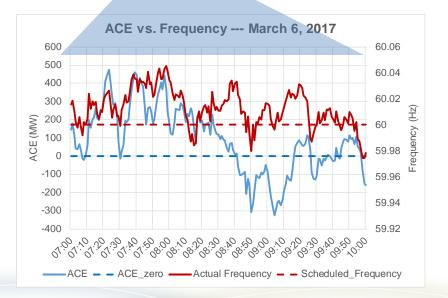


# Interplay between supply and demand impacts ability of the fleet to meet ramps - March 6, 2017 (Weekday)



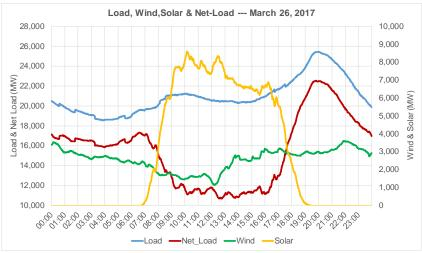


	Load	Solar	Net Load
Sunrise Ramp Rate (MW/Min) 7:00 – 10:00	-6	31	-37
MW Change	-1,023	5,529	-6,724
Sunset Ramp Rate (MW/Min) 16:00 – 19:00	27	-37	61
MW Change	4,801	-6,703	11,049



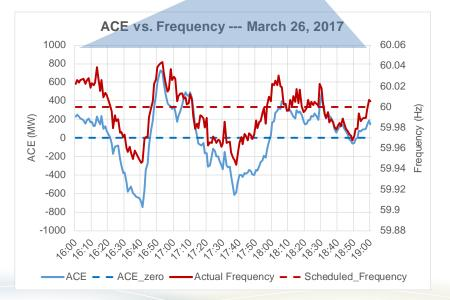
🍣 California ISO

# Interplay between supply and demand impacts ability of the fleet to meet ramps - March 26, 2017 (Weekend)




						Η	ou	rly	C	PS	1 v	s.	Ne	t Lo	oa	d	0	3/2	6/2	201	7					
	300%																								24,000	
	200%	-								-									_						22,000	
	100%																			1				-	20,000	ŝ
(%)	0% ·																								20,000 18,000 16,000	ad (M
CPS1	-200%	$\vdash$																	ļ		_			_		
Hourly	-300%																		_		_			_	14,000	ž
우	-400%																								12,000	
	-000 /0	1	2	3	4	5	6	7	8	9	10	11	12	13	14	15	16	17	18	19	20 21	22	23	24	10,000	
					CI	PS1:	>=1(	00%			CF	PS1∢	<10(	0%	-		CPS	5_pa	SS	-	Ne	t Loa	ad			

	Load	Solar	Net Load
Sunrise Ramp Rate (MW/Min) 7:00 – 10:00	9	44	-30
MW Change	1,612	7,947	-5,489
Sunset Ramp Rate (MW/Min) 16:00 – 19:00	16	-37	54
MW Change	2,908	-6,575	9,663






# Proposed Framework for CAISO Flexible Capacity Procurement Johannes Pfeifenberger - Principal The Brattle Group





# Future Direction of FRACMOO 2 Karl Meeusen, Ph.D. – Senior Advisor, Infrastructure and Regulatory Policy



### Recap of our data analysis

- 1. The origin of several operational challenges
- 2. The three hour ramp is still important but it is not capable of serving our full operational needs
- 3. Implications of not having sufficient flexibility is leading to operational challenges



Flexible capacity needs are a function of both predictable and unpredictable factors

### **Uncertainty and Variability**

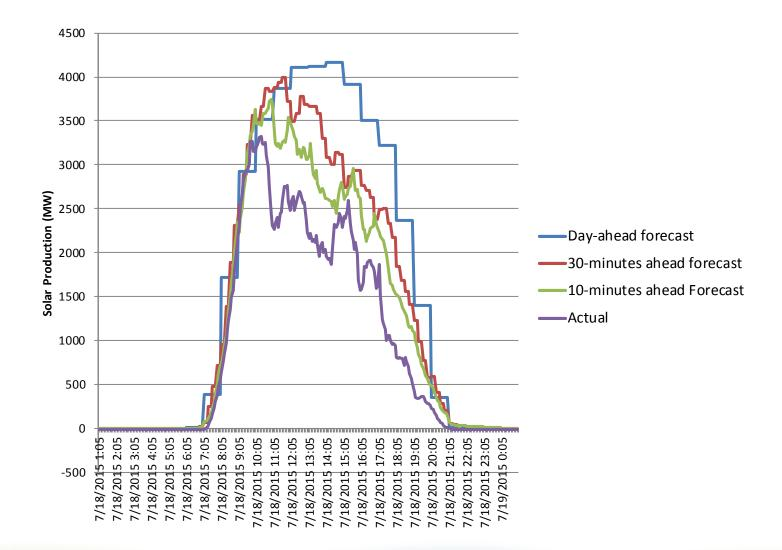
- Day-Ahead to Real-Time markets
- Hourly to Fifteen Minute Market
- FMM to five minute dispatch
- Regulation

### **Ramping Needs**

- Three hour
- One hour
- Intra-hour
- Fifteen minute



### Example of day-ahead versus real-time uncertainty

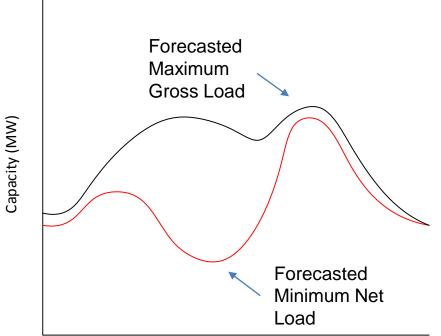


## Suggestions we've heard from stakeholders

- Total bids and self-schedules by hour
  - Categorized by resource type
  - Categorized by RA and non-RA resources
  - Categorized by flexible RA and system RA resources
- Total bids and self-schedules of renewable resources by hour, categorized by resource online date
- In actual operations, is the CAISO exhausting resources capable of addressing intra-hour variability?
- To what extent does the CAISO rely on regulation to address intrahour variability?
- Are resources that provide regulation typically procured and shown as generic or flexible RA?



Need to rethink flexible vs. inflexible capacity while focusing on the core principles of operational needs, economic bidding, and environmental objectives.



- Inflexible resources that elect to not provide economic bids
- Flexible resources that submit economic bids
- Redefine net load as load minus inflexible capacity
- Develop forecasted load and net load curves
- Flexible capacity covers the difference between gross load and inflexible capacity



CAISO is looking to develop shorter duration products to address operational needs created by uncertainty

- In addition to the existing three hour product, Flexible RA products should address one-hour and intra-hour net load ramps
- Products to address uncertainty and variability:
  - Day-ahead to real-time
  - One-hour uncertainty
  - 15-minute
  - 5-minute
- Resource counting rules and must offer-obligations must fit operational needs, e.g. provide the needed ramp capability.
- Provide opportunities for both internal and external resources to support flexible needs of the grid



A new RA assessment methodology is needed to evaluate the interaction of the fleet to meet the needs of the transforming grid

- Ensure there is sufficient capacity & energy 8760 hrs/yr
- Satisfy all operational needs all hours of the year
- Consider the interactions of the RA fleet and its attributes across the year
- Properly account for resource use-limitations in the context of the transforming grid



The ISO is taking a holistic, operationally-focused approach to address its flexibility needs, including what ISO market enhancements are needed

- RA enhancements and market design/process enhancements are needed to help the CAISO manage ramping needs, variability, and uncertainty
  - IFM-RUC integration
  - 15-minute IFM schedules
  - Expanding STUC outlook horizon



ISO is targeting the end of 2017 to complete its policy development, but additional coordination is needed.

- Stakeholder comments on proposed metrics by mid-August
- Stakeholder meeting on findings of proposed metrics in September
- Revised FRACMOO2 proposal targeted for mid-October
- Draft final proposal targeted for December
- Collaborate with LRA's for target implementation for 2020 RA year
- CAISO Board approval summer 2018



### Next steps

- Stakeholder comments due:
  - August 16, 2017
- Stakeholder meeting:
  - September
- Complete stakeholder process by end of 2018

