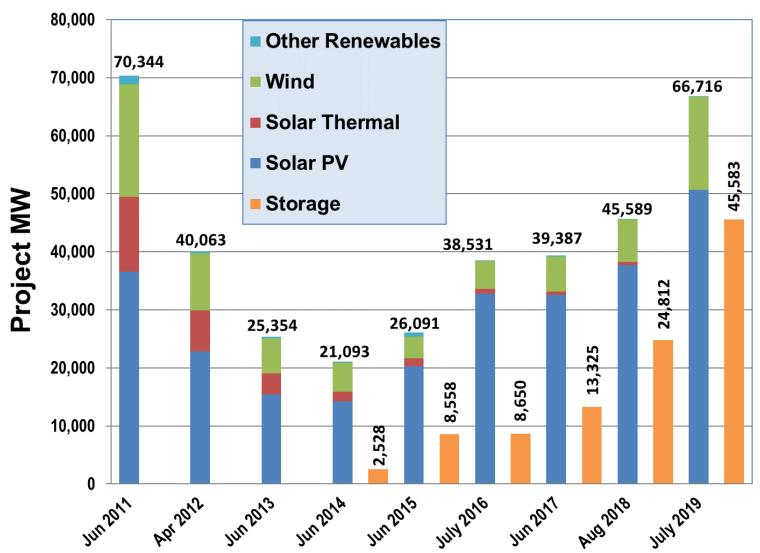


# Briefing on renewable and energy storage projects in the ISO generator interconnection queue

Steve Rutty
Director, Grid Assets

Board of Governors Meeting General Session July 24, 2019

#### Renewable and energy storage capacity in ISO queue



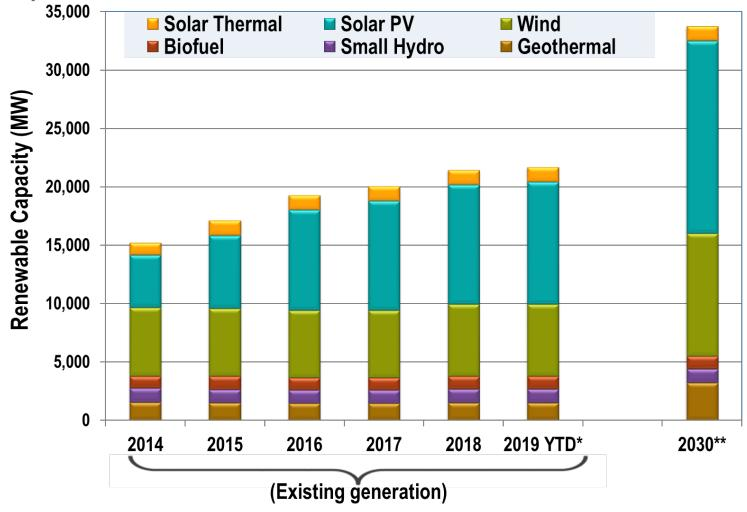


#### Queue statistics

- > 66,716 MW renewable energy projects
  - 41% MW have completed the study process
  - 59% MW are being studied
- > 45,583 MW of energy storage projects
  - 44,539 MW battery
  - 1,000 MW pumped storage
  - 44 MW other
- ➤ New cluster 12
  - 136 projects
  - 32,168 MW, renewable
  - 29,756 MW energy storage
    - 18,343 MW combined with renewable project
    - 11,413 MW stand-alone energy storage



## Current and projected renewable generation capacity in operation within the ISO

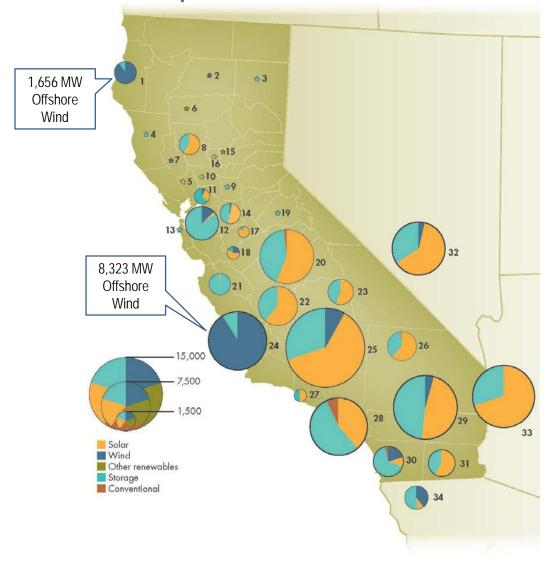




<sup>\*\*</sup> Estimate of renewable capacity build-out to meet the 2030 60% RPS requirement (based on CPUC Base Case Portfolio from the Revised 2019 Unified Resource Adequacy and Integrated Resource Plan)



### Queue Map - Conventional & Renewables



| Interconnection queue by county |                                  |             | Megawatts  |         |              |       |
|---------------------------------|----------------------------------|-------------|------------|---------|--------------|-------|
| County # of                     |                                  | of Projects | Renewables | Storage | Conventional | Total |
| 1                               | Humboldt                         | 6           | 1910       | 201     |              | 2,110 |
| 2                               | Shasta                           | 1           | 200        |         |              | 200   |
| 3                               | Lassen                           | 2           | 21         | 27      |              | 48    |
| 4                               | Mendocino                        | 1           |            | 31      |              | 31    |
| 5                               | Napa                             | 1           | 30         |         |              | 30    |
| 6                               | Tehama                           | 2           | ó          |         |              | 6     |
| 7                               | lake                             | 3           | 145        | 39      |              | 184   |
| 8                               | Colusa                           | 9           | 1,198      | 825     |              | 2,023 |
| 9                               | Sacramento                       | 1           |            | 59      |              | 59    |
| 10                              | Yolo                             | 2           | 12         | 12      |              | 24    |
| 11                              | Solano                           | 5           | 454        | 821     |              | 1,275 |
| 12                              | Alameda-Contra Costa-Santa Clara | 24          | 634        | 3,510   |              | 4,144 |
| 13                              | San Francisco                    | 1           |            | 250     |              | 250   |
| 14                              | San Joaquin                      | 14          | 994        | 862     |              | 1,857 |
| 15                              | Yuba                             | 1           | 6          |         |              | 6     |
| 16                              | Sutter                           | 2           | 100        | 100     |              | 200   |
| 17                              | Stanislaus                       | 7           | 657        | 108     |              | 765   |
| 18                              | Merced                           | 12          | 833        | 200     |              | 1,033 |
| 19                              | Tuolumne                         | 1           |            | 10      |              | 10    |
| 20                              | Fresno-Madera                    | 45          | 4734       | 3,562   | 123          | 8,419 |
| 21                              | San Benito-Monterey              | 6           | 30         | 1,867   |              | 1,898 |
| 22                              | Kings                            | 24          | 3,443      | 2,176   |              | 5,619 |
| 23                              | Tulare-Inyo                      | 13          | 1,285      | 1,014   |              | 2,299 |
| 24                              | San Luis Obispo                  | 1.1         | 8,994      | 856     |              | 9,850 |
| 25                              | Kern                             | 81          | 11,633     | 5,022   |              | 16,65 |
| 26                              | San Bernardino                   | 24          | 2035       | 1,232   | 38           | 3,306 |
| 27                              | Ventura                          | 2           | 500        | 500     |              | 1,000 |
| 28                              | Los Angeles Orange               | 28          | 3,893      | 5,469   | 700          | 10,06 |
|                                 | Riverside                        | 38          | 6,223      | 5,761   |              | 11,98 |
| 30                              | San Diego                        | 35          | 1,233      | 2,709   | 141          | 4,082 |
| 31                              | Imperial                         | 13          | 1,837      | 1,337   |              | 3,175 |
|                                 |                                  | 125         | 50.041     | 20.540  | 1.000        | 02.40 |
|                                 |                                  |             |            |         |              |       |

| TOTAL ALL PROJECTS  | 473 | 66,716 | 45,583 | 1,002 | 113,301 |
|---------------------|-----|--------|--------|-------|---------|
| Out-of-state Totals |     | 13,675 | 7,023  |       | 20,698  |
| 34 Mexico           | 6   | 1,057  | 1,128  |       | 2,185   |
| 33 Arizona          | 24  | 7,383  | 3,157  |       | 10,540  |
| 32 Nevada           | 28  | 5,235  | 2,738  |       | 7,973   |
| In-state Totals     | 415 | 53,041 | 38,560 | 1,002 | 92,604  |

