

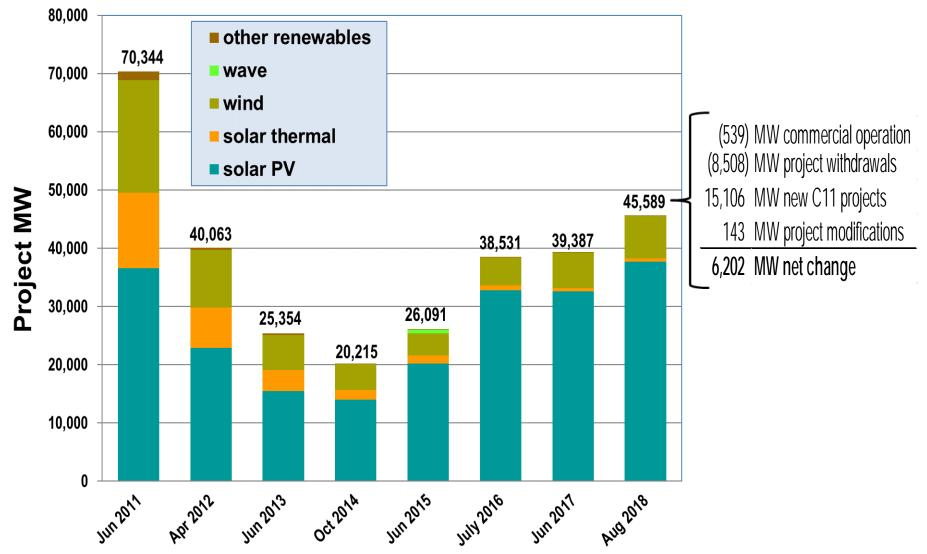
Briefing on renewable generation in the ISO generator interconnection queue

Robert Emmert

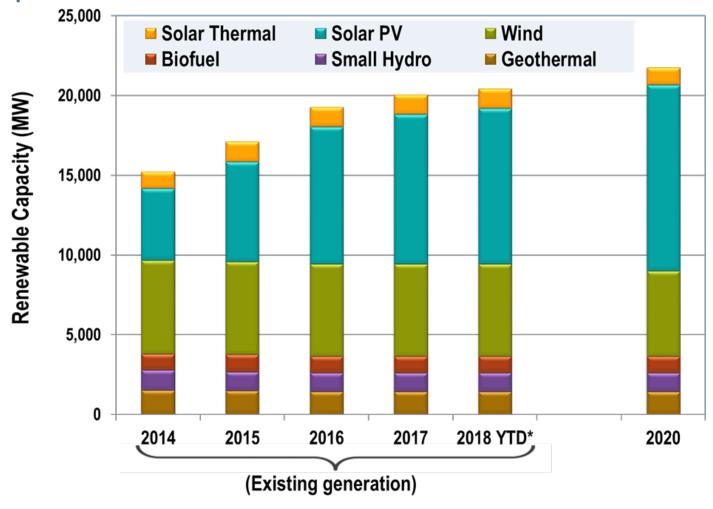
Manager, Interconnection Resources

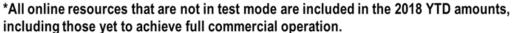
Board of Governors Meeting General Session September 5, 2018

Change in renewable capacity in the ISO queue



Current and projected renewable generation capacity in operation within the ISO





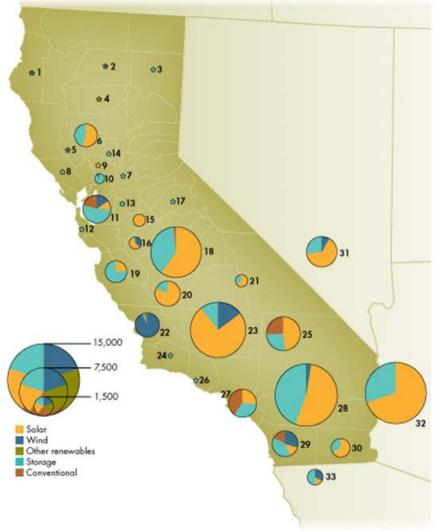


Queue statistics

- 45,589 MW renewable energy projects
 - 21,624 MW have completed the study process
 - 23,965 MW are currently in the study process
- 24,812 MW of energy storage projects
 - 22,268 MW battery
 - 2,400 MW pump storage
 - 144 MW rail and compressed air energy storage
- New cluster 11
 - 56 projects, 15,106 MW, renewable (all configurations)
 - 31 projects, 10,160 MW, combined solar with energy storage



ISO Queue Map - Conventional & Renewables



Interconnection queue by county			Megawatts			
County # o		# of Projects	Renewables	Storage	Conventional	Total
1	Humboldt	3	268	28		296
2	Shasta	1	200			200
3	Lasson	2	21	27		48
4	Tehama	2	6			6
5	take	3	145	39		184
6	Colusa	7.	1,261	1,035		2,296
7	Sacramento	1		59		59
8	Sonoma	1		100		100
9	Yolo	1	12			12
10	Solano	4	92	668		760
11	Alameda-Contra Costa-Santa Cla	ra 27	891	1,818	723	3,432
12	San Mateo	1		40		40
13	San Joaquin	6	51	376		427
14	Sutter	3		171		171
15	Stanislaus	5	898			898
16	Merced	10	814	69		883
17	Tuolumne	1		10		10
18	Fresno-Madera	46	4,827	3,118	123	8,068
19	San Benito/Monterey	6	520	1,709		2,229
20	Kings	14	2,123	465		2,588
21	TulareInyo	5	551	310		861
22	San Luis Obispo	4	2,582	106	100	2,788
23	Kern	65	8,210	974		9,184
24	Santa Barbara	1		32		32
25	San Bernardino	22	2,156	1,202	38	3,396
26	Ventura	1		100		100
27	Los Angeles Orange	10	820	1,032	1,270	3,122
28	Riverside	31	6,115	4,875		10,990
29	San Diego	21	1,137	1,036	457	2,630
30	Imperial	7	1,025	525		1,550
In-s	state Totals	311	34,725	19,924	2,711	57,360
31	Nevada	12	2,714	1,014		3,728
32	Arizona	22	7,549	3,246		10,795
33	Mexico	3.	601	628		1,229
O _V	thof state Totals	37	10,864	4,888		15,752
TO	TAL ALL PROJECTS	347	45,289	24,184	3,711	73,112

