



December 13, 2023

The Honorable Kimberly D. Bose Secretary Federal Energy Regulatory Commission 888 First Street, NE Washington, DC 20426

Re: California Independent System Operator Corporation Docket: ER15-2565-____ Independent Assessment by the Department of Market Monitoring September 2023 Western Energy Imbalance Market Transition Period Report for Avangrid Renewables

Dear Secretary Bose:

The Department of Market Monitoring (DMM) hereby submits its independent assessment on the transition period of Avangrid Renewables (AVRN) during its first six months of participation in the Western Energy Imbalance Market (WEIM) for September 2023, as AVRN joined the WEIM on April 5, 2023.

Please contact the undersigned directly with any questions or concerns regarding the foregoing.

Respectfully submitted,

By: <u>/s/ Eric Hildebrandt</u>

Eric Hildebrandt Director of Market Monitoring California Independent System Operator Corporation 250 Outcropping Way Folsom, CA 95630 Tel: (916) 608-7123 Fax: (916) 608-7222 ehildebrandt@caiso.com



California Independent System Operator Corporation

California ISO

Report on Western Energy Imbalance Market issues and performance: Avangrid Renewables for September 2023

December 13, 2023

Prepared by: Department of Market Monitoring

Executive summary

Pursuant to the Commission's October 29, 2015 Order on the CAISO's Western Energy Imbalance Market (WEIM), the California ISO (CAISO) filed a report on October 25, 2023 covering the period from September 1 through September 30, 2023 (September report) for Avangrid Renewables (AVRN) in the Western Energy Imbalance Market.¹ AVRN joined the WEIM on April 5, 2023, and the transition period will apply to the AVRN balancing authority area (BAA) until September 30, 2023.²

This report provides a review by the Department of Market Monitoring (DMM) of Western Energy Imbalance Market performance for the AVRN balancing authority area during the period covered in the CAISO's September report. This is the sixth and final report for the transition period of the AVRN balancing authority area. Key findings in this report include the following:

- Prices in the AVRN area tracked below prices in the Pacific Northwest WEIM region during all hours.
- The AVRN balancing authority area failed the upward and downward sufficiency tests during 26 intervals and 3 intervals in September, respectively. AVRN failed the upward capacity test during 24 intervals and did not fail the downward capacity test.
- AVRN had one valid under-supply infeasibility in the 5-minute market during September.
- Transition period pricing decreased AVRN area prices by \$0.11/MWh in the 5-minute minute market and did not impact 15-minute market prices.

Section 1 of this report provides a description of prices and power balance constraint relaxations, and Section 2 discusses the flexible ramping sufficiency and bid range capacity tests.

¹ The CAISO September 2023 Report was filed at FERC and posted on the CAISO website on October 25, 2023: https://www.caiso.com/Documents/Oct25-2023-Sep2023WEIMTransitionPeriodReport-AvangridRenewables-ER15-2565.pdf

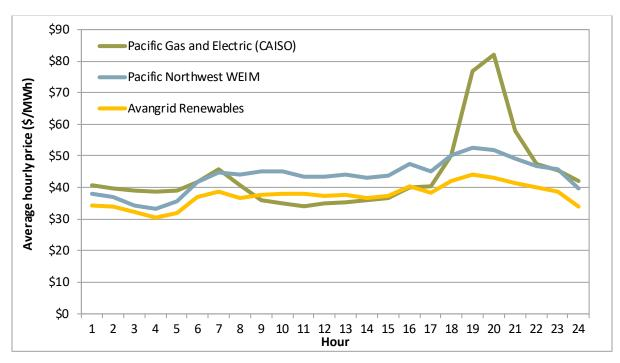
² This follows from the application of CAISO Tariff section 27(b)(1), which refers to a number of months rather than a number of days.

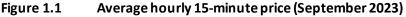
Report on Western Energy Imbalance Market Issues and Performance

1 Western Energy Imbalance Market prices

Figure 1.1 and Figure 1.2 show hourly average 15-minute and 5-minute prices during September for AVRN compared with prices in the CAISO at the Pacific Gas and Electric (PG&E) default load aggregation point and the average Pacific Northwest WEIM regional prices.³

Average prices in the Avangrid Renewables area tracked below prices in the Pacific Northwest WEIM region during all hours. For the month, AVRN prices averaged \$37.52/MWh in the 15-minute market and \$37.65/MWh in the 5-minute market.





³ The Pacific Northwest WEIM region includes PacifiCorp West, Portland General Electric, Puget Sound Energy, Seattle City Light, Powerex, Bonneville Power Administration, and Tacoma Power.

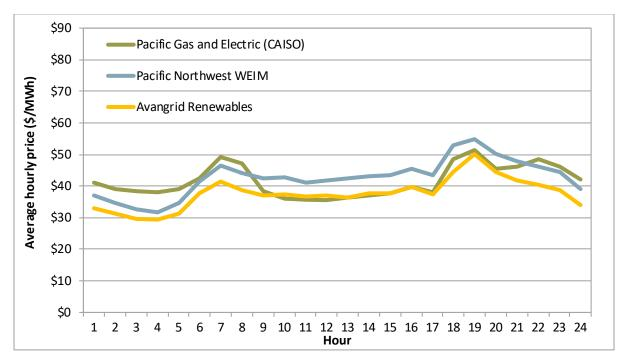


Figure 1.2 Average hourly 5-minute price (September 2023)

All power balance constraint relaxations that occurred in September were subject to the six-month transition period pricing that expires on October 1, 2023.² The transition period pricing mechanism sets prices at the highest cost supply bid dispatched to meet demand, rather than at the \$1,000/MWh penalty parameter while relaxing the constraint for shortages, or the -\$155/MWh penalty parameter while relaxing the constraint for shortages, or the -\$155/MWh penalty parameter in the following categories:

- Valid under-supply infeasibility (power balance constraint shortage). These occurred when the power balance constraint was relaxed because load exceeded available generation. The CAISO validated that CAISO software was working appropriately during these instances.
- Valid over-supply infeasibility (power balance constraint excess). These occurred when the power balance constraint was relaxed because generation exceeded load. The CAISO validated that CAISO software was working appropriately during these instances.
- Load conformance limiter would have resolved infeasibility. The load conformance limiter automatically reduces the size of an operator load adjustment and sets prices at the last economic

⁴ When transition period pricing provisions are triggered by relaxation of the power balance constraint, any shadow price associated with the flexible ramping product is set to \$0/MWh to allow the market software to use the last economic bid dispatched.

⁵ The penalty parameter while relaxing the constraint for shortages may rise from \$1,000/MWh to \$2,000/MWh, depending on system conditions, per phase 2 implementation of FERC Order 831.

signal when the conditions for the limiter are met.⁶ During the transition period, the limiter does not change price outcomes because transition period pricing is applied during these intervals instead. However, in these cases, the load conformance limiter *would have resolved the infeasibility* had transition period pricing not been in effect.

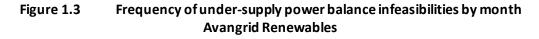
• **Correctable infeasibility.** These occurred when the CAISO software relaxed the power balance constraint concurrent with a software error or data error that resulted in a price correction, or would have triggered a price correction if transition period pricing were not active.⁷

Figure 1.3 and Figure 1.4 show the monthly frequency of under-supply and over-supply infeasibilities in the 15-minute and 5-minute markets, respectively. In September, there was one valid under-supply infeasibility in the 5-minute market and none in the 15-minute market. There were no valid over-supply infeasibilities in the 15-minute or 5-minute markets.

Additionally, there were no intervals during September when the load conformance limiter would have triggered in the 15-minute or 5-minute markets for the AVRN balancing authority area, had transition period pricing not been in effect.

⁶ The CAISO implemented an enhancement to the load conformance limiter, effective February 27, 2019. With the enhancement, the load conformance limiter triggers by a measure based on the change in load adjustment from one interval to the next, rather than the total level of load adjustment.

⁷ Section 35 of the CAISO tariff provides the CAISO authority to correct prices if it detects an invalid market solution or issues due to a data input failure, occurrence of hardware or software failure, or a result that is inconsistent with the CAISO tariff. During erroneous intervals, the CAISO determined that prices resulting under transition period pricing were equivalent to prices that would result from a price correction, so no further price adjustment was appropriate. For more information: http://www.caiso.com/Documents/Section35_MarketValidationAndPriceCorrection_May1_2014.pdf



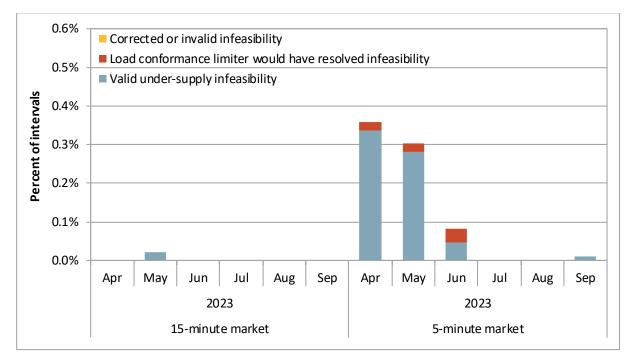


Figure 1.4Frequency of over-supply power balance infeasibilities by month
Avangrid Renewables

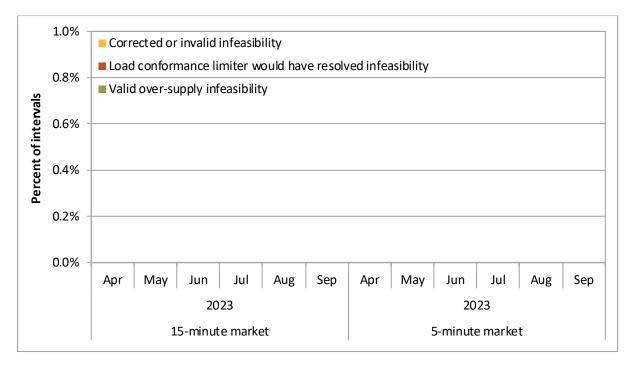
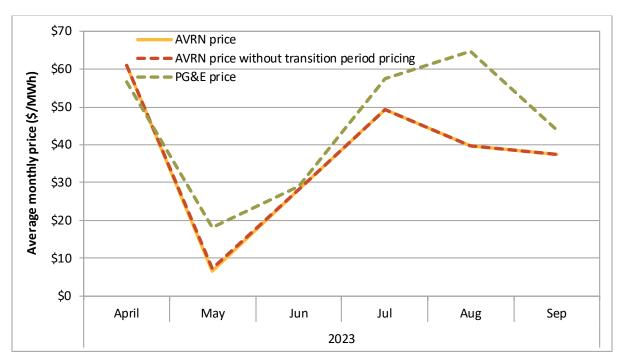
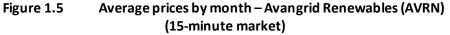


Figure 1.5 and Figure 1.6 show the average monthly prices in the 15-minute and 5-minute markets *with* and *without* the special transition period pricing provisions applied to mitigate prices in the AVRN area during the month.⁸ On average for September, transition period pricing decreased AVRN area prices by \$0.11/MWh in the 5-minute market and did not impact prices in the 15-minute market.





⁸ A detailed description of the methodology used to calculate these counterfactual prices that would result without transition period pricing was provided on p. 7 of the January 2017 report for Arizona Public Service from DMM: <u>http://www.caiso.com/Documents/May1_2017_Department_MarketMonitoring_EIMTransitionPeriodReport_ArizonaPublic Service_Jan2017_ER15-2565.pdf</u>

Report on Western Energy Imbalance Market Issues and Performance

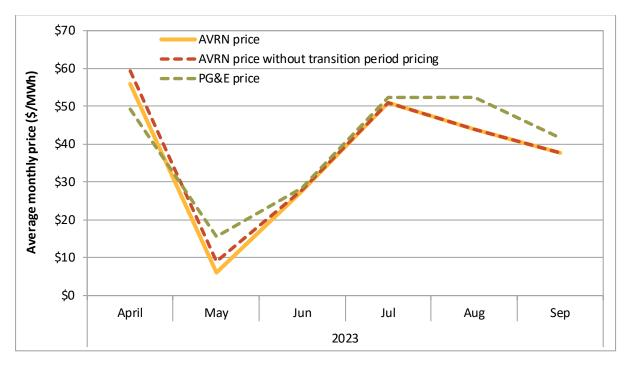


Figure 1.6Average prices by month – Avangrid Renewables (AVRN)
(5-minute market)

2 Flexible ramping sufficiency and bid range capacity tests

As part of the WEIM, each area including the California ISO is subject to a resource sufficiency evaluation. The evaluation is performed prior to each hour to ensure that generation in each area is sufficient without relying on transfers from other balancing areas. The evaluation includes two tests:

- **The bid range capacity test (capacity test)** requires that each area provide incremental bid-in capacity to meet the imbalance between load, intertie, and generation base schedules.
- **The flexible ramping sufficiency test (sufficiency test)** requires that each balancing area has enough ramping flexibility over an hour to meet the forecasted change in demand as well as uncertainty.

If an area fails either the bid range capacity test or flexible ramping sufficiency test, energy imbalance market transfers into that area cannot be increased.⁹ Failures of the capacity and sufficiency tests are important because these outcomes limit transfer capability. Constraining transfer capability may affect the efficiency of the WEIM by limiting transfers into and out of a balancing area that could potentially provide benefits to other balancing areas. Reduced transfer capability also affects the ability for an area to balance load, since there is less availability to import-from or export-to neighboring areas. This can result in local prices being set at power balance constraint penalty parameters.

Figure 2.1 shows the monthly frequency of upward and downward flexible ramping sufficiency test failures, while Figure 2.2 shows the number of bid range capacity test failures by month. The AVRN balancing authority area failed the upward and downward sufficiency tests during 26 intervals and 3 intervals in September, respectively. AVRN failed the upward capacity test during 24 intervals and did not fail the downward capacity test.

⁹ If an area fails either test in the upward direction, net WEIM imports (negative) during the hour cannot exceed the lower of either the base transfer or optimal transfer from the last 15-minute interval prior to the hour.

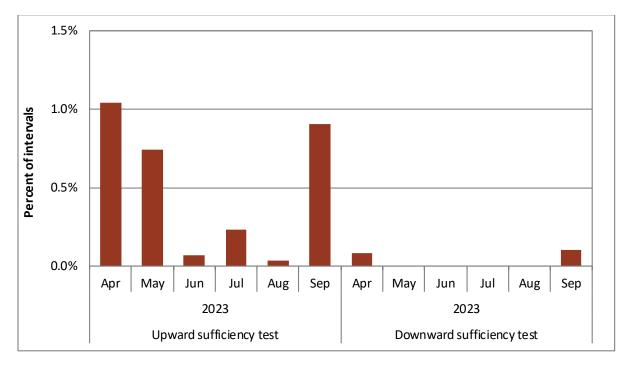
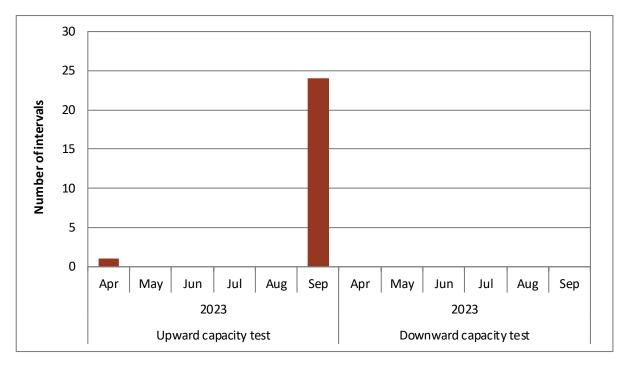


Figure 2.1Frequency of upward and downward sufficiency test failures by month
Avangrid Renewables (AVRN)

Figure 2.2Frequency of upward and downward capacity test failures by month
Avangrid Renewables (AVRN)



CERTIFICATE OF SERVICE

I certify that I have served the foregoing document upon the parties listed on the official service list in the captioned proceedings, in accordance with the requirements of Rule 2010 of the Commission's Rules of Practice and Procedure (18 C.F.R. § 385.2010).

Dated at Folsom, California, this 13th day of December, 2023.

<u>/s/ Aprille Girandot</u> Aprille Girardot