

December 15, 2014

The Honorable Kimberly D. Bose Secretary Federal Energy Regulatory Commission 888 First Street, NE Washington, DC 20426

Re: California Independent System Operator Corporation Docket No. ER15-402____ Informational Report – Performance of Energy Imbalance Market

Dear Secretary Bose:

The California Independent System Operator Corporation (CAISO) hereby submits its December 15 report on the performance of the Energy Imbalance Market for November 1 – November 30, 2014.¹

The CAISO also respectfully requests a modest extension of no more than seven days after the date of this submission to allow the Department of Market Monitoring additional time to review the CAISO's report and provide its independent assessment. The Commission directed the Department of Market Monitoring to submit independent assessments on the causes and solutions identified by CAISO. Because this first reporting requirement came so quickly after the issuance of the Commission's order, the Department of Market Monitoring requires some additional days to fully review and evaluate the CAISO's report and provide an independent assessment.

Please contact the undersigned with any questions.

Respectfully submitted,

By: /s/ Anna A. McKenna

Roger E. Collanton General Counsel Anna A. McKenna Assistant General Counsel John Anders Lead Counsel California Independent System

¹ The CAISO submits this report pursuant to *California Independent System Operator Corp.*, 149 FERC ¶ 61,194 (2014).

California Independent System Operator

Operator Corporation 250 Outcropping Way Folsom, CA 95630 Tel: (916) 608-7182 Fax: (916) 608-7222 amckenna@caiso.com



Energy Imbalance Market Pricing Waiver Report November 1 - 30, 2014

December 15, 2014

ISO Market Quality and Renewable Integration

I. Introduction

On December 1, 2014, FERC granted the California Independent System Operator Corporation's (CAISO) petition for limited waiver of the pricing parameters in sections 27.4.3.2 and 27.4.3.4 of its tariff for 90 days, as they pertain to the Energy Imbalance Market, effective November 14, 2014, as requested.¹ In addition, FERC directed CAISO to submit informational reports as further described herein. The CAISO will be submitting on a monthly basis the requested reports in Attachments A through E, including reports provided by the CAISO's Department of Market Monitoring and PacifiCorp. This report covers the CAISO's reporting requirements for the time period covering November 1 through November 30, 2014.

For this first report, the CAISO is requesting a modest extension to allow it to submit the Department of Market Monitoring's report within seven days of December 15, 2014. The Commission directed the Department of Market Monitoring to submit independent assessments on the causes and solutions identified by CAISO. Because this first reporting requirement came so quickly after the issuance of the Commission's order, the Department of Market Monitoring requires some additional days to fully review and evaluate the CAISO's report and provide an independent assessment.

II. Background

On November 1, 2014, the CAISO fully activated the Energy Imbalance Market (EIM). The Energy Imbalance Market allows balancing authorities outside of the CAISO balancing authority area to voluntarily take part in the imbalance energy portion of the CAISO locational marginal price-based real-time market. PacifiCorp, the CAISO, and market participants participated in market simulations prior to the start of the Energy Imbalance Market on November 1, including parallel production from October 1 to November 1. However, shortly after go live the CAISO began observing challenges that led to artificially high prices in cases where the market application had to resort to the relaxation of transmission constraints or the power balance constraint in order to clear the market.

On November 13, 2014, the CAISO sought a 90-day waiver of the applicability of section 27.4.3.3 and the second sentence of section 27.4.3.4 of its tariff to permit CAISO to address, without suspending the Energy Imbalance Market, those circumstances produced atypically high prices. Those two sections of the tariff provide that when there is a lack of economic bids to clear the fifteen-minute and five-minute markets, the

1

California Indep. Sys. Operator Corp., 149 FERC ¶ 61,194 (2014) (December 1 Order).

CAISO's market application will price the shortages (and therefore set locational marginal prices) according to the pricing parameters specified in those sections. Specifically, for the purpose of determining how a transmission constraint or systemenergy balance constraint will affect the determination of prices in the market, the pricing parameter for the relaxation of the constraint is \$1,000/MWh (the maximum energy bid price specified in tariff section 39.6.1.1).

The waiver addresses three sets of transitional conditions in the Energy Imbalance Market that together have caused the transmission and system energybalance constraints described in tariff sections 27.4.3.2 and 27.4.3.4 to bind more frequently than expected in the weeks since the Energy Imbalance Market began operation on November 1, causing prices in these intervals to be set by the \$1,000/MWh bid cap. Because of these transitional conditions, the high prices are not always indicative of actual physical conditions on the system, and reflect challenges in providing timely and complete data to ensure system visibility under the new procedures, exacerbated by limitations on the resources available to PacifiCorp for use in the Energy Imbalance Market and several forced outages of large Energy Imbalance Market participating resources. The CAISO described² the transitional conditions that led to the waiver in its petition filed on November 13, 2014, as follows:

- All possible operational conditions, including interactions between disturbance events and other conditions on the system, were not fully represented, simulated and tested during these earlier market simulations. It was not until actual operations that these circumstances were experienced and the resulting price excursions became apparent. In some cases data issues arise because of errors made in processing such information, and in such intervals the CAISO will have authority to correct prices. But it in some cases, the pricing excursions may be due to the need to adopt better practices generally and not because of an erroneous data processing issue.
- 2) Limitations on the resources available to PacifiCorp for use in the Energy Imbalance Market. Several resources had not yet received the necessary metering upgrades due to various outage schedule limitations, which has prevented PacifiCorp from making these resources available in the initial pool of resources participating in the Energy Imbalance Market. The CAISO is processing temporary metering exemptions in accordance with its requirements and participation by some additional resources has improved conditions, but other considerations remain. For instance, some resources are subject to multiple ownership rights and have contractual issues that

² See Petition For Limited Tariff Waiver And Request For Expedited Consideration, California Independent System Operator Corp., filed November 13, 2014, FERC Docket No. ER15-402.

must be resolved to enable their participation in the Energy Imbalance Market. Additionally, third-party resources in PacifiCorp's balancing authority areas have not yet begun participating in the Energy Imbalance Market, which further limits the pool of available resources.

3) The PacifiCorp East and PacifiCorp West balancing authority areas experienced several forced outages of large Energy Imbalance Market participating resources, which led to short term supply deficiencies in the market. While outages are not necessarily uncommon, these outages quickly exacerbated an already tight supply and contributed to price increases in the associated intervals. In addition, while PacifiCorp operations accounted for the outages by responding to system conditions, these actions have not always been communicated in a timely manner to the market. Without such information, the market results would not necessarily reflect physical conditions on PacifiCorp's system. The addition of more participating resources and enhanced operational procedures should mitigate the impact of such outages.

On December 1, 2014, FERC granted the CAISO its waiver request and also directed monthly reports to FERC on the progress of the issues that led to the need for the waiver. The CAISO provides its reports consistent with the order below and in the attachments to this report.

III. Reports

In the December 1 Order, the Commission directed the CAISO to file detailed informational reports on the performance of Energy Imbalance Market at 30-day intervals during the 90-day waiver period. Consistent with the order, this first of such reports is filed 30 days from the effective date of the tariff waiver, December 15, 2014. The Commission stated that these reports should provide detailed supporting data demonstrating progress towards identifying and eliminating the problems giving rise to the waiver petition. Consistent with the December 1 order, the following reports are included in Attachments A through E as follows:

Attachment A: A quantitative and qualitative description of the market performance (covering both progress and remaining concerns) related to the issues that prompted the CAISO's waiver request that are within the CAISO's control. Includes a description of, and status update regarding, measures being taken or planned to be taken to identify and address the market performance problems related to the issues that prompted the CAISO's waiver request. Identifies any remaining deficiencies in CAISO and PacifiCorp processes, procedures, and tools and any additional market issues

related to these pricing concerns that the CAISO considers necessary to sustain stable market operations, along with the CAISO's plan to address such issues.

Attachment B: A quantitative and qualitative description of the market performance (covering both progress and remaining concerns) related to the issues that prompted the CAISO's waiver request that are within PacifiCorp's control. This section includes a description of, and status update regarding, measures being taken or planned to be taken to identify and address the market performance problems related to the issues that prompted the CAISO's waiver request.

Attachment C: Independent assessments from the Department of Market Monitoring on the causes and solutions identified by the CAISO. For this first report, this will be submitted within seven days of the CAISO's first submission.

Attachment D: An exploration of impacts, if any, on non-EIM pricing nodes, including the Mona trading node. Report on whether EIM pricing is adversely impacting non-EIM pricing nodes. The extent to which non-EIM pricing nodes such as the Mona trading node are impacted by EIM pricing within the PacifiCorp Balancing Authority Areas. Identify any such impacts and describe any actions the CAISO is taking or plans to take to address such impacts.

Attachment E: Description of each relaxation event, and a summary of the magnitude and frequency of such events overall. Data on instances where the \$1,000/MWh price would have occurred but for this waiver, including the time of the instance, the duration, the cause, and the affected node(s) and load aggregation points.

ATTACHMENT A

Quantitative and qualitative descriptions of market performance related to the issues that prompted the CAISO's waiver request - CAISO.

This attachment includes quantitative and qualitative information for three reporting requirements specified in the Commission's December 1 order. First, section 1 and section 2 provide a quantitative and qualitative description of the market performance (covering both progress and remaining concerns) related to the issues that prompted the CAISO's waiver request that are within the CAISO's control. Second, the tables in section 2 of this attachment provide a descriptions of, and status update regarding, measures being taken or planned to be taken to identify and address the market performance related to the issues that prompted the CAISO's waiver request. Finally, the tables in section 2 of this attachment also report on the measures taken and planned to address the market performance problems, which also identify any remaining deficiencies in processes, procedures, and tools and any additional market issues related to these pricing concerns that the CAISO considers necessary to sustain stable market operations, along with the CAISO's plan to address such issues.³

1. Analysis of Impact on Market Performance

In this section the CAISO provides a quantitative and qualitative analysis of the market performance impact of the issues that prompted the CAISO's request for a waiver. Figure 3 and Figure 4 provide daily average price trends in the Energy Imbalance Market organized by market and area. These daily averages reflect all prices in the real-time market, including the price corrected through the price correction process. From November 14 through November 30 the price adjustments pursuant to the waiver are implemented retroactively after the December 1 order was issued. The CAISO has commenced but not completed these retroactive adjustments, which means that prices for this time period may change.

³ December 1 Order at P 25.

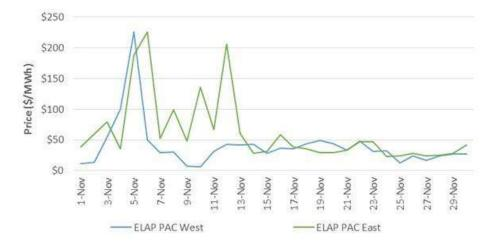


Figure 1: Daily average of fifteen-minute market prices in PAC West and PAC East.

Figure 2: Daily average of five-minute market prices in PAC West and PAC East.

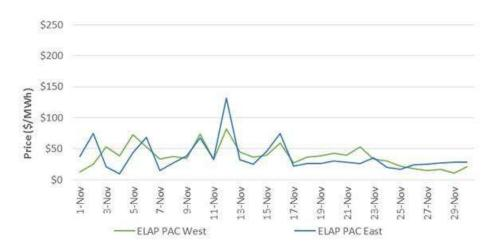


Figure 3 thru 6 report on all market intervals in which the CAISO experienced price excursions, counted by fifteen or five minute market intervals. The data includes pricing for both the PacifiCorp (PAC) West and PacifiCorp East load aggregation points (ELAPs). A fifteen or five minute market interval is counted once if the ELAP price of PAC West area or PAC East area, or both areas exceed \$500. The data excludes any price excursions that were already subject to price corrections. Section 35.4 of the CAISO tariff already provides the CAISO authority to correct prices if it detects an invalid market solution or prices due to issues such as data input failure, occurrence of hardware or software failure, or a result that is inconsistent with the CAISO tariff. The CAISO has now completed all the price corrections authorized under its existing tariff authority for the month of November. As described above, the factors that led to the need of the waiver fall outside of the scope of this authority and therefore, this report

only focuses on those intervals that would have been left unadjusted but for the waiver. The report focuses on the ELAP prices because these aggregate prices are representative of pricing in each area -- PAC West and PAC East-- and would reflect short-term imbalance shortage for the aggregate area.

Figures 3 and 4 provide the daily frequency of price excursions in the fifteen- and five-minute markets. For the period of November 1 through November 13, prices were validated through the CAISO's tariff price validation and correction process authority and stand final. For the period of November 14 through November 30 prices are being adjusted per the tariff waiver of this report. This provides a perspective of the final prices that stand unchanged and the volume of prices that may be still adjusted after the December 1 tariff waiver.

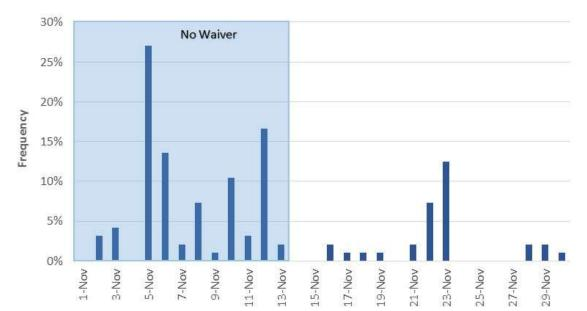


Figure 3: Frequency of intervals with ELAP prices exceeding \$500 in the fifteen-minute market. PAC West and PAC East.

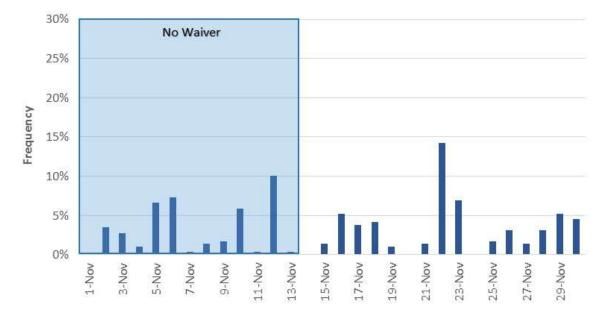


Figure 4: Frequency of intervals with ELAP prices exceeding \$500 in the five-minute market. PAC West and PAC East.

Figure 5 and Figure 6 show the frequency of price excursions for both the fifteen and five-minute market, including the cause for the excursions. In any given market interval, more than one of the illustrated reason may have contributed to the price excursion because there are numerous elements that can impact the market outcome. For example, a given market interval may experience a price excursion due to data alignment, manual dispatches and load changes. For the purpose this report, the CAISO has reviewed each affected market interval and has assigned the interval to a reason category that most afflicted the interval. The categories used in the figures in this section 1, include:

- 1. *Renewable deviations* for conditions in which wind changes lead to the loss of capacity and for the need to increase generation from other resources.
- 2. *Load changes* refer to conditions where either the load forecast is adjusted or there is a change in the load bias.
- 3. *Import/Export changes* is for adjustments and updates to imports and exports as seen by the market.
- 4. *Resource outage* is for conditions in which an outage results in the loss of capacity available to the market, and for which the market needs to increase generation from other resources. Similar conditions apply for manual dispatches leading to a reduction of available capacity to the market.
- 5. *Resource data alignment* is for any other condition not captured in the previous five categories. This group accounts for resource deviating from

5-Nov

3-Nov

Renewable deviation

Resource Outage

1-Nov

VoN-7

9-Nov

15%

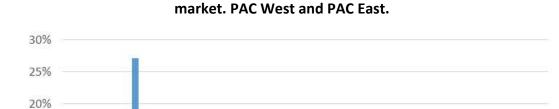
10%

5%

0%

Frequency

their dispatch, differences between base schedules and bids or dispatches, and changes between markets.



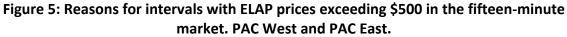


Figure 6: Reasons of ELAP Prices exceeding \$500 in the five-minute market. PAC West and PAC East.

15-Nov

17-Nov

19-Nov

21-Nov

23-Nov

25-Nov

Import/Export changes

Resource data alignment

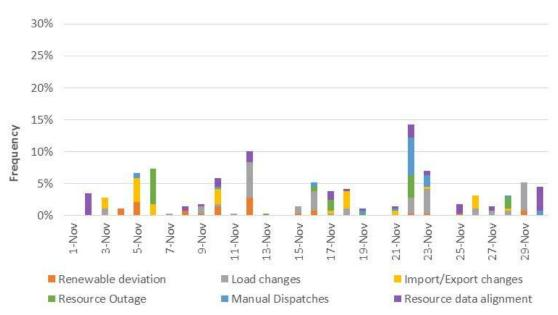
27-Nov

13-Nov

Load changes

Manual Dispatches

11-Nov



29-Nov

The categories used in Figures 5 and 6 are related but not exactly the same as the broader descriptions provided in the tables in section 2 below. In some cases, the descriptions provided in the tables below will create conditions leading to the manifestation of price excursions. For example, in category 1 below includes the issue of timely manner of entering and cancelling outages. This issue also falls in the category of resource data alignment shown in Figure 5 and Figure 6. The descriptions in the tables below link each issue to the relevant category of reasons above to more specifically define the categories of reasons that prompted the need for the December 1 Order tariff waiver.

2. Issues prompting waiver, remedial actions taken, status and outstanding items

Issue	Description	Remedial Action and Status	Frequency and Market Impact
Issue 1. Timely entering and cancelling of outages in the market	When resources experience full or partial forced outages, the market must be informed in a timely manner of the outage event and the corresponding measures taken to compensate for the lost megawatt capacity. Delay in informing the market application causes the market application to detect capacity shortages not covered by the unloaded capacity from participating resources. Under such	The CAISO provided additional training to the EIM Entity to correct processes and procedures for understanding when and what information is to be correctly entered and canceled in the Outage Management System. The training was provided through verbal and written instructions and guidelines, and clarifications to	Frequency and Market Impact This issue may result in instances counted in Figure 5 and 6 as Resource data alignment and Resource outages. As illustrated in those figures, these causal categories have decreased in frequency over time.
	market that the capacity is available and can be used to clear the Energy Imbalance Market, otherwise the market will perceive that there is capacity shortage to meet the load.	taken or are planned to be taken.	

Category 1: Outages, derates/rerates management

2. Base schedule and Bid submission for resources undergoing outages	The timing in which the EIM Entity reports the outage is very important. If the outage occurred before T-75 (<i>i.e.</i> , seventy five minutes before the operating hour) and is expected to last during the operating hour T, then both the economic bid and base schedule submission should be adjusted to account for the outage. Otherwise, the assumptions and data used by the market application for the balance test and look-ahead fifteen-minute market are not consistent with real system conditions, which results in less capacity available to the Energy Imbalance Market than what was computed before the start of the operating hour, and high prices are imminent due to limited unloaded economic capacity that is offered in the market.	The CAISO provided the EIM Entity additional market operator training, discussions, clarifications to guide the EIM Entity to follow best practices, and procedures for actions that must be taken depending on the timeframe of the outage: before T-75', before T-40', and after T-40'. The CAISO has provided more information about derates and outages and by enhancing the EIM Entity user interface displays to include greater awareness of the effective resource limits and any disqualified capacity due to derates or full outages. Significant progress has been made in the last 30 days. The CAISO continues to monitor and analyze for timely responses to inform the market about any out-of-market manual actions that are taken or are planned to be taken by the EIM Entity.	This issue may result in instances counted in Figure 5 and 6 as Resource data alignment and Resource outages.
3. Outages of partial or full multi-stage generating resource configurations	Multi-stage generating resources have multiple configurations that must be carefully managed in the real-time market. The configuration characteristics are registered in the master file and are	The CAISO provided the EIM Entity additional training on data modeling and base scheduling and definition of multi-stage generating resource parameters.	This issue may result in instances counted in Figure 5 and 6 as Resource data alignment and Resource outages

ar re	bserved and honored by the market pplication. These include physical egistered characteristics such as ransition time, minimum up time, and	The CAISO has seen a lot of improvement in this area but due to the complexity of multi-stage generating resource data modeling	
(P m	ninimum down time and minimum load Pmin) and maximum output (Pmax) negawatts (MWs) as well as any	there is still room for improvement.	
СС	verlapping MW regions between onfigurations. If a configuration is out of ervice, a timely input of the outage is		
СС	eeded to inform the market that the orresponding economic bid or base chedule is not available and another		
cc in	onfiguration should be used. If the nformation is not promptly entered or		
th	vids don't exist on other configurations hen the market has no way to move the esource to other configurations and the		
	vhole MW of the plant is lost in the narket and price excursions will occur.		

Category 2: Manual Dispatch

Issue	Description	Remedial Action and Status	Frequency and Market Impact
1. Timely input of	Since many units are not participating in	The manual dispatch is entered	This issue may result in instances
manual dispatch	the market, manual dispatch and other	directly in the market tool by the	counted in Figure 5 and 6 as
	out-of-market actions taken on these units	EIM Entity and any software	Resource data alignment and
	must be recorded by the EIM Entity in the	limitations were discussed and	Manual Dispatches
	market to inform the market about the	explained in detail by the market	
	availability of these resources and their	operator. A review of the process	

	movements to respond to events like contingency or outages of other units. Without this timely information, the market can only assume that the participating resources will respond to these various events, which will result in depleting the unloaded capacity of the participating resources and their capability to set economic prices.	and the interaction between the EIM Entity and the EIM Participating Resource Scheduling Coordinator that represents PacifiCorp Energy was conducted to explain and clarify the role of each group in this process and how to achieve a coordinated and timely response.	
2. Flexible ramping sufficiency test	The CAISO performs the flexible ramping sufficiency test on the base schedules, the last test being at 40 minutes before the start of each operating hour. When the EIM Entity fails the test based on the economic bid-in capacity that is being offered to the market, the market application will constrain the failed balancing area and limit it from increasing its import from other balancing areas to prevent the leaning concern. This means that the failed balancing area enters the operating hour depending on its resources and any additional manual changes to available non-participating resources set points or purchases of interchanges within the hour. Any delay in performing the manual dispatches or the additional interchange purchases leaves the market exposed for price excursions due to insufficient bid-in flex capacity.	The CAISO has discussed this issue with the EIM Entity and has clarified the market impact. The CAISO also is considering whether it is necessary to make available a user interface display of the results of the flexible ramping sufficiency test to the balancing group of PacifiCorp similar to the display/report available to grid operation.	This issue may reduce the flexibility of the market to absorb system condition changes and data updates and, consequently, leave the market more susceptible to price excursions by any of the reasons provided in Figures 5 and 6.

Category 3: Wind forecast accuracy

Issue	Description	Remedial Action and Status	Frequency and Market Impact
1. Accuracy of	The variable energy resource (VER)	The CAISO provided an additional	This issue may result in instances
PacifiCorp wind	forecast, which is mainly wind forecast for	unit deviation display as part of the	counted in Figure 5 and 6 as
resources forecast	the PacifiCorp balancing authority areas, is	EIM Entity user interface. This	Renewable deviation
	crucial because it sets the maximum	display provides the grid operator	
	economic megawatt range that the	information in a fast and flexible	
	market is allowed to dispatch these	manner with respect to any	
	resources. The accuracy of the short term	differences between any	
	VER forecast benefits immensely from the	combination of telemetry, state	
	accurate telemetry of the output of the	estimation, base schedule, and	
	VER resources. The forecast of the wind	cleared target operating points.	
	resources was deviating significantly from	This display helped not only to	
	the output of the resources even for the	quickly identify which wind	
	next 5-min forecast over a period of many	resource is deviating but also the	
	days. This resulted in significant	amount of deviation per resource	
	deviations in calculated energy imbalance	and on aggregate basis per	
	and sometimes resulted in	balancing area. PacifiCorp is	
	overgeneration, or undergeneration	diligently working with its wind	
	conditions compared to the hourly base	forecast service provider to	
	schedule values of these wind resources	enhance the forecast quality of the	
	for the corresponding operating hour.	wind resources megawatt output	
	Lastly, in cases where wind resources are	and accounting for participating	
	participating and being dispatched, the	wind resources that are dispatched	
	short-term forecast, which is a persistent	based on submitted bids.	
	forecast, may not be accounting for the		
	dispatch instruction.		

Category 4: Interchange schedule variation

Issue	Description	Remedial Action and Status	Frequency and Market Impact
1. Interchange	Interchange information is an essential	Review of the fifteen-minute and	This issue may result in instances
information within the	part of meeting energy imbalance for each	five-minute market timelines, and	counted in Figure 5 and 6 as
hour	balancing authority area. Considering the	impact of lack of market	Import/Export changes
	forward look-ahead time horizon of the	information about any planned	
	fifteen-minute market for almost two	purchase or sale of interchanges	
	hours, and one hour for the five-minute	before or within the hour was	
	real-time dispatch market, timely	discussed with the EIM Entity, and	
	information about the interchange	the pricing impact was clarified.	
	schedules is essential. The delay to inform	Information was incorporated in	
	the market application about these	business procedures that are used	
	interchanges during resources outage	to train PacifiCorp personnel. The	
	times or steep load ramping conditions	CAISO also discussed with the EIM	
	tightens the market conditions, leading to	Entity the need to submit planned	
	fake price excursions that sometimes	interchange base schedules for	
	show in the financially binding fifteen-min	multiple hours in the horizon to	
	market interval which is calculated 37.5	provide the short term unit	
	minutes ahead of time before the T-20	commitment, which has a four and	
	minutes cut off time for the tags to be	half hours look-ahead horizon,	
	submitted and approved for any extra or	with good projection of the	
	within the hour interchanges.	forward hours to enable good	
		market decisions.	

Category 5: Load forecast variation

Issue	Description	Remedial Action and Status	Frequency and Market Impact
1. Load forecast	EIM Entity grid operators have the	The logic for the load bias to	This issue may result in instances
biasing	capability to bias the load forecast for	maintain reliability was extensively	counted in Figure 5 and 6 as Load
	reliability purposes to account for any	discussed, documented, and used	changes
	non-modeled issues causing discrepancy	during PacifiCorp grid operator	
	between forecast load and actual load.	training. The impact of these	
	The setting of the bias is somewhat	actions on prices was also	
	subjective based on the grid operator's	discussed and, as explained, the	
	judgment of system operational and	price is a situational awareness	
	reliability needs. This biasing if not done	signal to indicate the issue of	
	in a coordinated fashion with market	meeting load or balancing the	
	operations can create price excursions	system. The issue of grid operator	
	especially when there is limited flexible	adjustment for correcting the area	
	ramp capacity available to accommodate	control error (ACE) was also	
	small marginal overshoot or undershoot of	discussed in detail and the	
	the bias values. Due to the limited pool of	challenges of operating under	
	participating resources, the PacifiCorp grid	market structure and non-market	
	operator will necessarily need to pay extra	structure was clarified and	
	attention to the bias values to prevent	included in the training material.	
	unintended overshoot or undershoot.		

Category 6: Resources not following dispatch

Issue	Description	Remedial Action and Status	Frequency and Market Impact
1. Resources not	On occasion resources were not closely	The CAISO provided an additional	This issue may result in instances
following dispatch	following the market dispatch signal. This	unit deviation display as part of the	counted in Figure 5 and 6 as
signal	was either because the plant was	EIM Entity grid operator user	Resource data alignment
	unavailable and an outage ticket was not	interface. This display provides the	

entered on-time for the market to consider the outage, or because of some lag time when the plant was not set on automatic generator control to be dispatched directly from market signal. In any of these cases, the deviation from the market dispatch and the lack of the manual instructions to inform the market application when the resource cannot operate to the target operating point, resulted in market conditions that are not reflective of actual system conditions, causing price excursions. In some cases when the plant is dragging its response to the market signal it was necessary for the EIM Entity to make direct phone calls to the plant to start moving up or down to the plant's designated market dispatch	operator, with a fast and flexible depiction of any differences between any combination of telemetry, state estimation, base schedule, and cleared target operating point. This display helped to quickly identify which wind resource is deviating and the amount of deviation per resource and on aggregate basis per balancing authority area. When a resource was observed to be dragging its dispatch, a direct call to the plant was enough to expedite the response if the plant was available or resulted in submission of outage ticket or manual dispatch instruction if the	
the plant to start moving up or down to	submission of outage ticket or	

Category 7: Network Model discrepancy

Issue	Description	Remedial Action and Status	Frequency and Market Impact
1. Industrial load base	PacifiCorp has industrial load as part of the	CAISO and PacifiCorp went through	This issue may result in instances
schedules	conforming load and market load forecast.	a series of meetings and identified	counted in Figure 5 and 6 as load
	This created a discrepancy whenever	these resources. An action plan	changes and resource data
	these industrial loads are operating or	was developed to add these non-	alignment
	called upon to curtail. The market is not	participating resources to the	
	aware of these non-participating	network model used in the market	

	resources that exist in the PacifiCorp energy management system, but not in the market, creating the need to manually bias load to maintain consistency between market model and PacifiCorp's energy management system (EMS) model.	application. These resources are also taken out of the conforming load calculations and PacifiCorp will be submitting average hourly base schedules for these resources like any other non-participating resources.	
2. Distributed energy resources modeling	Distributed energy resources are currently included in the market load forecast as conforming load. These resources have both load and generation components, which net to positive or negative net injection at the load bus. When generating the market sees more load than what the PacifiCorp's EMS is seeing and price excursions occur because of the lack of base schedules for these resources.	CAISO and PacifiCorp went through series of meetings and identified the gross impact of these resources. Action plan was developed to add them to the market network model. These resources are also taken out of the conforming load calculations and PacifiCorp will be submitting average hourly base schedule for them like any other non- participating resources.	This issue may result in instances counted in Figure 5 and 6 as load changes and resource data alignment
3. Telemetry quality issues (net versus gross accounting)	The EIM Entity is sending telemetry values for all PacifiCorp registered resources in the master file. When the quality of the telemetry values is not good, the state estimator solution quality is negatively impacted, which in turn affects the quality of the market solution and the dispatch operating targets of these resources. During the first few weeks of operation the CAISO found that some resources have telemetry measurement that is net of its	The CAISO and PacifiCorp identified all these resources and telemetry issues. Some workarounds are now in place to adjust or correct the sign of the measurement or resolve the gross versus net telemetry measurement, as well as to resolve the zero telemetry for some of the non-participating resources. Much progress was achieved in this area	This issue may result in instances counted in Figure 5 and 6 resource data alignment

auxiliary loads and others have gross telemetry measurements that do not include the auxiliary load. In addition, certain wind resources and other small non-participating resources did not have telemetry. When these discrepancies are combined together they tend to impact the market solution and prices.	and improvements are underway.	
--	--------------------------------	--

Category 8: Market model discrepancy

Issue	Description	Remedial Action and Status	Frequency and Market Impact
Issue 1. Energy during startup and shutdown	Description For multi-stage generating resources, the energy of these resources during the startup and shutdown periods when their output is below the PMin is accounted for in energy management system and automatic generation control (AGC). But the market does not account for this energy because it is below the PMin of the resource. This created discrepancy in the base schedule balance test, and the imbalance calculations between market and actual conditions as seen by AGC, which led to performing some load bias during the startup and shutdown of these resources subjecting the market to price excursions.	Remedial Action and Status CAISO is working with PacifiCorp on defining some parameters to best model the startup and shutdown profile of multi-stage generating resources and their ramping time. The CAISO is also looking into adding startup and shutdown profile features to the fifteen-minute market to help model the impact of the energy from such resources during startup and shutdown.	Frequency and Market Impact This issue may result in instances counted in Figure 5 and 6 resource data alignment

Category 9: EIM Transfer Limits

Issue	Description	Remedial Action and Status	Frequency and Market Impact
1. Static and dynamic transfer limit restrictions on California-Oregon Intertie (COI)	The Energy Imbalance Market is designed to have the EIM transfer capacity fully re- optimized in both the fifteen-minute and five-minute market. With respect to the COI, the added restriction of the dynamic five-minute limit which is an incremental limit around the fifteen-minute solution creates at times price excursions. The five-minute dynamic limit constrains the market application from re-optimizing the fifteen-minute EIM transfers decisions between PacifiCorp and CAISO beyond the amount allowed by the five-minute incremental dynamic limit, which can be restrictive especially during the on-peak hours.	PacifiCorp is engaged in ongoing discussions with the Bonneville Power Administration (BPA) to understand the nature and allocation of the dynamic transfer capability on COI. BPA is in the process of conducting a detailed dynamic transfer capability study, which is ongoing work. Any additional five-minute capability will help the five-minute market re-optimize the fifteen-minute decisions that are based on system conditions and information available at approximately 30 minutes prior to the five-minute market.	
2. Five-minute rate-of- change constraints	The rate-of-change constraints are five- minute flow limit constraints that limit the amount of five-minute movement of PAC West balancing authority area participating resources around the corresponding resources' fifteen-minute schedules due to their flow impact on certain paths and flowgates internal to BPA's balancing authority area. This	PacifiCorp is engaged in discussions with BPA to understand the nature and basis behind the five-minute flowgate limits. BPA is reviewing the five- minute limits which are based on historical movement of PacifiCorp West resources before EIM. Any additional five-minute capability	

restriction on the resources' five-minute	will help the five-minute market	
movements or the corresponding rate-of-	re-optimize the fifteen-minute	
change constraint has created at times	market decisions that are based on	
price excursions on the impacted	system conditions and information	
resources when the corresponding path or	available approximately 30	
flowgate five-minute limit constraint is	minutes prior to the five-minute	
binding.	market. The CAISO is considering	
-	discussing the modeling of these	
	constraints to determine if the	
	current model matches the BPA	
	study assumptions that resulted in	
	setting up the five-minute rate-of-	
	change constraint limits.	
1		

ATTACHMENT B

Quantitative and qualitative descriptions of market performance related to the issues that prompted the CAISO's waiver request - PacifiCorp.

REPORT PROVIDED BY PACIFICORP

Description of, and status update regarding, measures being taken or planned to be taken to identify and address the market performance problems related to the issues that prompted CAISO's waiver request.

In addition to the measures undertaken by the CAISO to address the identified market performance issues described in Attachment A, PacifiCorp has implemented additional measures to address performance of the EIM appropriate for it to undertake as an EIM Entity.

First, PacifiCorp led efforts to coordinate with the CAISO to significantly increase the pool of resources available to participate in the EIM since November 1, 2014. PacifiCorp Energy has received certification, and addressed outstanding metering and contractual issues, for the following PacifiCorp EIM Participating Resources: Huntington Unit 2 (450 MW), Naughton Unit 3 (330 MW), Jim Bridger Units 1-4 (2,147 MW), Gadsby Unit 3 (105 MW), and Gadsby Units 4-6 (120 MW). In the aggregate, PacifiCorp has recently enabled EIM participation for over 3,150 MW of additional resources. PacifiCorp anticipates continuing to add participating resources by addressing remaining metering and contractual issues (the latter due to shared facilities), as scheduled generator outages permit. In addition, PacifiCorp continues to work with other transmission customers who may be interested in participating in the EIM with resources. This effort includes responding to information requests, providing customers with appropriate contacts or resources at the CAISO, and processing applications and certifications pursuant to PacifiCorp's OATT processes, if requested. At this time, PacifiCorp has not certified any third-party transmission customers for participation in the EIM and is not at liberty to disclose the identity of any transmission customers that have made inquiries related to EIM participation, but is nevertheless hopeful that these efforts will result in additional EIM participation.

Second, PacifiCorp has developed and implemented additional tools and displays to provide its Grid Operations personnel with increased visibility and situational awareness

regarding available regulation on a 5- and 15-minute basis which are the critical time intervals for the EIM. Grid Operations' "BAA Ops Tool" features the following new displays which allow grid operators to monitor generator availability, capacity, and ramp capacity: Bid Overview – Generators Price and Ramps, Bid Overview – Generators Startups, and Bid Overview – Generators Self Schedules. Further, the display in PacifiCorp's Base Schedule Aggregation Portal ("BSAP") BAA Balance Viewer now features "generation only" and "interchange only" values – in addition to the Aggregated Base Schedule, Demand Forecast, and the difference between the two items – and specifically identifies CRAG and Mona schedules (to address the two interties between PacifiCorp and the CAISO). PacifiCorp's Grid Operations and Commercial and Trading business units also developed additional generation displays that show available generation capacity for all PacifiCorp EIM Participating Resources, and continues to develop similar tools to display aggregated and disaggregated generation values, generation deviations, and interchange deviations, which are expected to be deployed by the end of the first quarter in 2015.

Third, PacifiCorp has (i) provided training on outage entry, including training provided by CAISO personnel, and (ii) required the provision of daily spreadsheets from PacifiCorp EIM Participating Resources that describe any operational issues and the resources' ambient conditions. PacifiCorp continues to coordinate with its outage vendor and the CAISO to improve functionality between its COMPASS outage management system and WebOMS, and also continues to develop a reference guide for outage management as part of this effort, which is expected to be completed by December 31, 2014.

Finally, to ensure that PacifiCorp EIM Participating Resources are following their respective Dispatch Instructions, PacifiCorp has configured real-time generation deviation displays to monitor any deviations between plant output and Dispatch Operating Points issued by the Market Operator. PacifiCorp continues to develop a display to incorporate Fifteen Minute Market and Real-Time Dispatch prices in addition to Transmission Customer Base Schedules, Dispatch Operating Points, and plant output, to track primary settlement statement components and to display for Grid Operations' situational awareness overview, which is expected to be completed by December 31, 2014.

Identification of any remaining deficiencies in CAISO and PacifiCorp processes, procedures, and tools and any additional market issues related to these pricing concerns that CAISO considers necessary to sustain stable market operations, along with CAISO's plan to address such issues.

In addition to the continued work of PacifiCorp described above, PacifiCorp has taken (and continues to take) additional steps to improve its processes and tools to address

identified market performance issues. PacifiCorp Grid Operations has drafted and posted "best practices" procedure documents – and continues to update such documents in real-time as needed (including to reflect additional PacifiCorp EIM Participating Resources) – to aid in personnel's implementation of critical EIM Entity tasks. In addition to the activities described above, PacifiCorp and the CAISO have developed a series of training modules for PacifiCorp generation and grid operators, which are anticipated to be delivered by the end of January 2015. Such trainings are designed to enhance operator actions, decision making, and understanding of market operations on an ongoing basis.

ATTACHMENT C

Independent assessments from the Department of Market Monitoring on the causes and solutions identified by the CAISO.

This report part of the report will be submitted to the Commission within seven days of December 15, 2014.

ATTACHMENT D:

This attachment provides an exploration of impacts, if any, on non-Energy Imbalance Market pricing nodes, including the Mona trading node.⁴ This attachment identifies any such impacts and describes any actions the CAISO is taking or plans to take to address such impacts.

The implementation of the Full Network Model Expansion on October 15 increased the accuracy of the transmission grid modeling from neighboring balancing authority areas, and also allowed for better representation of unscheduled flows effects into the CAISO system. In addition, the implementation of the Energy imbalance Market on November 1, 2014, further enables the CAISO to co-optimize resources across the various areas of the Energy Imbalance Market. Both of these initiatives required that the CAISO also change the way in which the scheduling points are defined so that it can associate the scheduling points with external interties.

With regards to the CRAG and Mona scheduling points, the CAISO had to account for the fact that schedules can be submitted at the locations for purposes of CAISO only transactions or Energy Imbalance Market only transactions. The Crag location is the scheduling point for the Cascade intertie; the Mona location serves as a scheduling point for various southern interties, such as IPPUTAH and Adelanto interties. Prior to the implementation of the full network model, these two scheduling points were modeled with the standard radial link and were considered part of the CAISO balancing authority area. With the implementation of the full network model expansion, this definition changed and with the implementation of the Energy Imbalance Market, the prices at these locations changed notably as the CAISO began accounting for Energy Imbalance Market related congestion.

CRAG and Mona scheduling points are physically located inside PacifiCorp Balancing Authority Areas instead of the CAISO Balancing Authority Area. Mona is located inside PAC East, and CRAG is located inside PAC West. However, these locations continue to serve as scheduling points for imports and exports transacted with the CAISO balancing authority area. This situation requires special treatment for balancing and pricing calculations and leads to a special prices posted on OASIS. The pricing at these locations is based on the following rules to implement the special treatment of CAISO scheduling points CRAG/Mona Interchanges into the balance and price calculations of CAISO and PAC East/PAC West balancing authority areas.

⁴ See December 1 Order at P 25.

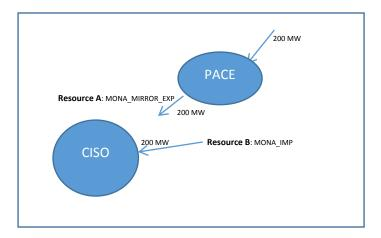


Figure 7: Illustration of Mona Pricing

Assume that Resource A is Mona_Mirror_Exp, Resource B is Mona_IMP. Both of these resources are defined in Master file to have the same scheduling point and intertie definitions (ISO-PACE). The following rules apply:

Resource A	,	
BAA	Balance	Price
CISO	Don't include MW	Not applicable
PACE	Include MW	Resource LMP= Price@SP
Resource B,		
CISO	Include MW	Adj_Price@SP= Price@SP - EIM_PACE - EIM_PACE_PACW - GHG + Σ MONA ITCs Resource LMP= Adj_Price@SP SP-TIE Price shall use the Adj Price@SP for the SP price calculations.
PACE	Don't include MW	Not applicable

The same above treatment shall be applied to CRAG scheduling point and mirror resource. The Figure above illustrates how an import at Mona scheduling point is mirrored by an export from the PACE balancing authority area with equal megawatt value. The reason for this mirroring is to allow the accounting for the import and associated offsetting export for each balancing authority area separately while the supporting resource(s) for the transaction is modeled at the physical location within PACE balancing authority area or as a separate import to PACE balancing authority area from another balancing authority area.

The table above illustrates that the pricing at Mona for CAISO balancing authority area is adjusted to not include effects of Energy Imbalance Market transfer constraints, GHG pricing, and other constraints pertaining to the EIM area. The CAISO detected that the pricing at CRAG and Mona over the first few days of implementation were subject to a software defect that resulted in the CAISO pricing to include some of the LMP components pertaining to the mirror resource. The CAISO fixed this issue on November 5, 2014 and has not detected it since.

Currently, the prices at these scheduling points, as posted on OASIS, reflect all the congestion effects from either CAISO or PAC balancing authority areas. However, for CAISO imports and exports, the actual price used for settling the respective schedules at each of these locations as scheduling points for imports and export to and from CAISO balancing authority area, only accounts for the congestion arising from CAISO balancing authority area. The prices posted on OASIS do not reflect that, but the prices provided through the California Market Results Interface (CMRI) application and used for settlements for resources transacting at these scheduling points will reflect only the applicable CAISO BAA congestion.

For example, consider the case of a sample market interval, November 26, hour ending 11 interval 4 for the fifteen-minute market. The shadow price of the IPPUTAH ITC is -\$183.29, the Energy Imbalance Market transfer for PAC East is \$6.8 and the Energy Imbalance Market transfer for PAC East and PAC West is -\$11.88. The system energy price is \$35.38 and the greenhouse gas price is \$0. The price posted on OASIS for the marginal congestion component at MONA_3_N501 is -\$188.37. The congestion component posted on OASIS accounts for all the congestion associated with this location, both from the CAISO and PAC balancing authority areas. This published congestion component is thus calculated as -\$183.29 (IPPUTAH ITC)-\$11.88(PACW_PACE) +\$6.8 (PACE) =-\$188.37.

On the other hand, for intertie awards using the Mona point as a scheduling point to transact in the CAISO Balancing Authority Area, the prices posted in CMRI and used for settlements reflect accordingly only the congestion share of -\$183.29 arising from IPPUTAH ITC. This price still adheres to the typical congestion calculation used prior to the implementation of the full network expansion and Energy Imbalance Market.

The current data structure used in the OASIS application only supports the display of one entry for the marginal congestion component, and given the nature of the congestion associated with these two scheduling points, either marginal congestion component combination will reflect partial information. Currently the display of the full congestion components -- CAISO and PAC -- does not apply to CAISO schedules. If the entry displayed only the CAISO congestion share, it will still be partial because it will be missing now the congestion portion associated with PAC. The CAISO is working on an enhanced OASIS display that will publish the congestion component breakdown. In this case there will be an entry for the congestion share associated with PAC of - \$11.88+\$6.8 and another entry with the congestion share associated with CAISO tie of -

\$183.29. The CAISO expect that this display will be available in January 2015 and will provide the clarity and minimize the concerns about the pricing for these two locations.

ATTACHMENT E

In this attachment, the CAISO reports on each relaxation event, and a summary of the magnitude and frequency of such events overall.⁵ This report provides data on instances where the \$1,000/MWh price would have occurred but for the Commission's December 1 Order waiver, including the time of the instance, the duration, the cause, and the affected node(s) and load aggregation points.

The relaxation events affect numerous market intervals as the CAISO real-time markets contain many fifteen and five minute intervals. The information is provided in summary level because the data is significant and detail specific reporting of such events would not be as meaningful. The report focuses on the ELAP prices because these aggregate prices are representative of pricing in each area --West and East-- and would reflect short-term imbalance shortage for the aggregate area.

The information provided in Figures 8-11 is for instances of relaxation that resulted in prices in the neighborhood of the penalty-based price \$1000/MWh. However, there are two cases in which there maybe the need to relax certain constraints but prices attained under such events were not based on the \$1000/MWh penalty prices. On Case One, the EIM Entity fails the flexible ramping sufficiency test. As specified in section 29.34(n) of the CAISO tariff and section 10.3.2.1 of the Business Practice Manual for the Energy Imbalance Market, if the EIM Entity balancing authority area fails the sufficient ramp test, or is deemed to have failed the test because it failed the capacity (resource plan) test, CAISO will restrict additional EIM Transfer imports into that EIM Entity balancing authority area during the hour starting at T beyond the optimal solution for T-7.5 minutes. The CAISO will enforce the individual EIM Entity balancing authority area flexible ramp requirement in the isolated EIM Entity balancing authority area and will not include that balancing authority area to area group constraints. Also, for the duration of the restricted interval, the market clearing price in the affected EIM Entity balancing authority area will be based on the last economic bid cleared in the applicable fifteen-minute or five-minute interval in the EIM Entity balancing authority area. Therefore, for some intervals, there may be a need to relax the power balance constraint, for example, but the pricing is set pursuant to the procedure described above and not pursuant to the December 1 Order waiver pricing.⁶

⁵ December 1 Order, at P 26.

⁶ The price discovery mechanism under the procedure descried in Section 10.3.2.1 of the BPM for Energy Imbalance Market is, however, essentially the same price discovery procedure used under the December 1 Order waiver.

In Case Two, the CAISO has identified intervals that although there was constraint relaxation, for whatever reason, the price was not determined by the penalty prices for relaxation. The CAISO is still investigating those unusual market outcomes.

Figures 8 through 11 do not reflect the intervals affected by the issues in Case One and Two described above and instead only focus on the intervals that are the subject of the waiver provided in the December 1 Order. Figures 12 through 15 below, however, provide all of the instances in which there was infeasibility observed, distinguished by the various categories discussed above.

The data in this report does not include those cases in which there was infeasibility for over supply conditions as these cases are not reflected in the waiver requested in this proceeding. The penalty prices specified in sections 27.4.3.2 and 27.4.3.4 only pertain to infeasibility cases in which there is under-supply. The penalty prices for the over-supply conditions are specified in section 6.6.5 of the BPM for Market Operations.

Figure 8 and Figure 9 show the summary of instances where power balance constraint relaxations occurred in the fifteen- and five-minute market in the PAC West and East area, respectively. The reported events are also aggregated on a daily basis and depicted with an infeasibility range with the vertical line in blue. The end of the vertical blue line represents the minimum and maximum value of power balance relaxation in each day. The average magnitude of the infeasibility is shown by the red marker on the blue vertical lines. Figure 10 and

Figure 11 provide similar information but for the five-minute market.

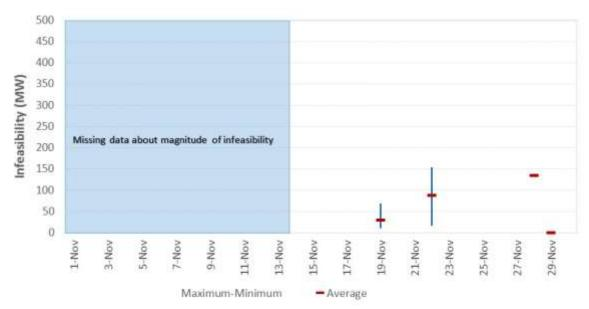
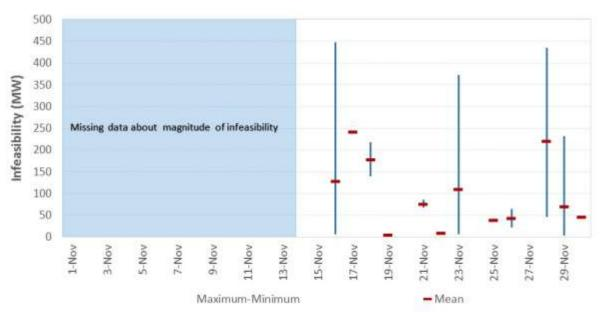


Figure 8: Magnitude of power infeasibility in PAC West. Fifteen-minute market.

Figure 9: Magnitude of power infeasibility in PAC East. Fifteen-minute market.



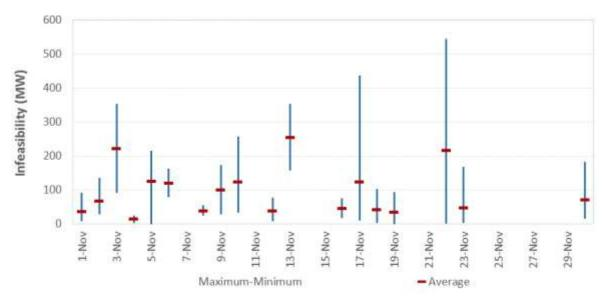
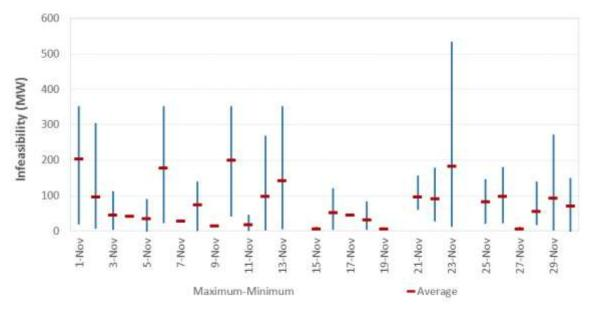


Figure 10: Magnitude of power infeasibility in PAC West. Five-minute market.

Figure 11: Magnitude of power infeasibility in PAC East. Five-minute market.



For the fifteen-minute market, the magnitude of infeasibility was not preserved in the data system for the period of November 1 through November 13, which impedes to identify the cases with infeasibility and quantify their magnitude. However, such instances are identified by analyzing the cases where prices reached the relaxationbased levels of \$1000. Figure 12 through Figure 15 show the frequency of the fifteenand five-minute markets with infeasibilities, grouped by PAC West and East.



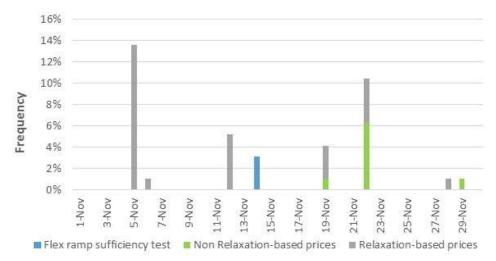


Figure 13: Frequency of fifteen-minute intervals with power infeasibility in PAC East.

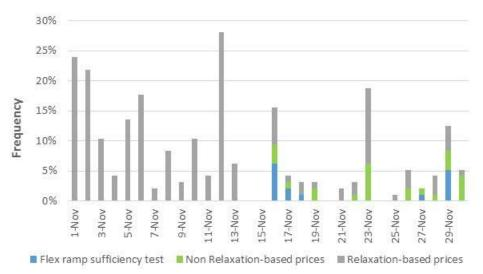
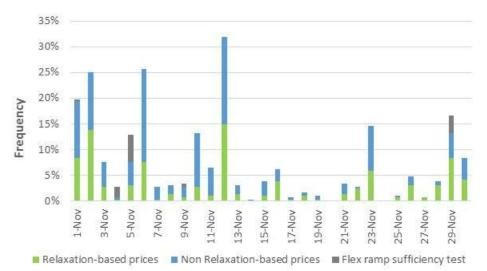






Figure 15: Frequency of five-minute intervals with power balance infeasibility in PAC East.



The imbalance energy transfers may also be subject to relaxation to address infeasibilities; there were few instances only in the PAC East transfer that resulted in relaxation; there were no instances of relaxation of EIM transfers between PAC and CAISO. The summary of these instance are listed in Table 1 and Table 2. All these instances occurred before the period applicable for the waiver associated with this report.

Date	Maximum	Minimum	Average	Count
6-Nov-14	51.4	1.1	26.2	2
10-Nov-14	121.0	121.0	121.0	1
12-Nov-14	126.7	72.0	99.3	2
13-Nov-14	130.9	16.9	76.2	3

 Table 1: Statistics of EIM transfer infeasibilities for PAC East.

 Fifteen-minute market.

Table 2: Statistics of EIM transfer infeasibilities for PAC East.Five-minute market.

Date	Maximum	Minimum	Average	Count
6-Nov-14	65.2	65.2	65.2	1
10-Nov-14	114.3	97.9	106.1	2

CERTIFICATE OF SERVICE

I hereby certify that I have served the foregoing document upon the parties listed on the official service list in the captioned proceedings, in accordance with the requirements of Rule 2010 of the Commission's Rules of Practice and Procedure (18 C.F.R. § 385.2010).

Dated at Folsom, California this 15th day of December, 2014.

<u>(s(Sarah Garcia</u> Sarah Garcia