SWIDLER BERLINII

Michael Kunselman Phone 202.295.8465 Fax 202.424.7643 mnkunselman@swidlaw.com The Washington Harbour 3000 K Street, N.W., Suite 300 Washington, D.C. 20007-5116 Phone 202.424.7500 Fax 202.424.7647

www.swidlaw.com

May 6, 2005

The Honorable Magalie Roman Salas Secretary Federal Energy Regulatory Commission 888 First Street, N.E. Washington, D.C. 20426

Re: Fourth Weekly DMA Report on Market Impacts of Amendment No. 66 Docket No. ER05-718

Dear Secretary Salas:

Pursuant to Paragraph 21 of the Commission's "Order on Tariff Filing" issued in this docket on April 7, 2005, 111 FERC ¶ 61,008 (2005), the California Independent System Operator Corporation ("ISO") respectfully submits an original and fourteen copies of the fourth weekly Report on Market Impacts of Amendment 66, as prepared by the ISO's Department of Market Analysis. Two additional copies of this filing are enclosed to be date-stamped and returned to our messenger. If there are any questions concerning this filing please contact the undersigned.

Respectfully Submitted,

Michael Kunselman

Counsel for the California Independent System Operator Corporation

Certificate of Service

I hereby certify that I have this day served a copy of this document upon all parties listed on the official service list compiled by the Secretary in the above-captioned proceedings, in accordance with the requirements of Rule 2010 of the Commission's Rules of Practice and Procedure (18 C.F.R. § 385.2010).

Dated this 6th day of May, 2005 at Folsom in the State of California.

Gene L. Waas (916) 608-7049



Report on Market Impacts of Amendment 66: "As-Bid" Settlement of Pre-dispatched Inter-tie Bids for Real Time Energy

Prepared by the Department of Market Analysis California Independent System Operator May 5, 2005

Background

In Amendment No. 66, the California Independent System Operator ("CAISO") proposed to modify the CAISO Tariff so that bids for incremental and decremental energy on inter-ties with neighboring control areas that are pre-dispatched by the CAISO are settled under a "pay as bid" rule. With this modification, bids would be paid (or pay the CAISO) their original bid price, rather than the "bid or better" in effect since October 1, 2004. ¹

In its April 7, 2005 order on Amendment No. 66, the Federal Regulatory Energy Commission ("Commission") approved the "pay as bid" settlement rule effective as of March 24 until the earlier of September 30, 2005 or the effective date of a long-term solution filed and accepted by the Commission.² The Commission also ordered the CAISO's Department of Market Analysis ("DMA") to file weekly reports on the market effects of these interim tariff provisions, including "the liquidity and sufficiency of bids at the inter-ties" until the earlier of the effective date of a future tariff change implementing a long-term solution or September 30, 2005.

The following report is submitted by DMA in response to the above directive in the Commission's Order on Amendment 66. As the fourth weekly report submitted following approval of Amendment 66, the report continues to focus on the changes in dispatches and costs in the first month and weeks since the March 24 effective date of Amendment 66, compared to the months and weeks leading up to the change from the "bid or better" to the "as bid" settlement rules on March 24th.³ This report also contains additional information on import quantities and prices before and after Amendment 66.

This fourth weekly report includes additional data for the week of April 16 through April 22.4

Report Findings

Costs Impacts of Amendment No. 66

Figures 1 and 2 summarize total energy pre-dispatched by the CAISO for market clearing versus CAISO system demand for energy, and the costs associated with overlapping (or off-setting) incremental ("inc") and decremental ("dec") bids dispatched to clear the market. Table 1 summarizes these same data by week since implementation of Phase 1B on October 1, 2004. These data show the following with respect to the effectiveness of the Amendment 66 interim solution:

¹ Under the "bid or better" settlement rule, inter-tie bids for incremental energy pre-dispatched by the CAISO prior to each operating hour were paid the higher of their bid price or the *ex post* real time market clearing price. Inter-tie bids for decremental energy pre-dispatched by the CAISO paid the lower of their bid price or the *ex post* real time market clearing price. See Amendment No. 66 Transmittal Letter.

² California Independent System Operator Corporation, 111 FERC ¶ 61,008 (2005) ("Amendment 66 Order").

³ A detailed explanation of the methodology used to calculate costs included in this report was provided in Appendix A of DMA first weekly report submitted pursuant to Amendment 66 on April 15, 2005.
⁴ The 7-day lag between the most recent data in this report and the filing date of this report reflects the time needed for post-operational checks and changes done as part of the CAISO settlement process, as well as time needed to prepare and review the report.

Figure 1. Average Hourly Volume of Bids Pre-Dispatched by the CAISO and Average Daily Costs to CAISO of Market Clearing

(By Week Since Phase1B Implementation)

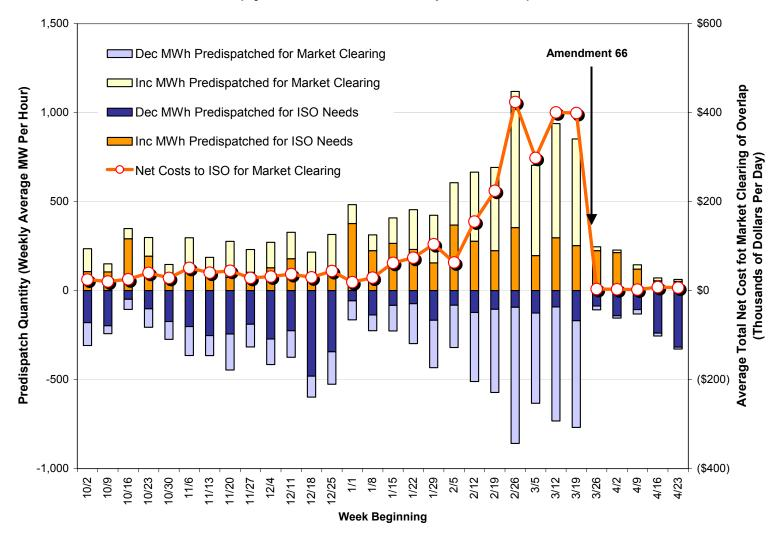


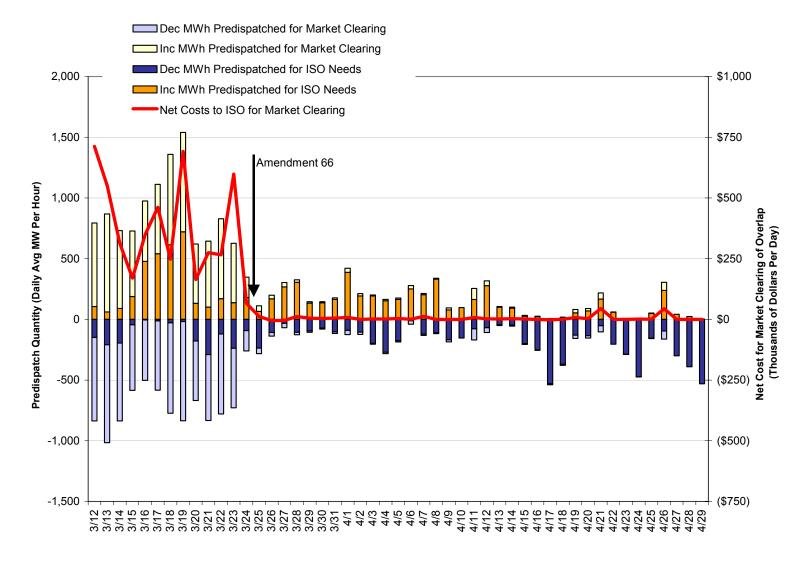
Table 1. Weekly Summary Data (Before and After Amendment 66)

Market Clearing **Net CAISO** Average Daily Net Costs (Average MW/hour) Imbalance (Thousands per Day) Energy (Average MW/hour) Week Inc Dec Inc Dec Market Net ISO Beginning Clearing Energy 10/2/2004 129 -129 106 -180 \$25 (\$690)10/9/2004 45 -45 105 -197 \$20 \$14 57 -57 291 -49 \$326 10/16/2004 \$25 -104 10/23/2004 104 194 -102 \$40 \$177 10/30/2004 100 -100 46 -174 \$28 (\$132)162 -162 135 -202 11/6/2004 \$51 (\$17)11/13/2004 112 -112 75 -253 \$40 (\$130)74 11/20/2004 202 -202 -244 \$44 (\$128)102 11/27/2004 128 -128 -189 \$28 (\$52)12/4/2004 143 -143 128 -273 \$32 (\$127)12/11/2004 149 -149 179 -225 \$37 \$4 -481 12/18/2004 117 -117 99 \$30 (\$332)12/25/2004 182 -182 133 -344 \$44 (\$166)1/1/2005 107 -107 376 -58 \$19 \$467 88 -88 224 -137 \$29 \$162 1/8/2005 1/15/2005 144 -144 265 -83 \$62 \$261 224 -224 231 -74 \$74 \$198 1/22/2005 -267 -167 \$104 \$40 1/29/2005 267 156 2/5/2005 238 -238 368 -82 \$63 \$385 2/12/2005 388 -388 278 -123 \$155 \$246 2/19/2005 468 -468 224 -105 \$224 \$216 765 -765 353 -94 \$424 \$419 2/26/2005 3/5/2005 508 -508 196 -126\$298 \$143 641 -641 297 -92 \$400 3/12/2005 \$375 599 -599 253 -169 \$399 \$190 3/19/2005* Change from "Bid or Better" to "As-Bid" Settlement 3/26/2005 -22 \$211 22 224 -87 -14 4/2/2005 14 214 -141 \$159 25 -25 120 -107 4/9/2005 \$76 4/16/2005 16 -16 55 -239 (\$137)4/23/2005 11 -11 52 -318 (\$204)

^{*} Average for the week beginning 3/19/05 includes data for 3/19 - 3/23 only. Data for 3/24 - 3/25 is excluded from the weekly average since during these two days Amendment 66 was in effect.

Figure 2. Average Hourly Volume of Bids Pre-Dispatched by the CAISO and Average Daily Costs to CAISO of Market Clearing

(By Day, Before and After Amendment 66)



- The amount of "overlapping" inc and dec bids cleared by the CAISO dropped dramatically as soon as the CAISO moved from the "bid or better" settlement rule to the "as bid" settlement rule. In the five weeks since the effective date of Amendment 66, an average of only about 17 MW of off-setting inc and dec bids have been pre-dispatched each hour, as opposed to an average of about 600 MW per hour in the month prior to implementation of Amendment 66. During the week of April 23-30, an average of only about 11 MW of off-setting inc and dec bids have been pre-dispatched each hour.
- Costs the CAISO associated with "clearing the market" by dispatching all "overlapping" inc and dec bids (beyond CAISO system demand) have been essentially eliminated under the "as bid" settlement rule, because revenues received by the CAISO for dec bids pre-dispatched to clear the market meet or exceed payments for off-setting inc bids pre-dispatched to clear the market.⁵ As noted in the CAISO Amendment 66 tariff filing, the costs attributable to clearing of overlapping (or off-setting) inc and dec bids averaged about \$400,000 per day in the month prior to Amendment 66. Thus, savings from Amendment 66 may be estimated at about \$400,000 per day.

Figure 3 summarizes the total cost of net incremental energy purchased by the CAISO for CAISO system needs (i.e. net energy pre-dispatched when the sum of all pre-dispatched bids was positive, indicating the CAISO was a net purchaser of imbalance energy in the pre-dispatch process). Figure 4 summarizes the total cost of net decremental energy purchased by the CAISO for CAISO system needs (i.e. net energy pre-dispatched when the sum of all predispatched bids was negative, indicating the CAISO was a net seller of imbalance energy in the pre-dispatch process). In order to compare the net price paid and received for net incremental and decremental energy by the CAISO from inter-tie bids to prices outside and inside of the CAISO system, the value of the incremental and decremental energy pre-dispatched by the CAISO was also calculated based on a bilateral price index for hourly spot market transactions (Powerdex Weekly Subscription Service) and at the CAISO's real time ex-post prices. As shown in Figures 3 and 4, in the weeks leading up to the approval of Amendment 66, the costs associated with clearing the market significantly increased the degree to which the CAISO "bought high and sold low" relative to reported bilateral prices in the regional hourly spot markets. However, as displayed in Figures 3 and 4, in the two weeks since implementation of Amendment 66, prices paid by the CAISO for net incremental energy and received by the CAISO for net decremental energy have tracked more closely the average reported bilateral prices in the regional hourly spot markets.

⁵ After the change to the "as-bid" settlement rule, minor net costs from market clearing result from the fact that the methodology used to calculate net costs based on the total overall average price for all inc and dec energy pre-dispatched in hour. Thus, when incremental energy exceeds decremental energy pre-dispatched, the weighted average price per MWh of incremental energy may exceed the weighted average price of all decremental bids pre-dispatched. In practice, market clearing would be revenue neutral or produce small positive net revenue. However, due to the very small volume of off-setting inc and dec bids pre-dispatched under the "as-bid" rule (i.e. 16 MW per our) any net revenues from clearing the market on an "as-bid" basis would be minimal.

⁶ The bulk of these savings would reduce charges to Load Serving Entities ("LSEs") within the ISO, since uplift charges are allocated to Schedule Coordinators ("SCs") based on a combination of negative uninstructed deviations and total load.

Figure 3. Total Net Cost of Incremental Energy Pre-dispatched for CAISO System Demand

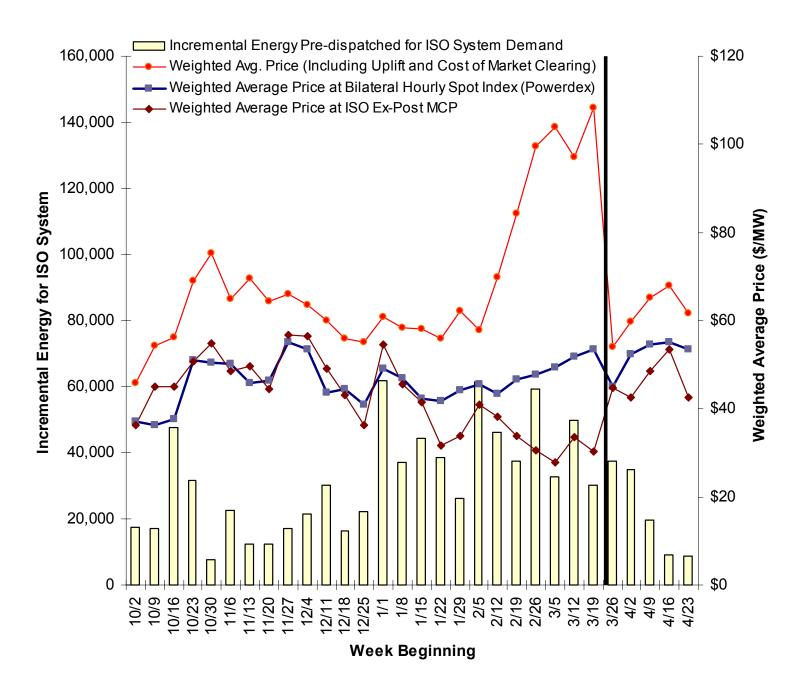
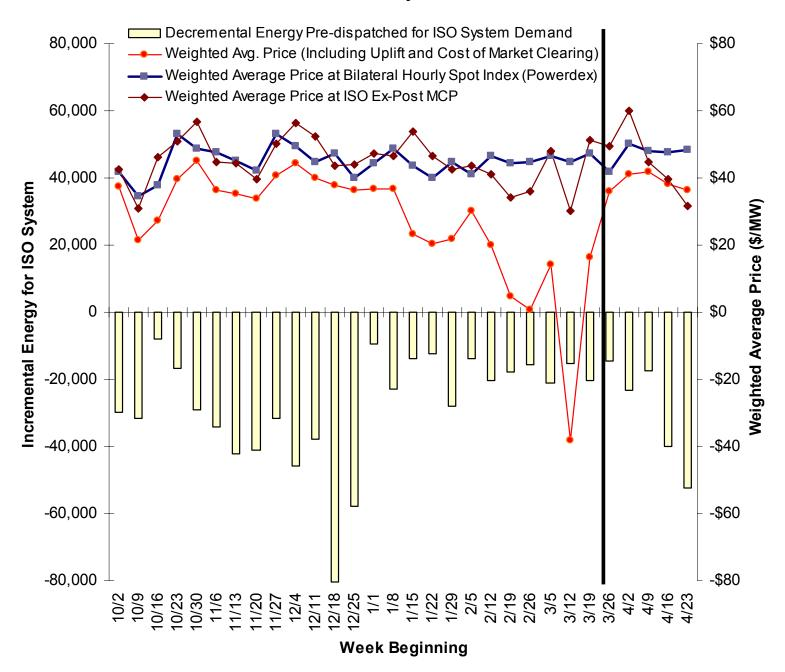


Figure 4. Total Net Cost of Decremental Energy Pre-dispatched for CAISO System Demand



As shown in Figure 3, during hours when the CAISO was a net purchaser of energy on the interties, the net price ultimately paid by the CAISO for pre-dispatched incremental energy used to meet CAISO system demand (including costs associated with inc and dec bids pre-dispatched to clear the market) has consistently exceeded the price of energy reported in bilateral hourly spot markets (see Figure 3). In the four weeks prior to approval of Amendment 66, the net price ultimately paid by the CAISO for net incremental energy purchased for CAISO system demand increased to an average of \$100/MWh, compared to an average reported bilateral price of \$50/MWh. However, in the five weeks since implementation of Amendment 66, the net price paid by the CAISO for net incremental energy has been much closer to prices reported for the bilateral hourly spot markets. During the week of April 24-30, the net price ultimately paid by the CAISO for net incremental energy purchased for <u>CA</u>ISO system demand averaged \$62/MWh, compared to a weighted average reported bilateral price of \$53/MWh and a weighted average at the ex post price in the CAISO's real time energy market of \$42/MWh.

Similarly, as shown in Figure 4, during hours when the CAISO was a net seller of energy on the inter-ties, the net price ultimately received by the CAISO for pre-dispatched decremental energy used to meet CAISO system demand (including costs associated with inc and dec bids pre-dispatched to clear the market) has consistently been lower than the price of energy reported in bilateral hourly spot markets (see Figure 4). Again, however, in the five weeks since implementation of Amendment 66, the net price ultimately received by the CAISO for net decremental energy has increased and has been much closer to prices reported in bilateral spot markets for hourly energy. During the week of April 24-30, the net price for net decremental energy pre-dispatched as a result of CAISO system conditions averaged \$36/MWh, compared to a weighted average price of \$48/MWh at the reported price for hourly spot market transactions in bilateral markets during these hours. The weighed average price of this decremental energy pre-dispatched by the CAISO calculated at the ex post price in the CAISO's real time was about \$31/MWh.

Inter-tie Bid Sufficiency and Liquidity

Figure 5 shows the daily total volumes of incremental and decremental inter-tie bids during the period March 1 to April 29, 2005, categorized by bid price levels, excluding off-setting inc and dec bids pre-dispatched due to price overlap. These off-setting bids are excluded from these data since these bids are not actually available to meet <u>CAISO</u> system demand, as they are, in effect, netted from the actual supply of bids available to meet <u>CAISO</u> imbalance energy needs through the market clearing process incorporated in the RTMA software. It should be noted that data in previous reports did not exclude these off-setting bids, as this is a refinement that has been done as part of DMA's ongoing analysis of the impact of Amendment 66 on inter-tie bid sufficiency and liquidity. Figure 6 shows these same bid data, but highlights the average hourly volume of net incremental bids submitted during weekdays on a weekly basis.

As shown in Figures 5 and 6, there volume of inter-tie bids received by the <u>CAISO</u> dropped slightly immediately after implementation of Amendment 66, but has subsequently increased to a level approximately equal to or greater than the level in the week prior to Amendment 66.

DMA will be monitoring and analyzing the issues of inter-tie bid sufficiency and liquidity over a longer-term basis, and will include the results of this analysis in future weekly reports.

Figure 5. Inter-tie Bid Quantities and Prices (Excluding off-setting Inc and Dec bids pre-dispatched due to price overlap)

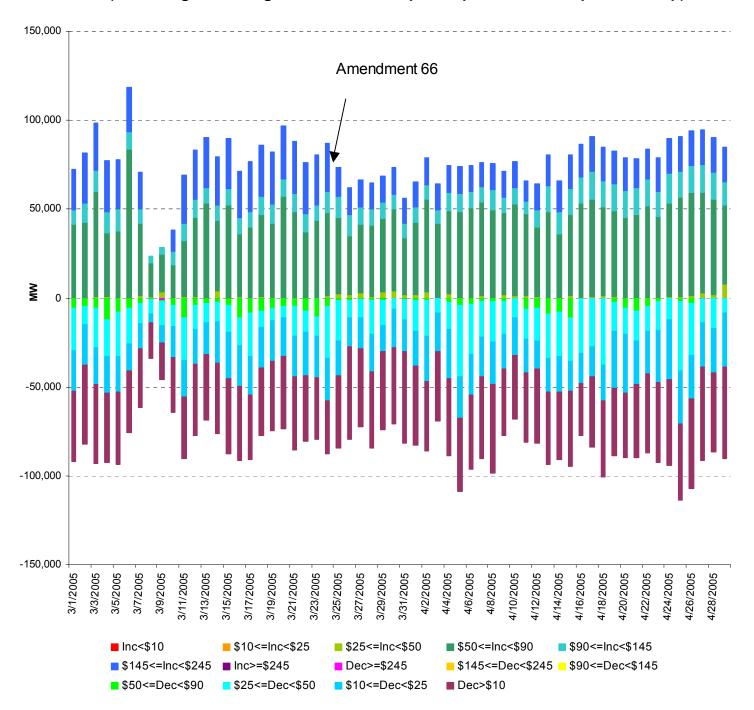


Figure 6. Inter-Tie Bid Quantities and Prices for Incremental Energy

Excluding off-setting Inc and Dec bids pre-dispatched due to price overlap

Hourly Averages, Weekdays Only

