

January 18, 2019

The Honorable Kimberly D. Bose Secretary Federal Energy Regulatory Commission 888 First Street, NE Washington, DC 20426

California Independent System Operator Corporation Re: Docket: ER15-2565-**Energy Imbalance Market Special Report – Transition Period –** September 2018 for Powerex Corp.

Dear Secretary Bose:

The Department of Market Monitoring (DMM) hereby submits its Energy Imbalance Market (EIM) special report on the transition period of Powerex Corp. (PWRX) during its first six months of participation in the EIM for September 2018. PWRX entered the EIM on April 4, 2018.

Please contact the undersigned directly with any questions or concerns regarding the foregoing.

Respectfully submitted,

By: /s/ Eric Hildebrandt

Eric Hildebrandt **Director of Market Monitoring** California Independent System **Operator Corporation** 250 Outcropping Way Folsom, CA 95630

Tel: (916) 608-7123 Fax: (916) 608-7222 ehildebrandt@caiso.com



California ISO

Report on energy imbalance market issues and performance:

Powerex for September 2018

January 16, 2019

Prepared by: Department of Market Monitoring

Executive summary

Pursuant to the Commission's October 29, 2015 Order on the ISO's energy imbalance market (EIM), the ISO filed a report on October 30, 2018 covering the period from September 1 through October 3, 2018 (September report) for the Powerex area in the energy imbalance market. This report provides a review by the Department of Market Monitoring (DMM) of energy imbalance market performance in the Powerex area during the period covered in the ISO's September report. This is the final report for the transition period and the data referred to for the month of September includes three additional days in October, completing the transition period on October 3, 2018. Key findings in this report include the following:

- In the Powerex area, prices averaged about \$26/MWh in the 15-minute market and about \$25/MWh in the 5-minute market.
- During September, there were no valid power balance constraint relaxations in either the 15-minte or 5-minute markets for Powerex. Therefore, prices with or without transition period pricing were identical.
- Powerex failed the sufficiency test in the upward direction during only 1 hour. In the downwards direction, they did not fail the sufficiency test.
- DMM reviewed the results and conclusions in the ISO's September report and found that the results
 are consistent with those reported in this document.

Section 1 of this report provides a description of prices and power balance constraint relaxations, section 2 discusses the flexible ramping sufficiency test.

-

The ISO's September 2018 Report was filed at FERC and posted on the ISO website on October 30, 2018, http://www.caiso.com/Documents/Oct30-2018-EIMTransitionPeriodInformationalReport-PowerexCanadianEIMEntity-Sep2018-ER15-2565.pdf

1 Energy imbalance market prices

Figure 1.1 and Figure 1.2 show hourly average 15-minute and 5-minute prices during September for Powerex, PacifiCorp West, and Pacific Gas and Electric (PG&E), as well as the bilateral prices DMM used as an additional benchmark for energy imbalance market prices. The bilateral price benchmark for Powerex is composed of energy prices at the Mid-Columbia hub published by ICE.

Prices in Powerex were mostly lower than prices in the ISO because of limited transmission to the ISO. This resulted in local resources setting the price in a combined Powerex, Portland General Electric, Puget Sound Energy and PacifiCorp West region during many intervals, instead of prices reflecting the overall system price. In the Powerex area, prices averaged about \$26/MWh in the 15-minute market and about \$25/MWh in the 5-minute market during the month of September. During the majority of intervals in September, real-time prices in Powerex and PacifiCorp West were similar.

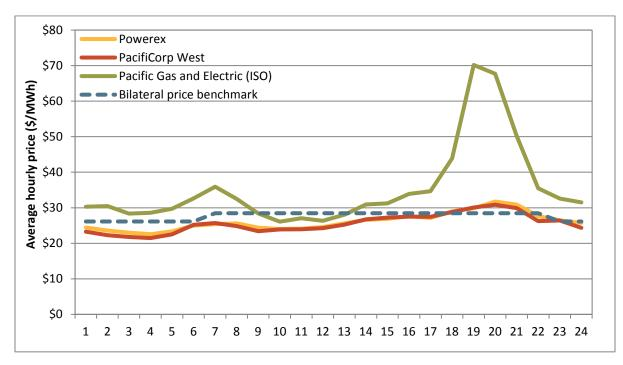


Figure 1.1 Average hourly 15-minute price (September 1 to October 3, 2018)

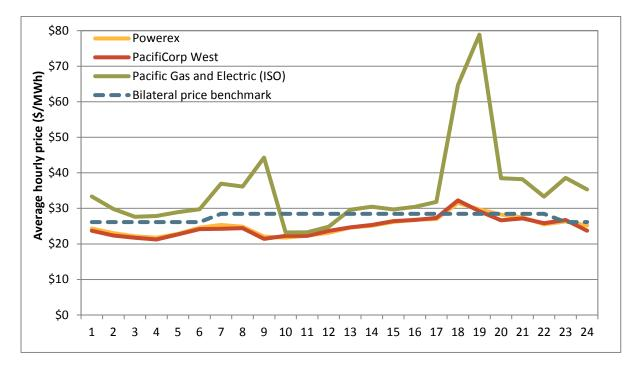


Figure 1.2 Average hourly 5-minute price (September 1 to October 3, 2018)

All power balance constraint relaxations that would have occurred in September would have been subject to the six-month transition period pricing that expires in October 2018. The transition period pricing mechanism sets prices at the highest cost supply bid dispatched to meet demand rather than at the \$1,000/MWh penalty parameter while relaxing the constraint for shortages, or the -\$155/MWh penalty parameter while relaxing the constraint for excess energy.² Between September 1 and October 3, there were no valid power balance constraint relaxations in either the 15-minte or 5-minute markets for Powerex. Therefore, prices with or without transition period pricing were identical.

Figure 1.5 and Figure 1.6 show the average weekly prices in the 15-minute market and 5-minute market with and without the special transition period pricing provisions applied to mitigate prices.³ These figures also include the average bilateral price benchmark for comparison to Powerex prices, depicted by the dashed blue lines. Again, due to no valid power balance constraints during September, transition period pricing had no effect on prices.

² When transition period pricing provisions are triggered by relaxation of the power balance constraint, any shadow price associated with the flexible ramping product is set to \$0/MWh to allow the market software to use the last economic bid dispatched.

³ A detailed description of the methodology used to calculate these counterfactual prices that would result without transition period pricing was provided on p. 7 of the January 2017 report for Arizona Public Service from DMM:

http://www.caiso.com/Documents/May1 2017 Department MarketMonitoring EIMTransitionPeriodReport ArizonaPublicS ervice Jan2017 ER15-2565.pdf.

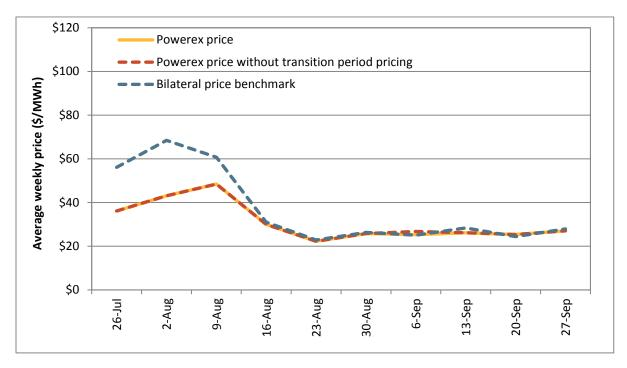
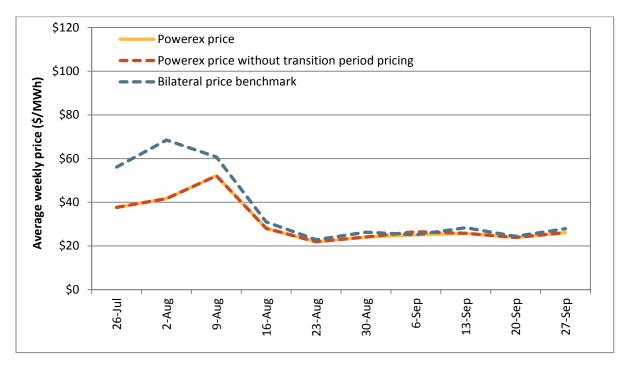


Figure 1.3 Average prices by week – Powerex (15-minute market)





2 Flexible ramping sufficiency test

The flexible ramping sufficiency test ensures that each balancing area has enough ramping resources over each hour to meet expected upward and downward ramping needs. The test is designed to ensure that each energy imbalance market area has sufficient ramping capacity to meet real-time market requirements without relying on transfers from other balancing areas.

When the energy imbalance market was initially implemented there was an upward ramping sufficiency test. In November 2016, the ISO implemented an additional downward ramping sufficiency test in the market with the introduction of the flexible ramping product, which replaced the flexible ramping constraint. If an area fails the upward sufficiency test, energy imbalance market imports cannot be increased.⁴ Similarly, if an area fails the downward sufficiency test, exports cannot be increased. In addition to the sufficiency test, each area is also subject to a capacity test. If an area fails the capacity test, then the flexible ramping sufficiency test automatically fails as a result.⁵

Limiting transfers can impact the frequency of power balance constraint relaxations and, thus, price separation across balancing areas. Constraining transfer capability may also impact the efficiency of the energy imbalance market by limiting transfers into and out of a balancing area that could potentially provide benefits to other balancing areas.

Figure 3.1 shows the frequency that Powerex failed the sufficiency test in the upward or downward direction. As shown in Figure 3.1, Powerex failed the sufficiency test in either direction infrequently, during only 1 hour in the upwards direction and no failures in the downward direction.

-

⁴ Business Practice Manual for the Energy Imbalance Market, August 30, 2016, p. 45-52: https://bpmcm.caiso.com/BPM%20Document%20Library/Energy%20Imbalance%20Market/BPM for Energy%20Imbalance% 20Market V6 clean.docx.

⁵ Business Practice Manual for the Energy Imbalance Market, August 30, 2016, p. 45.

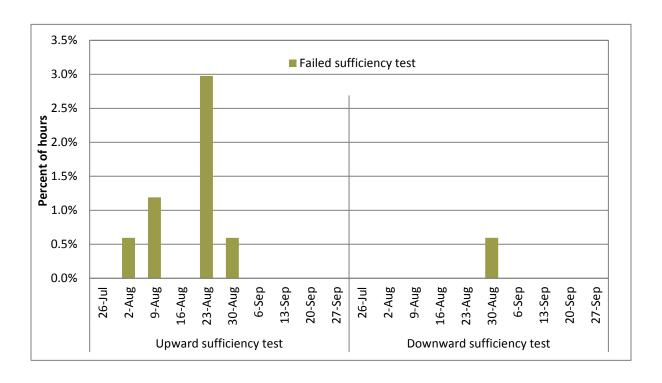


Figure 3.1 Powerex flexible ramping sufficiency test results

CERTIFICATE OF SERVICE

I certify that I have served the foregoing document upon the parties listed on the official service list in the captioned proceedings, in accordance with the requirements of Rule 2010 of the Commission's Rules of Practice and Procedure (18 C.F.R. § 385.2010).

Dated at Folsom, California, on this 18th day of January, 2019.

<u>Isl Grace Clark</u>
Grace Clark