


Briefing on market performance

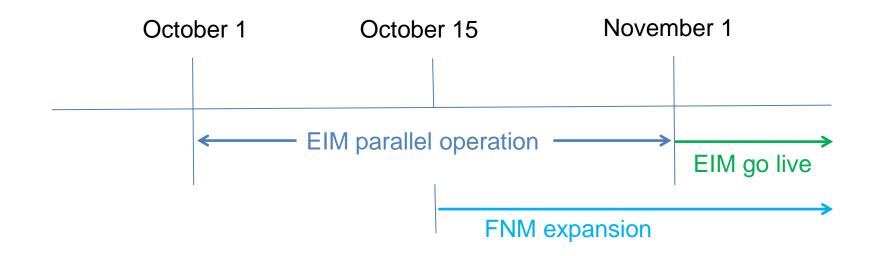
Nan Liu Manager, Market Development and Analysis

Board of Governors General Session December 17-18, 2014



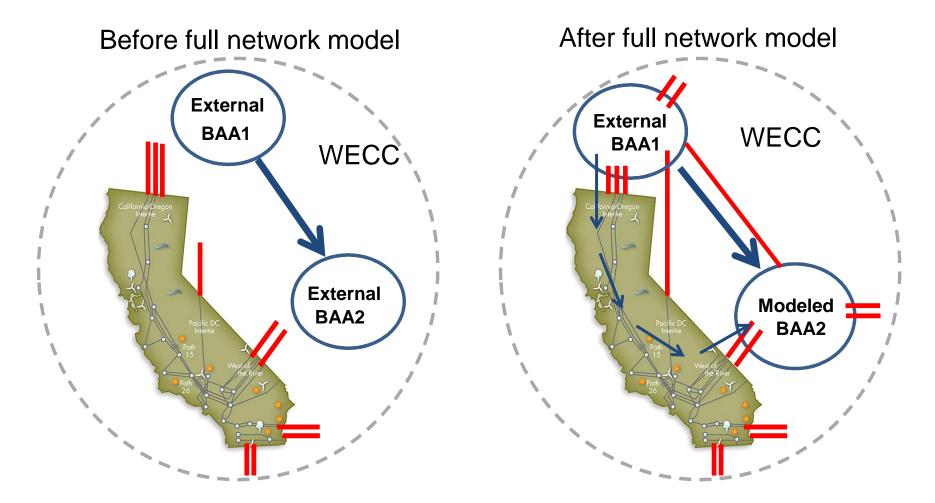
Update on full network model expansion and energy imbalance market

- Full network model (FNM) expansion was implemented on October 15.
- PacifiCorp energy imbalance market (EIM) launched on November 1.





Full network model expansion accounts for flows caused by external balancing areas activity





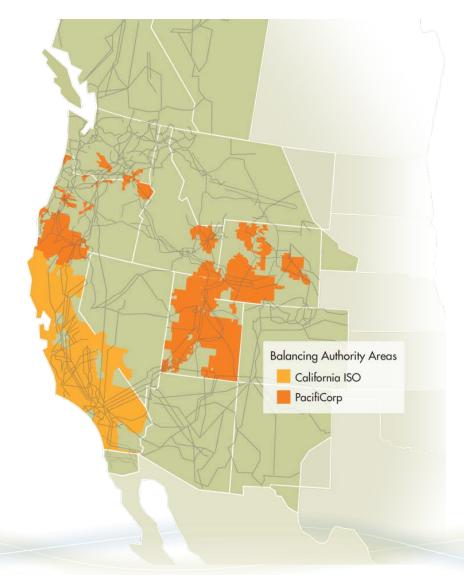
The accuracy metric indicates improved flow modelling with implementation of the full network model.

FNM Accuracy Metric

βcenario 1	ISO models external unscheduled flow impacts in		
Scenario 2	ISO does not model external unscheduled flow im		
Description of metric	<u>http://www.caiso.com/Documents/FullNetworkN</u>	lodelExpansion_Pre-ImplementationAnalysis.pd	f
'3 - week Rolling Cumulative			
Date	Scenario 1*	Scenario 2*	PASS/FAII
	Σ DaExUSFtie,hour - ActExUSFtie,hour	Σ 0 - ActExUSFtie,hour	
11/4/2014	1,671,900	1,790,739	PASS
11/5/2014	1,723,446	1,841,068	PASS
11/6/2014	1,752,605	1,917,699	PASS
11/7/2014		- Seenerie 2	PASS
11/8/2014	<u>Scenario 1</u>	<u>Scenario 2</u>	PASS
11/9/2014		-	PASS
11/10/2014		-	PASS
11/11/2014	ISO models	ISO does not	PASS PASS
11/12/2014			PASS
11/13/2014 11/14/2014	external	– model external	PASS
11/14/2014			PASS
11/15/2014	—— unscheduled flow –	– unscheduled flow –	PASS
11/17/2014			PASS
11/18/2014	——— impacts in the	impacts in the -	PASS
11/19/2014	day abaad	_ day-ahead	PASS
11/20/2014	day-ahead	- uay-aneau	PASS
11/21/2014		-	PASS
11/22/2014			PASS
11/23/2014	1,552,095	1,843,055	PASS
11/24/2014	1,543,089	1,839,606	PASS
11/25/2014	1,561,754	1,870,504	PASS
11/26/2014	1,552,618	1,867,605	PASS
11/27/2014	1,513,909	1,821,015	PASS
11/28/2014	1,479,564	1,782,455	PASS
11/29/2014	1,464,396	1,768,638	PASS
11/30/2014	1,460,660	1,765,958	PASS



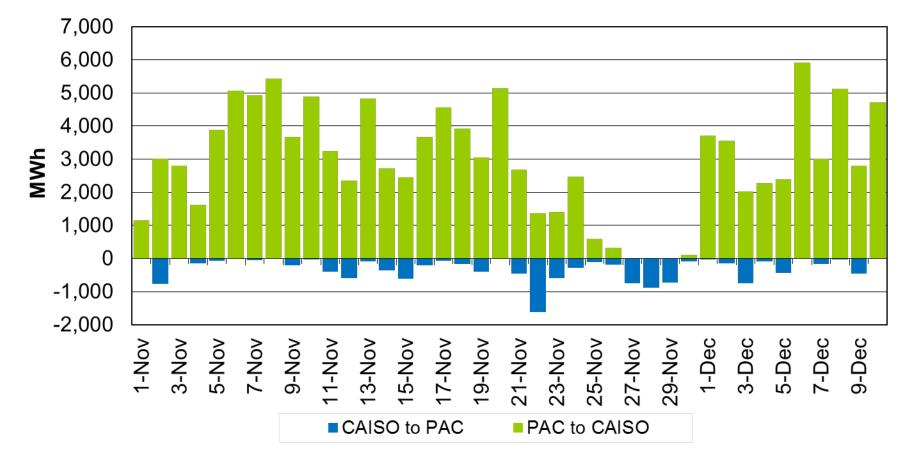
Energy imbalance market extends real-time market functions to the Western Interconnection.





15-minute transfers between PacifiCorp and ISO



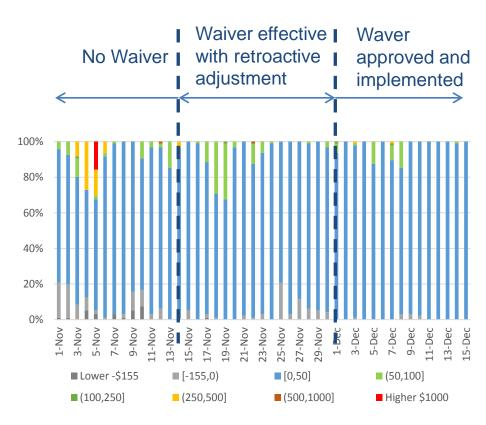




15-Minute price frequency in PACE and PACW

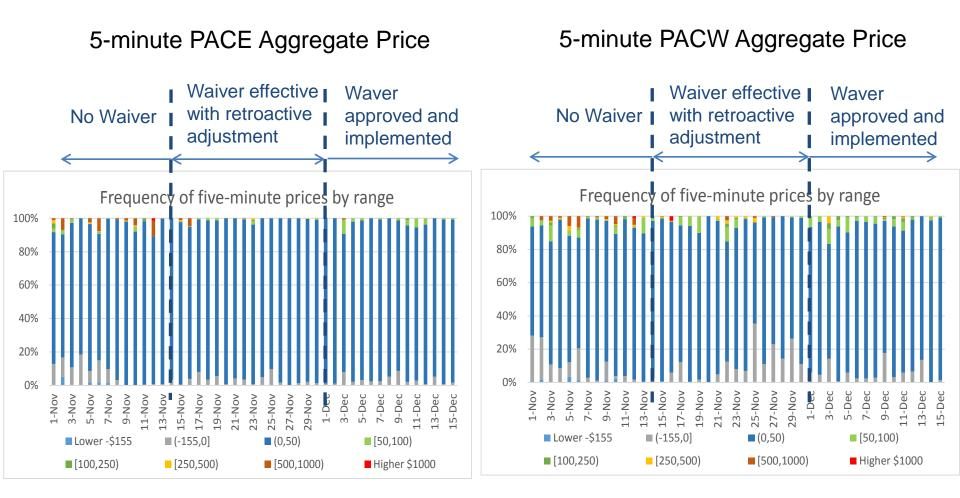
15-minute PACE Aggregate Price Waiver effective Waver with retroactive No Waiver approved and adjustment implemented 100% 80% 60% 40% 20% 0% 1-Nov 5-Nov 7-Nov 9-Nov 11-Nov 13-Nov 15-Nov 19-Nov 21-Nov 23-Nov 25-Nov 27-Nov 29-Nov 1-Dec 3-Dec 5-Dec 7-Dec 9-Dec 11-Dec 15-Dec 3-Nov 17-Nov 13-Dec Lower -\$155 ■ [-155,0) [0,50] (50,100] (100,250] [250,500] (500,1000] Higher \$1000

15-minute PACW Aggregate Price





5-Minute price frequency in PACE and PACW





Energy imbalance market deployment update

- EIM dispatching participating resources as designed to balance real-time supply/demand across the EIM areas.
- Optimized transfers benefiting both supply and demand.
- Experienced some transitional data transfer, software issues and process learning.
- Tuning new business practices to enhance information flow between operations and market inputs.
- ISO will track EIM regional benefits and provide quarterly reports to stakeholders

