

# Today's Outlook: Resource Adequacy Capacity Trends

Review and Q&A

August 24, 2021

Updated 8/23/2021

The information contained in these materials is provided for general information only and does not constitute legal or regulatory advice. The ultimate responsibility for complying with the ISO FERC Tariff and other applicable laws, rules or regulations lies with you. In no event shall the ISO or its employees be liable to you or anyone else for any decision made or action taken in reliance on the information in these materials.

# Agenda

## We will cover the following:

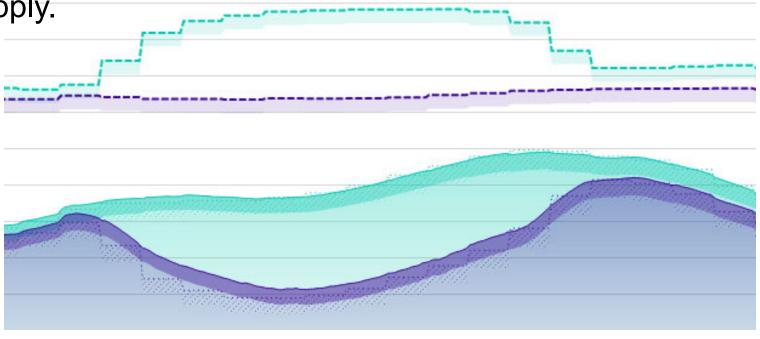
- New sub navigation
- Resource Adequacy Trend
- 7-Day Resource Adequacy Trend
- Q&A
- Wrap Up





## Why the change?

The intent of the new graphs are to provide a fuller picture of contracted capacity on the system. When demand rises above that capacity, we rely on the market for added supply.



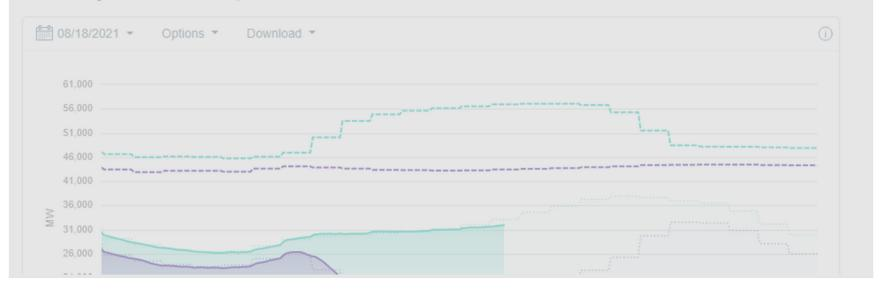


## New sub navigation



## Resource adequacy capacity trend

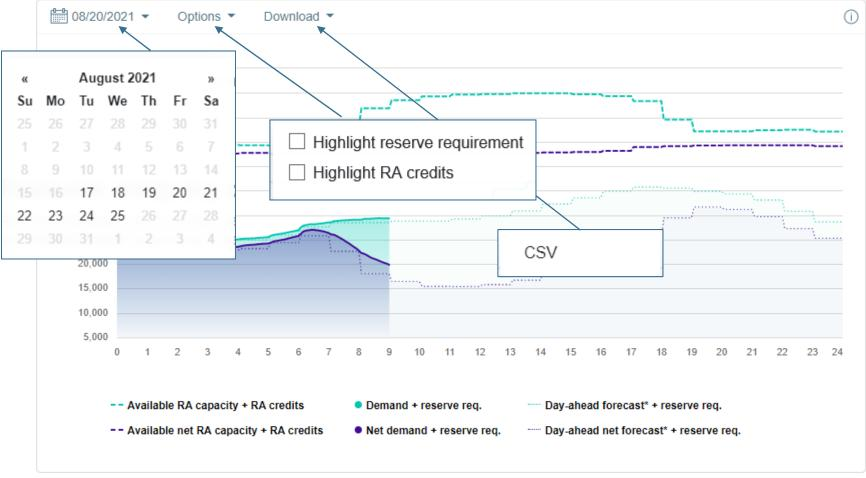
Resource adequacy (RA) is energy designated by the state to be bid into the market for the reliable operation of the power grid. Any energy needed over that designated amount has to be procured in the real-time market.





### Resource adequacy capacity trend

Resource adequacy (RA) is energy designated by the state to be bid into the market for the reliable operation of the power grid, minus the impacts of outage derates. Any energy needed over that designated amount has to be procured in the real-time market.



\*Note: Values for the 7<sup>th</sup> day of the day-ahead forecasts will complete by 9:30 PT.



# All graphs include an information icon in the top right corner

#### Resource adequacy capacity trend

Resource adequacy (RA) is energy designated by the state to be bid into the market for the reliable operation of the power grid, minus the impacts of outage derates. Any energy needed over that designated amount has to be procured in the real-time market.



\*Note: Values for the 7<sup>th</sup> day of the day-ahead forecasts will complete by 9:30 PT.

### Resource adequacy (RA)

This graph helps assess upcoming grid conditions by comparing the forecasted amount of energy demand compared to the amount contracted under the state's RA program.



## Available RA capacity 1-HOUR INTERVAL

RA is energy designated by the state to be bid into the market for the reliable operation of the power grid, minus the impacts of outage derates.



## Available net RA capacity 1-HOUR INTERVAL

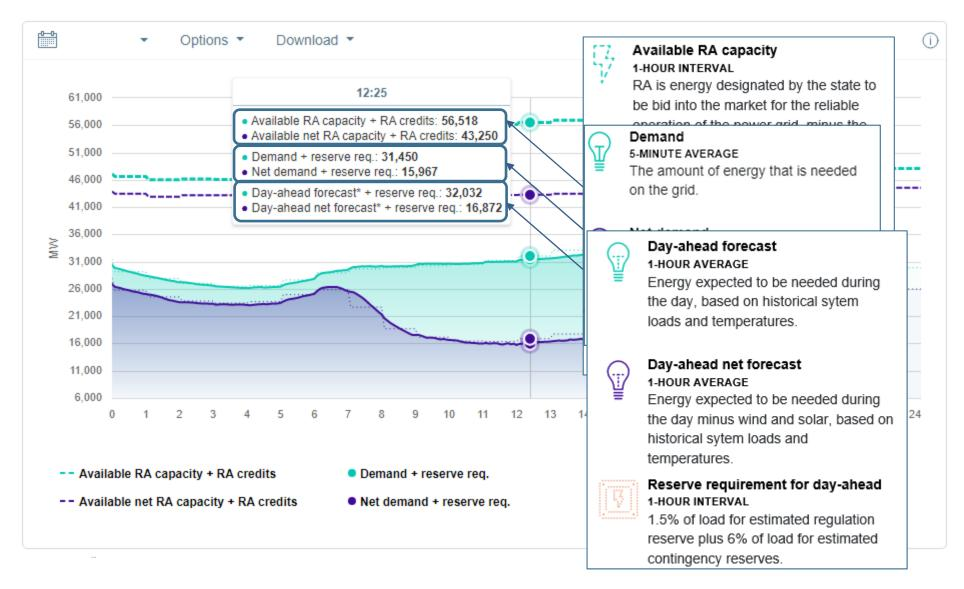
RA capacity minus energy from wind and solar RA resources.



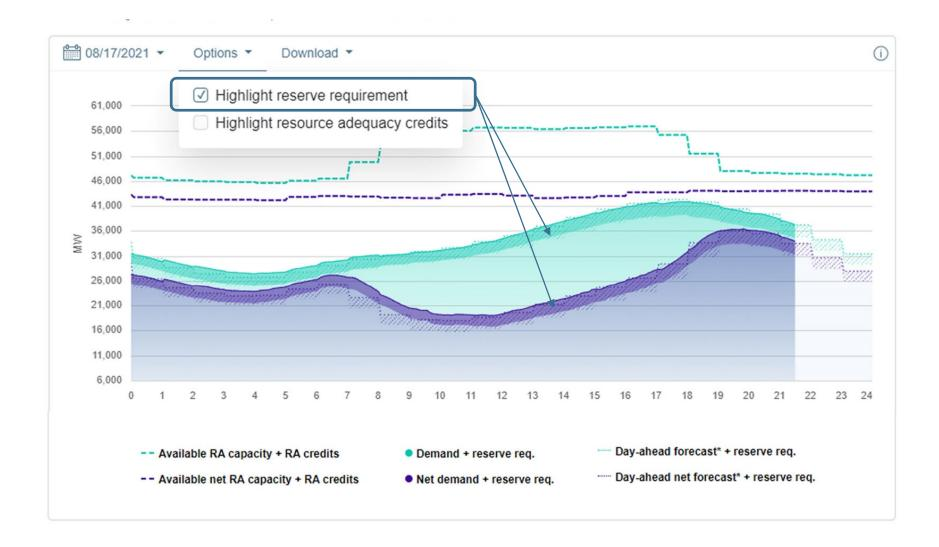
#### RA credits

Local regulatory authority credits against the RA obligation for its load serving entities.

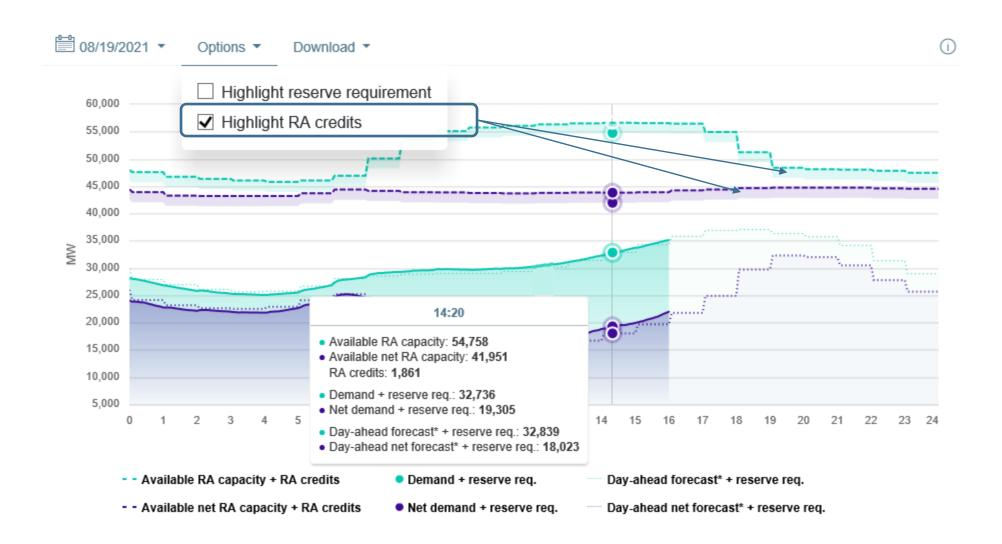




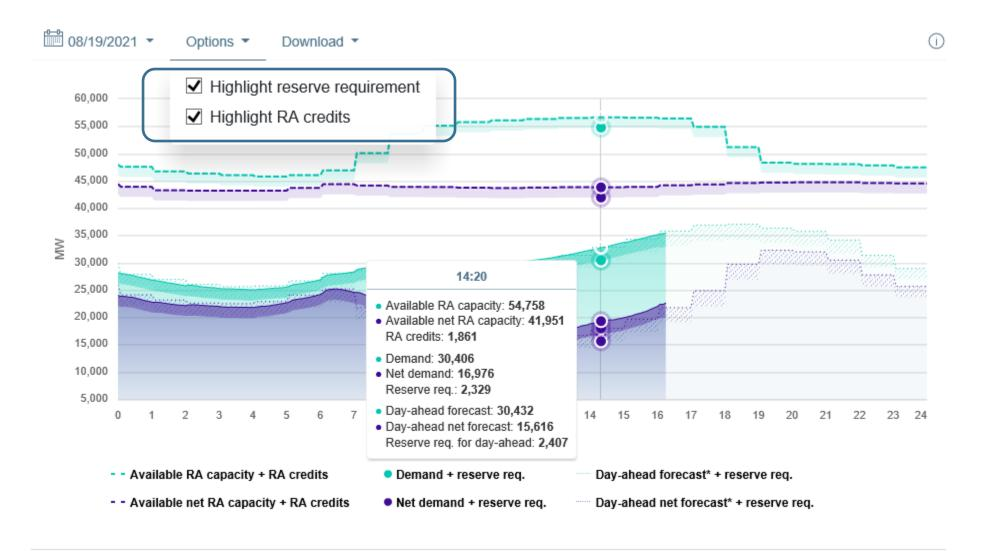












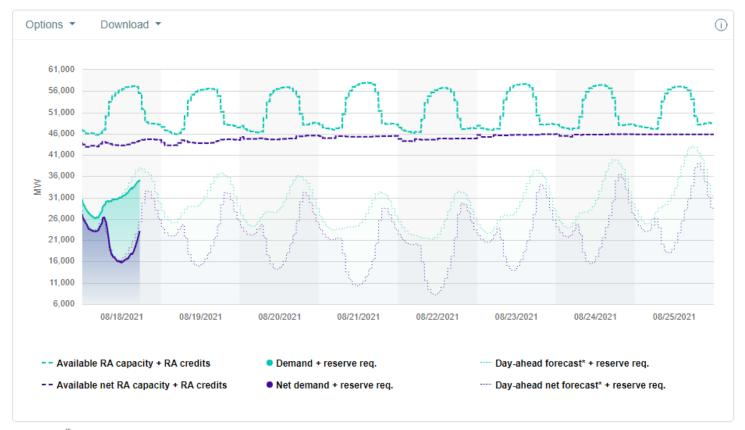
'Note: Values for the 7th day of the day-ahead forecasts will complete by 9:30 PT.





### 7-day resource adequacy capacity trend

Resource adequacy capacity forecast for the next 7 days, in megawatts, compared to demand forecast plus reserve requirements.



\*Note: The 7<sup>th</sup> day of the day-ahead forecasts will not be complete till 9:30 PT.



# Q&A





For more detailed information on anything presented, please visit our website at:
<a href="https://www.caiso.com">www.caiso.com</a>

Or send an email to: CustomerReadiness@caiso.com

