California Independent System Operator Corporation



June 6, 2023

The Honorable Kimberly D. Bose Secretary Federal Energy Regulatory Commission 888 First Street, NE Washington, DC 20426

Re: California Independent System Operator Corporation Docket: ER15-2565-____ Independent Assessment by the Department of Market Monitoring April 2023 Western Energy Imbalance Market Transition Period Report for Western Area Power Administration - Desert Southwest Region

Dear Secretary Bose:

The Department of Market Monitoring (DMM) hereby submits its independent assessment on the transition period of Western Area Power Administration - Desert Southwest Region (WALC) during its first six months of participation in the Western Energy Imbalance Market (WEIM) for April 2023, as WALC joined the WEIM on April 5, 2023.

Please contact the undersigned directly with any questions or concerns regarding the foregoing.

Respectfully submitted,

By: /s/ Eric Hildebrandt

Eric Hildebrandt Director of Market Monitoring California Independent System Operator Corporation 250 Outcropping Way Folsom, CA 95630 Tel: (916) 608-7123 Fax: (916) 608-7222 ehildebrandt@caiso.com

California Independent System Operator Corporation



California ISO

Report on Western Energy Imbalance Market issues and performance: Western Area Power Administration - Desert Southwest Region for April 2023

June 6, 2023

Prepared by: Department of Market Monitoring

Executive summary

Pursuant to the Commission's October 29, 2015 Order on the CAISO's Western Energy Imbalance Market (WEIM), the California ISO (CAISO) filed a report on May 24, 2023 covering the period from April 5 through April 30, 2023 (April report) for Western Area Power Administration - Desert Southwest Region (WALC) in the Western Energy Imbalance Market.¹ WALC joined the WEIM on April 5, 2023, and the transition period will apply to the WALC balancing authority area (BAA) until September 30, 2023.²

This report provides a review by the Department of Market Monitoring (DMM) of Western Energy Imbalance Market performance for the WALC balancing authority area during the period covered in the CAISO's April report. This is the first report for the transition period of the WALC balancing authority area. Key findings in this report include the following:

- Prices in the WALC area tracked similarly with prices in the East WEIM region, and above prices at the Pacific Gas and Electric (PG&E) default aggregation point within the CAISO.
- The WALC balancing authority area failed the flexible ramping sufficiency test 99 times in the upward direction and 71 times in the downward direction in April. Additionally, WALC failed the bid range capacity test 86 times in the upward direction and 6 times in the downward direction during the month.
- There were 55 valid under-supply infeasibilities in the 5-minute market and 62 in the 15-minute market.
- Transition period pricing decreased WALC area prices by \$21.98/MWh and \$6.60/MWh in the 15minute and 5-minute markets, respectively.

Section 1 of this report provides a description of prices and power balance constraint relaxations and Section 2 discusses the flexible ramping sufficiency and bid range capacity tests.

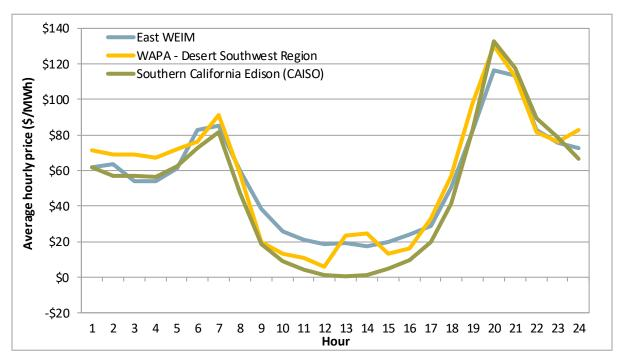
¹ The CAISO's April 2023 Report was filed at FERC and posted on the CAISO website on May 24, 2023: <u>http://www.caiso.com/Documents/May24-2023-Apr2023WEIMTransitionPeriodReport-AvangridRenewables-ER15-2565.pdf</u>

² This follows from the application of CAISO Tariff section 27(b)(1), which refers to a number of months rather than a number of days.

1 Western Energy Imbalance Market prices

Figure 1.1 and Figure 1.2 show hourly average 15-minute and 5-minute prices during April for WALC compared with prices in the CAISO at the Southern California Edison (SCE) default load aggregation point and the average East WEIM regional prices.³

Average prices in the Western Area Power Administration - Desert Southwest Region area tracked similarly to prices in the North WEIM region, and above prices at the Southern California Edison (SCE) default aggregation point within the CAISO. For the month, WALC prices averaged \$57.28/MWh in the 15-minute market and \$40.33/MWh in the 5-minute market.





³ The East WEIM region includes Arizona Public Service, NorthWestern Energy, Idaho Power Company, PacifiCorp East, Tucson Electric Power, Nevada Energy, Public Service Company of New Mexico, and Salt River Project.

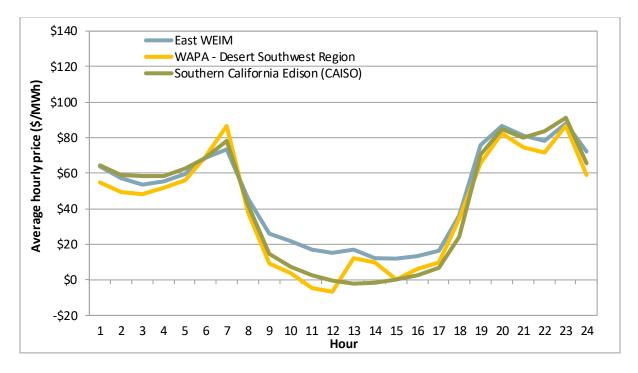


Figure 1.2 Average hourly 5-minute price (April 2023)

All power balance constraint relaxations that occurred in April were subject to the six-month transition period pricing that expires on October 1, 2023.² The transition period pricing mechanism sets prices at the highest cost supply bid dispatched to meet demand rather than at the \$1,000/MWh penalty parameter while relaxing the constraint for shortages, or the -\$155/MWh penalty parameter while relaxing the constraint for excess energy.⁴⁵ Power balance constraint relaxations can be grouped in the following categories:

- Valid under-supply infeasibility (power balance constraint shortage). These occurred when the power balance constraint was relaxed because load exceeded available generation. The CAISO validated that CAISO software was working appropriately during these instances.
- Valid over-supply infeasibility (power balance constraint excess). These occurred when the power balance constraint was relaxed because generation exceeded load. The CAISO validated that CAISO software was working appropriately during these instances.
- Load conformance limiter would have resolved infeasibility. The load conformance limiter automatically reduces the size of an operator load adjustment and sets prices at the last economic

⁴ When transition period pricing provisions are triggered by relaxation of the power balance constraint, any shadow price associated with the flexible ramping product is set to \$0/MWh to allow the market software to use the last economic bid dispatched.

⁵ The penalty parameter while relaxing the constraint for shortages may rise from \$1,000/MWh to \$2,000/MWh, depending on system conditions, per phase 2 implementation of FERC Order 831.

signal when the conditions for the limiter are met.⁶ During the transition period, the limiter does not change price outcomes because transition period pricing is applied during these intervals instead. However, in these cases, the load conformance limiter *would have resolved the infeasibility* had transition period pricing not been in effect.

• **Correctable infeasibility.** These occurred when the CAISO software relaxed the power balance constraint concurrent with a software error or data error that resulted in a price correction or would have triggered a price correction if transition period pricing were not active.⁷

Figure 1.3 and Figure 1.4 show the weekly frequency of under-supply and over-supply infeasibilities, respectively, in the 15-minute and 5-minute markets. In April, there were 55 valid under-supply infeasibilities in the 5-minute market and 62 in the 15-minute market. There were no valid over-supply infeasibilities in the 5-minute or 15-minute markets.

Additionally, there were 9 intervals during April when the load conformance limiter would have triggered in the 5-minute market for the WALC balancing authority area had transition period pricing not been in effect.

⁶ The CAISO implemented an enhancement to the load conformance limiter, effective February 27, 2019. With the enhancement, the load conformance limiter triggers by a measure based on the change in load adjustment from one interval to the next, rather than the total level of load adjustment.

⁷ Section 35 of the CAISO tariff provides the CAISO authority to correct prices if it detects an invalid market solution or issues due to a data input failure, occurrence of hardware or software failure, or a result that is inconsistent with the CAISO tariff. During erroneous intervals, the CAISO determined that prices resulting under transition period pricing were equivalent to prices that would result from a price correction, so no further price adjustment was appropriate. <u>http://www.caiso.com/Documents/Section35_MarketValidationAndPriceCorrection_May1_2014.pdf</u>



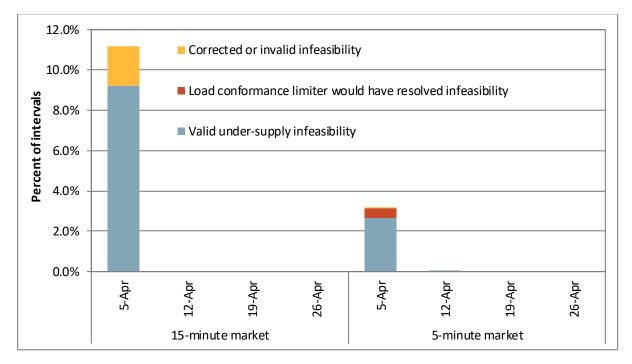


Figure 1.4 Frequency of over-supply power balance infeasibilities by week Western Area Power Administration - Desert Southwest Region

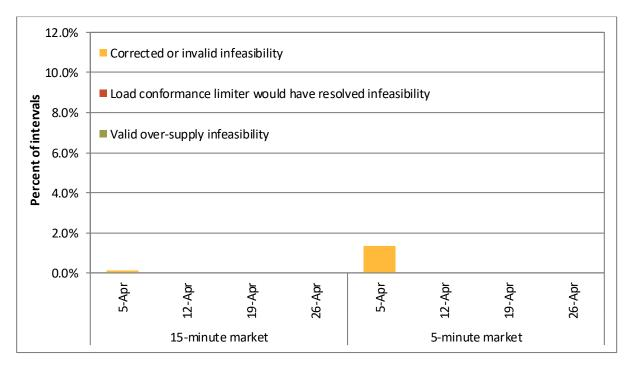
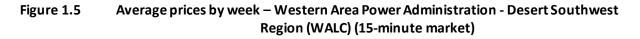
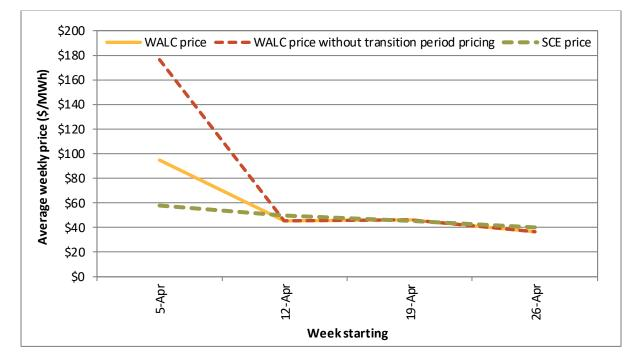


Figure 1.5 and Figure 1.6 show the average weekly prices in the 15-minute and 5-minute markets with and without the special transition period pricing provisions applied to mitigate prices in the WALC area during the month.⁸ On average for April, transition period pricing decreased WALC area prices by \$21.98/MWh and \$6.60/MWh in the 15-minute and 5-minute markets, respectively.





Report on Western Energy Imbalance Market Issues and Performance

⁸ A detailed description of the methodology used to calculate these counterfactual prices that would result without transition period pricing was provided on p. 7 of the January 2017 report for Arizona Public Service from DMM: <u>http://www.caiso.com/Documents/May1_2017_Department_MarketMonitoring_EIMTransitionPeriodReport_ArizonaPublic Service_Jan2017_ER15-2565.pdf</u>

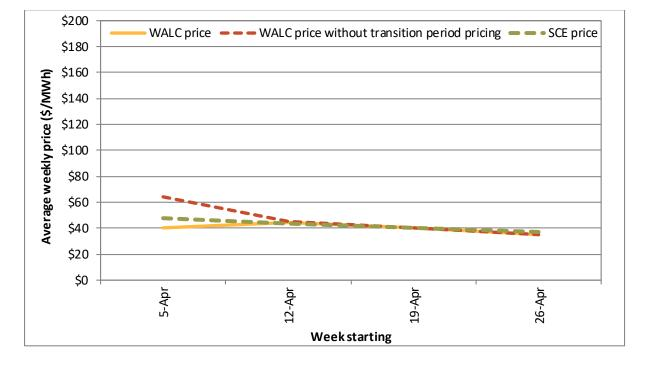


Figure 1.6 Average prices by week – Western Area Power Administration - Desert Southwest Region (WALC) (5-minute market)

2 Flexible ramping sufficiency and bid range capacity tests

As part of the WEIM, each area including the California ISO is subject to a resource sufficiency evaluation. The evaluation is performed prior to each hour to ensure that generation in each area is sufficient without relying on transfers from other balancing areas. The evaluation includes two tests:

- **The bid range capacity test (capacity test)** requires that each area provide incremental bid-in capacity to meet the imbalance between load, intertie, and generation base schedules.
- **The flexible ramping sufficiency test (sufficiency test)** requires that each balancing area has enough ramping flexibility over an hour to meet the forecasted change in demand as well as uncertainty.

If an area fails either the bid range capacity test or flexible ramping sufficiency test, energy imbalance market transfers into that area cannot be increased.⁹ Failures of the capacity and sufficiency test are important because these outcomes limit transfer capability. Constraining transfer capability may affect the efficiency of the WEIM by limiting transfers into and out of a balancing area that could potentially provide benefits to other balancing areas. Reduced transfer capability also affects the ability for an area to balance load, since there is less availability to import-from or export-to neighboring areas. This can result in local prices being set at power balance constraint penalty parameters.

The WALC balancing authority area failed the flexible ramping sufficiency test 99 times in the upward direction and 71 times in the downward direction in April. Additionally, WALC failed the bid range capacity test 86 times in the upward direction and 6 times in the downward direction during the month.

⁹ If an area fails either test in the upward direction, net WEIM imports (negative) during the hour cannot exceed the lower of either the base transfer or optimal transfer from the last 15-minute interval prior to the hour.

CERTIFICATE OF SERVICE

I certify that I have served the foregoing document upon the parties listed on the official service list in the captioned proceedings, in accordance with the requirements of Rule 2010 of the Commission's Rules of Practice and Procedure (18 C.F.R. § 385.2010).

Dated at Folsom, California, this 6th day of June, 2023.

<u>(s/ Aprille Girardot</u> Aprille Girardot