

## Wind and Solar Curtailment April 26, 2018

This report is produced daily to provide a detailed accounting of the wind and solar renewable generation that was curtailed and the reasons why¹. This report should be read in the context of the Renewables Watch report for a more complete understanding of both renewable curtailment and generation².

Wind and solar curtailments are grouped into the following categories:

- Economic Local: Market dispatch of generators with economic bids to mitigate local congestion<sup>3</sup>.
- 2. Economic System: Market dispatch of generators with economic bids to mitigate system-wide oversupply.
- 3. SelfSchCut Local: Market dispatch of self-schedules to mitigate local congestion.
- 4. SelfSchCut System: Market dispatch of self-schedules to mitigate system-wide oversupply.
- 5. ExDispatch Local: Exceptional dispatch to mitigate local congestion.
- 6. ExDispatch System: Exceptional dispatch to mitigate system-wide oversupply.

Note: Amounts smaller than 1 MW are filtered out for simplicity. Such small curtailments are occasionally observed when forecasts are lower than Pmin when market will de-commit the unit and send the 0 MW dispatch.

<sup>1</sup>Only wind and solar resources can be reported in this manner because these resources have a forecast. Curtailment is defined as the difference between actual production and the forecast when actual production is less than the forecast.

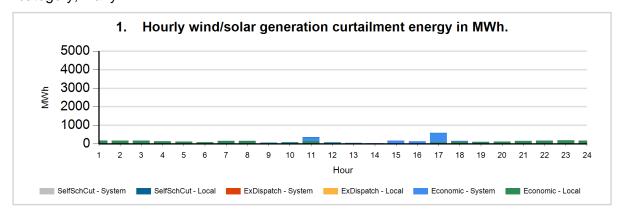
<sup>2</sup>The Renewables Watch report provides daily actual renewable production within the ISO grid. It is available at: <a href="http://www.caiso.com/green/renewableswatch.html">http://www.caiso.com/green/renewableswatch.html</a>.

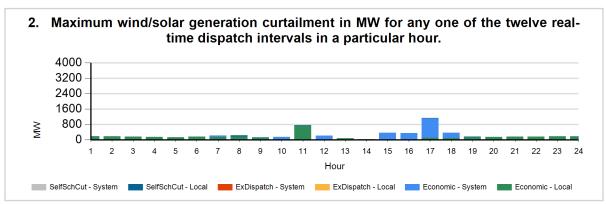
<sup>3</sup>Congestion occurs when available, least-cost energy cannot be delivered to some loads because transmission facilities do not have sufficient capacity to deliver the energy.

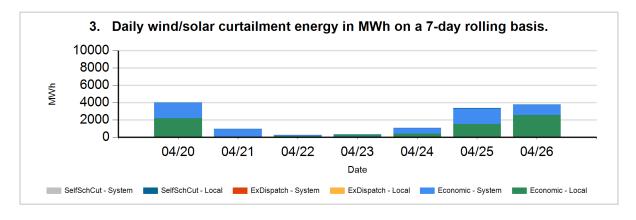
For more information on oversupply conditions, please see: <a href="https://www.caiso.com/Documents/FlexibleResourcesHelpRenewables">https://www.caiso.com/Documents/FlexibleResourcesHelpRenewables</a> FastFacts.pdf

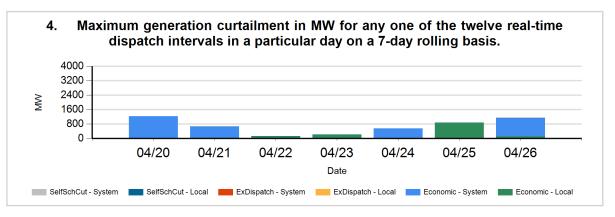


The following charts show the daily and 7-day rolling wind and solar curtailment by category, if any.



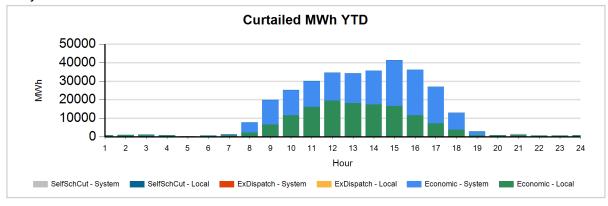




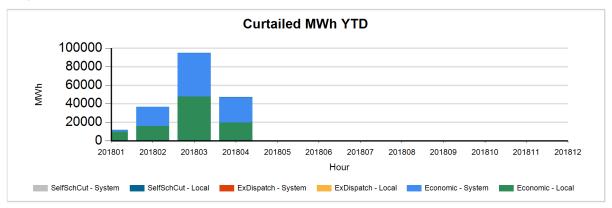




The following charts show hourly year to date wind and solar curtailment by category, if any.



The following charts show monthly year to date wind and solar curtailment by category, if any.



TYPE	YTD CURTAILED MWH
LocalEconomic	140,589
LocalSelfSchCut	1,370
SystemEconomic	175,893
SystemSelfSchCut	493
TOTAL	190,956



## Data used to produce hourly chart

DATE	HOU R	CURT TYPE	REASON	FUEL TYPE	CURTAILED MWH	CURTAILED MW
04/26	1	Economic	Local	WIND	164	173
04/26	1	SelfSchCut	Local	WIND	1	13
04/26	2	Economic	Local	WIND	175	177
04/26	3	Economic	Local	WIND	164	173
04/26	4	Economic	Local	WIND	144	149
04/26	5	Economic	Local	WIND	115	131
04/26	6	Economic	Local	WIND	89	163
04/26	7	Economic	Local	WIND	144	149
04/26	7	Economic	System	SOLR	4	52
04/26	7	SelfSchCut	Local	WIND	6	12
04/26	8	Economic	Local	SOLR	5	46
04/26	8	Economic	Local	WIND	136	124
04/26	8	SelfSchCut	Local	WIND	15	57
04/26	9	Economic	Local	SOLR	3	5
04/26	9	Economic	Local	WIND	53	105
04/26	9	Economic	System	SOLR	5	14
04/26	10	Economic	Local	SOLR	9	15
04/26	10	Economic	Local	WIND	43	11
04/26	10	Economic	System	SOLR	30	127
04/26	11	Economic	Local	SOLR	120	629
04/26	11	Economic	Local	WIND	20	102
04/26	11	Economic	System	WIND	8	21
04/26	11	SelfSchCut	Local	SOLR	1	7
04/26	12	Economic	Local	SOLR	19	20
04/26	12	Economic	System	SOLR	41	188
04/26	13	Economic	Local	SOLR	21	27
04/26	13	Economic	Local	WIND	17	57
04/26	14	Economic	Local	SOLR	18	25
04/26	14	Economic	Local	WIND	1	6
04/26	15	Economic	Local	SOLR	20	16
04/26	15	Economic	System	SOLR	138	319



04/26	15	Economic	System	WIND	8	31
04/26	16	Economic	Local	SOLR	4	4
04/26	16	Economic	System	SOLR	132	325
04/26	16	Economic	System	WIND	5	16
04/26	17	Economic	Local	SOLR	5	8
04/26	17	Economic	Local	WIND	56	86
04/26	17	Economic	System	SOLR	432	791
04/26	17	Economic	System	WIND	91	241
04/26	17	SelfSchCut	Local	SOLR	5	8
04/26	18	Economic	Local	SOLR	1	2
04/26	18	Economic	Local	WIND	94	73
04/26	18	Economic	System	SOLR	60	292
04/26	19	Economic	Local	SOLR	1	16
04/26	19	Economic	Local	WIND	98	121
04/26	19	SelfSchCut	Local	WIND	3	34
04/26	20	Economic	Local	WIND	117	146
04/26	21	Economic	Local	WIND	155	164
04/26	22	Economic	Local	WIND	168	170
04/26	23	Economic	Local	WIND	180	184
04/26	24	Economic	Local	WIND	166	184

The information contained in this report is preliminary and subject to change without notice. No inference, decision or conclusion should be made based on the information in this report or any series of these reports. All values are hourly average unless otherwise stated. Questions about this report should be directed to Hong Zhou at hzhou@caiso.com.