

## Wind and Solar Curtailment June 28, 2021

This report is produced daily to provide a detailed accounting of the wind and solar renewable generation that was curtailed and the reasons why¹. This report should be read in the context of the Renewables Watch report for a more complete understanding of both renewable curtailment and generation².

Wind and solar curtailments are grouped into the following categories:

- 1. Economic Local: Market dispatch of generators with economic bids to mitigate local congestion<sup>3</sup>.
- 2. Economic System: Market dispatch of generators with economic bids to mitigate system-wide oversupply.
- 3. SelfSchCut Local: Market dispatch of self-schedules to mitigate local congestion.
- 4. SelfSchCut System: Market dispatch of self-schedules to mitigate system-wide oversupply.
- 5. ExDispatch Local: Exceptional dispatch to mitigate local congestion.
- 6. ExDispatch System: Exceptional dispatch to mitigate system-wide oversupply.

Note: Amounts smaller than 1 MW are filtered out for simplicity. Such small curtailments are occasionally observed when forecasts are lower than Pmin when market will de-commit the unit and send the 0 MW dispatch.

<sup>1</sup>Only wind and solar resources can be reported in this manner because these resources have a forecast. Curtailment is defined as the difference between actual production and the forecast when actual production is less than the forecast.

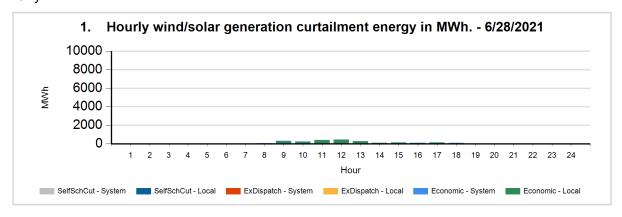
<sup>2</sup>The Renewables Watch report provides daily actual renewable production within the ISO grid. It is available at: <a href="http://www.caiso.com/green/renewableswatch.html">http://www.caiso.com/green/renewableswatch.html</a>.

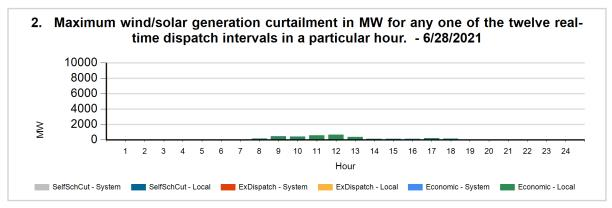
<sup>3</sup>Congestion occurs when available, least-cost energy cannot be delivered to some loads because transmission facilities do not have sufficient capacity to deliver the energy.

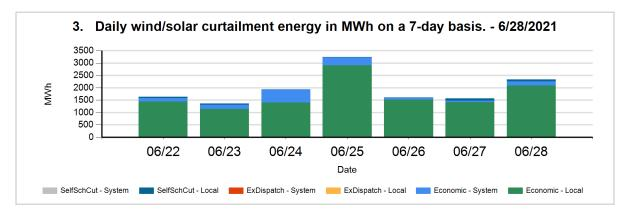
For more information on oversupply conditions, please see: <a href="https://www.caiso.com/Documents/FlexibleResourcesHelpRenewables">https://www.caiso.com/Documents/FlexibleResourcesHelpRenewables</a> FastFacts.pdf

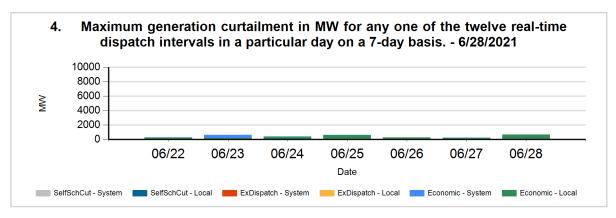


The following charts show the daily and 7-day wind and solar curtailment by category, if any.



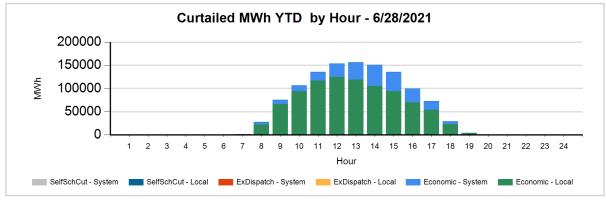




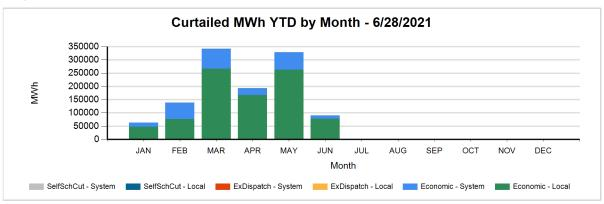




The following charts show hourly year to date wind and solar curtailment by category, if any.



The following charts show monthly year to date wind and solar curtailment by category, if any.



TYPE	YTD CURTAILED MWH - 6/28/2021
LocalEconomic	896,193
LocalSelfSchCut	3,666
SystemEconomic	252,136
TOTAL	1,151,995



## Data used to produce hourly chart

DATE	HOU R	CURT TYPE	REASON	FUEL TYPE	CURTAILED MWH	CURTAILED MW
06/28	7	Economic	Local	SOLR	9	42
06/28	7	Economic	System	SOLR	2	
06/28	8	Economic	Local	SOLR	62	158
06/28	8	Economic	Local	WIND	4	12
06/28	8	Economic	System	SOLR	1	
06/28	8	SelfSchCut	Local	SOLR	0	
06/28	9	Economic	Local	SOLR	251	428
06/28	9	Economic	Local	WIND	17	20
06/28	9	Economic	System	SOLR	21	
06/28	9	SelfSchCut	Local	SOLR	10	20
06/28	10	Economic	Local	SOLR	191	358
06/28	10	Economic	Local	WIND	11	22
06/28	10	Economic	System	SOLR	2	
06/28	10	SelfSchCut	Local	SOLR	20	20
06/28	11	Economic	Local	SOLR	361	562
06/28	11	Economic	Local	WIND	27	30
06/28	11	Economic	System	SOLR	28	
06/28	12	Economic	Local	SOLR	384	610
06/28	12	Economic	Local	WIND	24	40
06/28	12	Economic	System	SOLR	32	
06/28	12	SelfSchCut	Local	SOLR	2	
06/28	13	Economic	Local	SOLR	227	382
06/28	13	Economic	Local	WIND	5	
06/28	13	Economic	System	SOLR	30	
06/28	13	SelfSchCut	Local	SOLR	5	
06/28	14	Economic	Local	SOLR	91	102
06/28	14	Economic	Local	WIND	3	
06/28	14	Economic	System	SOLR	9	
06/28	14	SelfSchCut	Local	SOLR	12	25
06/28	15	Economic	Local	SOLR	110	115
06/28	15	SelfSchCut	Local	SOLR	14	21



06/28	16	Economic	Local	SOLR	91	53
06/28	16	Economic	System	SOLR	13	53
06/28	16	SelfSchCut	Local	SOLR	6	11
06/28	17	Economic	Local	SOLR	117	182
06/28	17	Economic	System	SOLR	12	
06/28	17	SelfSchCut	Local	SOLR	15	20
06/28	18	Economic	Local	SOLR	82	104
06/28	18	Economic	System	SOLR	10	38
06/28	19	Economic	Local	SOLR	23	49
06/28	19	Economic	System	SOLR	2	5

The information contained in this report is preliminary and subject to change without notice. No inference, decision or conclusion should be made based on the information in this report or any series of these reports. All values are hourly average unless otherwise stated. Questions about this report should be directed to Short-Term Forecasting at ShortTermForecasting@caiso.com.