

Wind and Solar Curtailment March 25, 2020

This report is produced daily to provide a detailed accounting of the wind and solar renewable generation that was curtailed and the reasons why¹. This report should be read in the context of the Renewables Watch report for a more complete understanding of both renewable curtailment and generation².

Wind and solar curtailments are grouped into the following categories:

- 1. Economic Local: Market dispatch of generators with economic bids to mitigate local congestion³.
- 2. Economic System: Market dispatch of generators with economic bids to mitigate system-wide oversupply.
- 3. SelfSchCut Local: Market dispatch of self-schedules to mitigate local congestion.
- 4. SelfSchCut System: Market dispatch of self-schedules to mitigate system-wide oversupply.
- 5. ExDispatch Local: Exceptional dispatch to mitigate local congestion.
- 6. ExDispatch System: Exceptional dispatch to mitigate system-wide oversupply.

Note: Amounts smaller than 1 MW are filtered out for simplicity. Such small curtailments are occasionally observed when forecasts are lower than Pmin when market will de-commit the unit and send the 0 MW dispatch.

¹Only wind and solar resources can be reported in this manner because these resources have a forecast. Curtailment is defined as the difference between actual production and the forecast when actual production is less than the forecast.

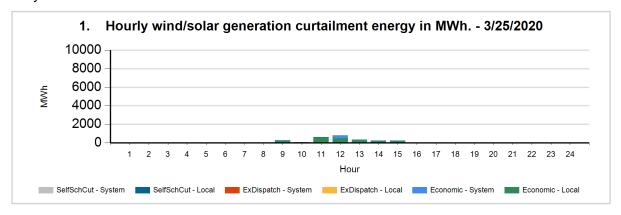
²The Renewables Watch report provides daily actual renewable production within the ISO grid. It is available at: http://www.caiso.com/green/renewableswatch.html.

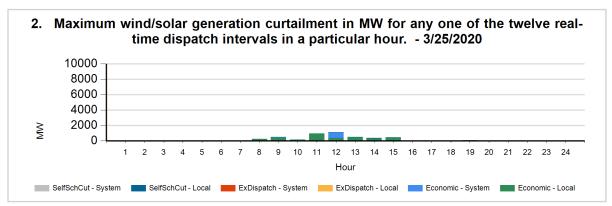
³Congestion occurs when available, least-cost energy cannot be delivered to some loads because transmission facilities do not have sufficient capacity to deliver the energy.

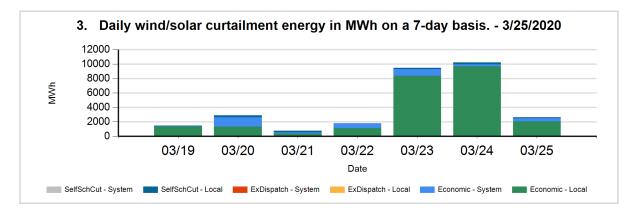
For more information on oversupply conditions, please see: https://www.caiso.com/Documents/FlexibleResourcesHelpRenewables FastFacts.pdf

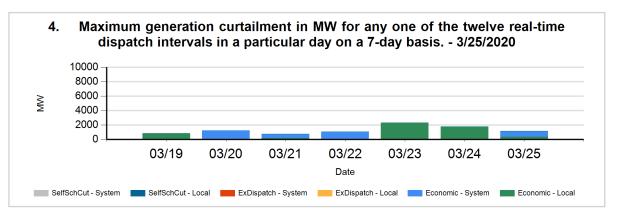


The following charts show the daily and 7-day wind and solar curtailment by category, if any.



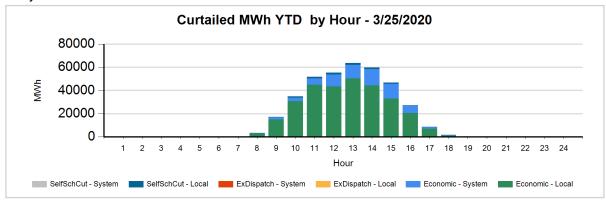




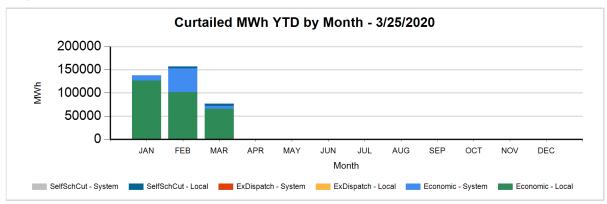




The following charts show hourly year to date wind and solar curtailment by category, if any.



The following charts show monthly year to date wind and solar curtailment by category, if any.



TYPE	YTD CURTAILED MWH - 3/25/2020
LocalEconomic	294,040
LocalSelfSchCut	9,603
SystemEconomic	68,113
TOTAL	371,756



Data used to produce hourly chart

DATE	HOU R	CURT TYPE	REASON	FUEL TYPE	CURTAILED MWH	CURTAILED MW
03/25	8	Economic	Local	SOLR	12	59
03/25	8	Economic	Local	WIND	14	172
03/25	9	Economic	Local	SOLR	171	265
03/25	9	Economic	Local	WIND	50	160
03/25	9	Economic	System	SOLR	27	45
03/25	9	SelfSchCut	Local	SOLR	14	35
03/25	10	Economic	Local	SOLR	68	167
03/25	10	SelfSchCut	Local	SOLR	3	
03/25	11	Economic	Local	SOLR	598	947
03/25	11	Economic	Local	WIND	10	
03/25	11	SelfSchCut	Local	SOLR	3	
03/25	12	Economic	Local	SOLR	414	303
03/25	12	Economic	Local	WIND	56	58
03/25	12	Economic	System	SOLR	302	718
03/25	12	Economic	System	WIND	6	10
03/25	12	SelfSchCut	Local	SOLR	27	42
03/25	13	Economic	Local	SOLR	289	461
03/25	13	Economic	Local	WIND	10	
03/25	13	Economic	System	SOLR	6	
03/25	13	SelfSchCut	Local	SOLR	35	36
03/25	14	Economic	Local	SOLR	183	290
03/25	14	Economic	Local	WIND	9	14
03/25	14	Economic	System	SOLR	3	
03/25	14	Economic	System	WIND	2	
03/25	14	SelfSchCut	Local	SOLR	28	47
03/25	15	Economic	Local	SOLR	164	407
03/25	15	Economic	Local	WIND	0	2
03/25	15	Economic	System	SOLR	56	
03/25	15	Economic	System	WIND	12	
03/25	15	SelfSchCut	Local	SOLR	18	47
03/25	16	Economic	Local	SOLR	1	15



03/25	16	SelfSchCut	Local	SOLR	4	10
03/25	17	SelfSchCut	Local	SOLR	22	42
03/25	19	Economic	Local	SOLR	8	47
03/25	19	Economic	Local	WIND	2	28

The information contained in this report is preliminary and subject to change without notice. No inference, decision or conclusion should be made based on the information in this report or any series of these reports. All values are hourly average unless otherwise stated. Questions about this report should be directed to Short-Term Forecasting at ShortTermForecasting@caiso.com.