

Wind and Solar Curtailment May 07, 2019

This report is produced daily to provide a detailed accounting of the wind and solar renewable generation that was curtailed and the reasons why¹. This report should be read in the context of the Renewables Watch report for a more complete understanding of both renewable curtailment and generation².

Wind and solar curtailments are grouped into the following categories:

- 1. Economic Local: Market dispatch of generators with economic bids to mitigate local congestion³.
- 2. Economic System: Market dispatch of generators with economic bids to mitigate system-wide oversupply.
- 3. SelfSchCut Local: Market dispatch of self-schedules to mitigate local congestion.
- 4. SelfSchCut System: Market dispatch of self-schedules to mitigate system-wide oversupply.
- 5. ExDispatch Local: Exceptional dispatch to mitigate local congestion.
- 6. ExDispatch System: Exceptional dispatch to mitigate system-wide oversupply.

Note: Amounts smaller than 1 MW are filtered out for simplicity. Such small curtailments are occasionally observed when forecasts are lower than Pmin when market will de-commit the unit and send the 0 MW dispatch.

¹Only wind and solar resources can be reported in this manner because these resources have a forecast. Curtailment is defined as the difference between actual production and the forecast when actual production is less than the forecast.

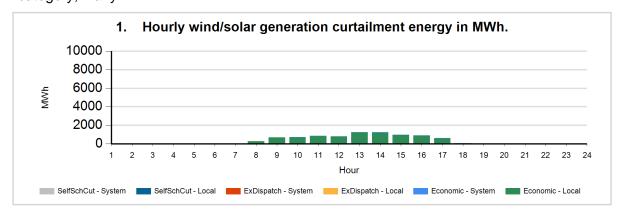
²The Renewables Watch report provides daily actual renewable production within the ISO grid. It is available at: http://www.caiso.com/green/renewableswatch.html.

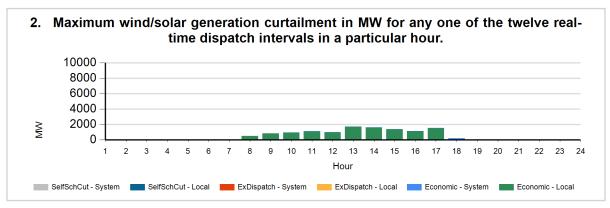
³Congestion occurs when available, least-cost energy cannot be delivered to some loads because transmission facilities do not have sufficient capacity to deliver the energy.

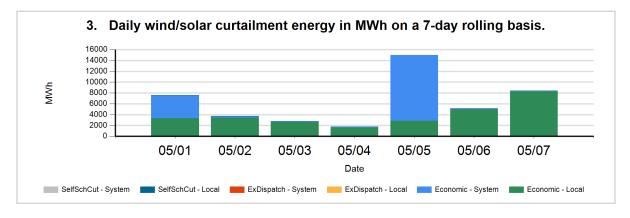
For more information on oversupply conditions, please see: https://www.caiso.com/Documents/FlexibleResourcesHelpRenewables FastFacts.pdf

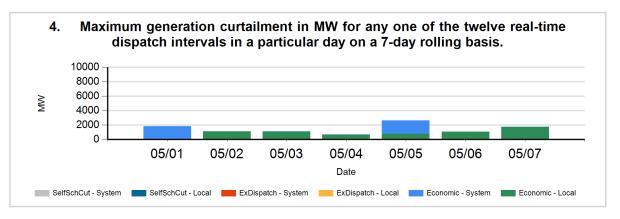


The following charts show the daily and 7-day rolling wind and solar curtailment by category, if any.



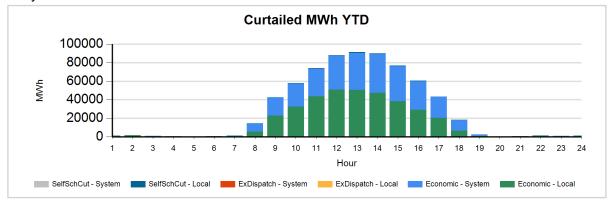




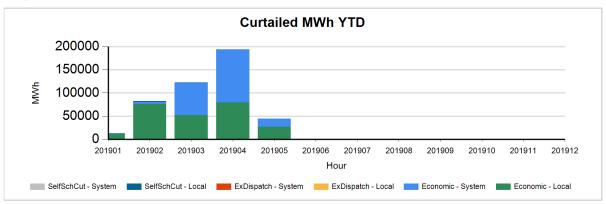




The following charts show hourly year to date wind and solar curtailment by category, if any.



The following charts show monthly year to date wind and solar curtailment by category, if any.



TYPE	YTD CURTAILED MWH		
LocalEconomic	245,355		
LocalSelfSchCut	5,506		
SystemEconomic	205,092		
TOTAL	455,953		



Data used to produce hourly chart

DATE	HOU R	CURT TYPE	REASON	FUEL TYPE	CURTAILED MWH	CURTAILED MW
05/07	8	Economic	Local	SOLR	277	498
05/07	8	Economic	Local	WIND	6	14
05/07	9	Economic	Local	SOLR	666	826
05/07	9	Economic	Local	WIND	17	16
05/07	10	Economic	Local	SOLR	707	938
05/07	10	Economic	Local	WIND	15	18
05/07	10	Economic	System	SOLR	2	5
05/07	11	Economic	Local	SOLR	830	1078
05/07	11	Economic	Local	WIND	18	18
05/07	11	Economic	System	SOLR	3	7
05/07	12	Economic	Local	SOLR	757	978
05/07	12	Economic	Local	WIND	16	18
05/07	12	Economic	System	SOLR	6	6
05/07	13	Economic	Local	SOLR	1224	1675
05/07	13	Economic	Local	WIND	16	18
05/07	13	Economic	System	SOLR	10	12
05/07	13	SelfSchCut	Local	SOLR	5	10
05/07	14	Economic	Local	SOLR	1196	1583
05/07	14	Economic	Local	WIND	17	19
05/07	14	Economic	System	SOLR	7	8
05/07	15	Economic	Local	SOLR	964	1345
05/07	15	Economic	Local	WIND	7	2
05/07	15	Economic	System	SOLR	3	7
05/07	15	SelfSchCut	Local	SOLR	6	12
05/07	16	Economic	Local	SOLR	894	1115
05/07	16	Economic	Local	WIND	11	17
05/07	16	SelfSchCut	Local	SOLR	2	6
05/07	17	Economic	Local	SOLR	576	1533
05/07	17	Economic	System	SOLR	40	9
05/07	18	Economic	Local	SOLR	47	57
05/07	18	Economic	Local	WIND	6	9



05/07	18	Economic	System	SOLR	12	123
05/07	19	Economic	Local	SOLR	5	20
05/07	20	Economic	System	SOLR	9	14
05/07	21	Economic	Local	SOLR	3	18

The information contained in this report is preliminary and subject to change without notice. No inference, decision or conclusion should be made based on the information in this report or any series of these reports. All values are hourly average unless otherwise stated. Questions about this report should be directed to Short-Term Forecasting at ShortTermForecasting@caiso.com.