

Wind and Solar Curtailment October 26, 2020

This report is produced daily to provide a detailed accounting of the wind and solar renewable generation that was curtailed and the reasons why¹. This report should be read in the context of the Renewables Watch report for a more complete understanding of both renewable curtailment and generation².

Wind and solar curtailments are grouped into the following categories:

- 1. Economic Local: Market dispatch of generators with economic bids to mitigate local congestion³.
- Economic System: Market dispatch of generators with economic bids to mitigate systemwide oversupply.
- 3. SelfSchCut Local: Market dispatch of self-schedules to mitigate local congestion.
- 4. SelfSchCut System: Market dispatch of self-schedules to mitigate system-wide oversupply.
- 5. ExDispatch Local: Exceptional dispatch to mitigate local congestion.
- 6. ExDispatch System: Exceptional dispatch to mitigate system-wide oversupply.

Note: Amounts smaller than 1 MW are filtered out for simplicity. Such small curtailments are occasionally observed when forecasts are lower than Pmin when market will de-commit the unit and send the 0 MW dispatch.

¹Only wind and solar resources can be reported in this manner because these resources have a forecast. Curtailment is defined as the difference between actual production and the forecast when actual production is less than the forecast.

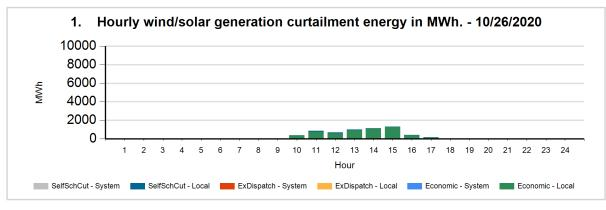
²The Renewables Watch report provides daily actual renewable production within the ISO grid. It is available at: <u>http://www.caiso.com/green/renewableswatch.html</u>.


³Congestion occurs when available, least-cost energy cannot be delivered to some loads because transmission facilities do not have sufficient capacity to deliver the energy.

For more information on oversupply conditions, please see: <u>https://www.caiso.com/Documents/FlexibleResourcesHelpRenewables_FastFacts.pdf</u>

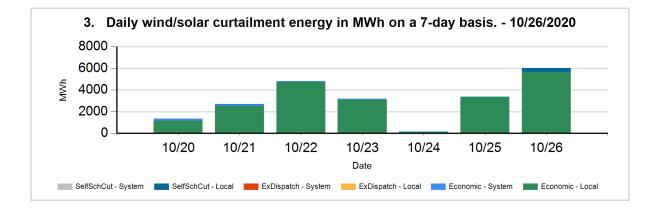


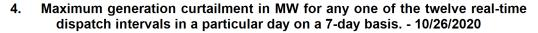
The following charts show the daily and 7-day wind and solar curtailment by category, if any.

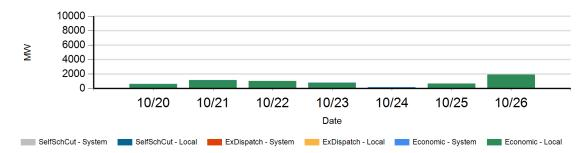






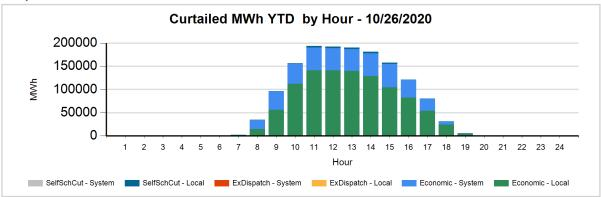




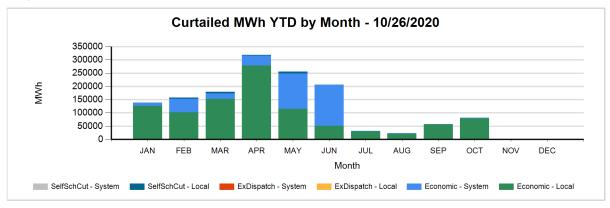




The following charts show hourly year to date wind and solar curtailment by category, if any.



The following charts show monthly year to date wind and solar curtailment by category, if any.



TYPE	YTD CURTAILED MWH - 10/26/2020
LocalEconomic	1,007,520
LocalSelfSchCut	20,787
SystemEconomic	418,311
TOTAL	1,446,618



Data used to produce hourly chart

AILED MW	CURTAILED MWH C	FUEL TYPE	REASON	CURT TYPE	HOU R	DATE
35	8	SOLR	Local	8 Economic	8	10/26
	1	SOLR	System	8 Economic	8	10/26
12	11	SOLR	Local	9 Economic	9	10/26
77	13	WIND	Local	9 Economic	9	10/26
	16	SOLR	System	9 Economic	9	10/26
333	239	SOLR	Local	0 Economic	10	10/26
233	136	WIND	Local	0 Economic	10	10/26
8	5	SOLR	Local	0 SelfSchCut	10	10/26
812	721	SOLR	Local	1 Economic	11	10/26
26	39	WIND	Local	1 Economic	11	10/26
119	108	SOLR	Local	1 SelfSchCut	11	10/26
779	513	SOLR	Local	2 Economic	12	10/26
52	73	WIND	Local	2 Economic	12	10/26
114	95	SOLR	Local	2 SelfSchCut	12	10/26
925	814	SOLR	Local	3 Economic	13	10/26
140	112	WIND	Local	3 Economic	13	10/26
78	76	SOLR	Local	3 SelfSchCut	13	10/26
1781	1041	SOLR	Local	4 Economic	14	10/26
124	64	WIND	Local	4 Economic	14	10/26
	41	SOLR	Local	4 SelfSchCut	14	10/26
1777	1237	SOLR	Local	5 Economic	15	10/26
89	70	WIND	Local	5 Economic	15	10/26
	1	SOLR	System	5 Economic	15	10/26
15	5	SOLR	Local	5 SelfSchCut	15	10/26
544	402	SOLR	Local	6 Economic	16	10/26
	13	WIND	Local	6 Economic	16	10/26
	2	SOLR	System	6 Economic	16	10/26
75	7	SOLR	Local	6 SelfSchCut	16	10/26
399	119	SOLR	Local	7 Economic	17	10/26
1	1	WIND	Local	7 Economic	17	10/26
97	42	SOLR	Local	7 SelfSchCut	17	10/26



The information contained in this report is preliminary and subject to change without notice. No inference, decision or conclusion should be made based on the information in this report or any series of these reports. All values are hourly average unless otherwise stated. Questions about this report should be directed to Short-Term Forecasting at ShortTermForecasting@caiso.com.