

Renewable Integration in the Western US

Eric Hildebrandt

Executive Director, Department of Market Monitoring California Independent System Operator

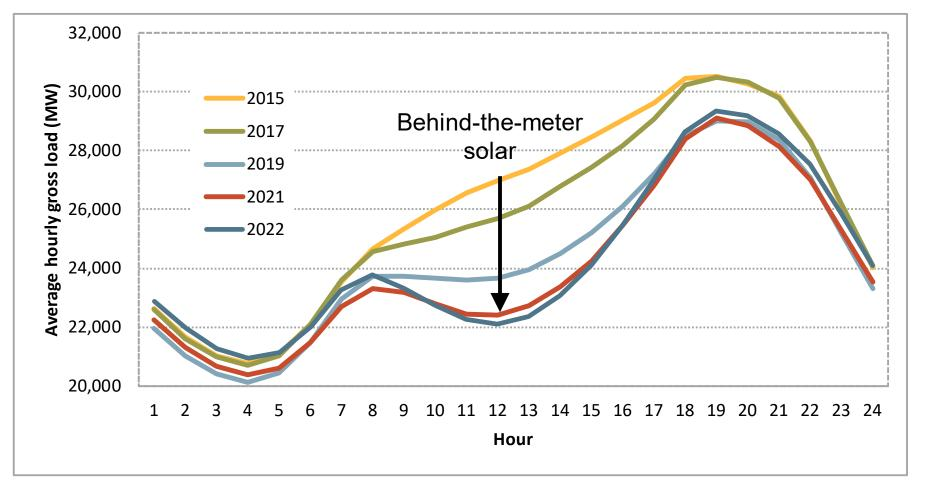
Energy Intermarket Surveillance Group Las Vegas, Nevada April 17 2023

Managing large scale renewable integration

- Infrastucture
 - New transmission upgrades
 - Interconnection rules
- Resource adequacy rules
 - How to count renewables as capacity
 - For all capacity, new focus on net peak hours (HE 18-22) vs gross peak hours
- Regional integration
- Market processes
 - Ability to decrement wind/solar through market bids
 - New ramping products (real-time and day-ahead)
 - Manual actions (upward load bias, out-of-market dispatch)
- Storage technologies (batteries)

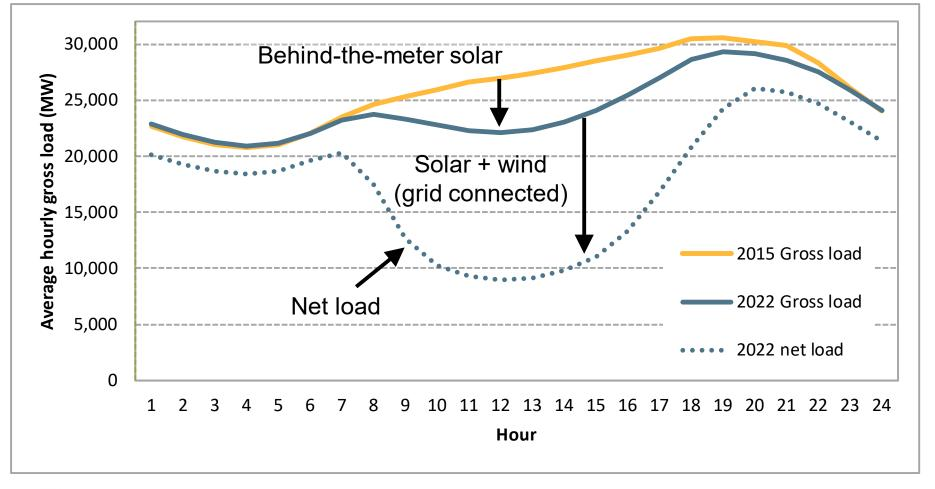


CAISO system load has been re-shaped by significant behind-the-meter solar over last decade.



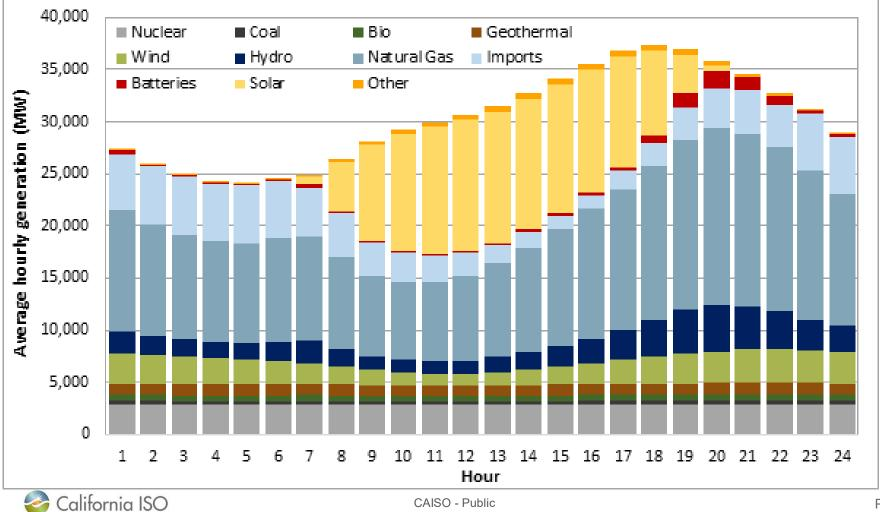


CAISO operation and market now focused on "net load" (system load minus solar+wind output)



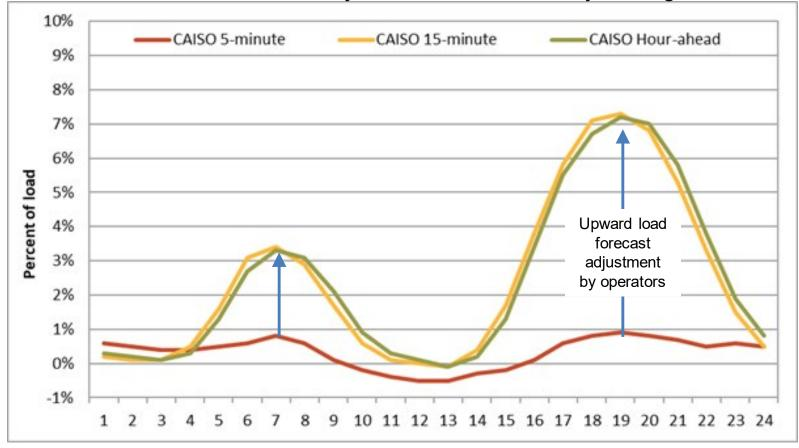


CAISO fuel mix comprised of about 30% solar and wind in 2022 (excluding "behind-the-meter" solar)



Page 5

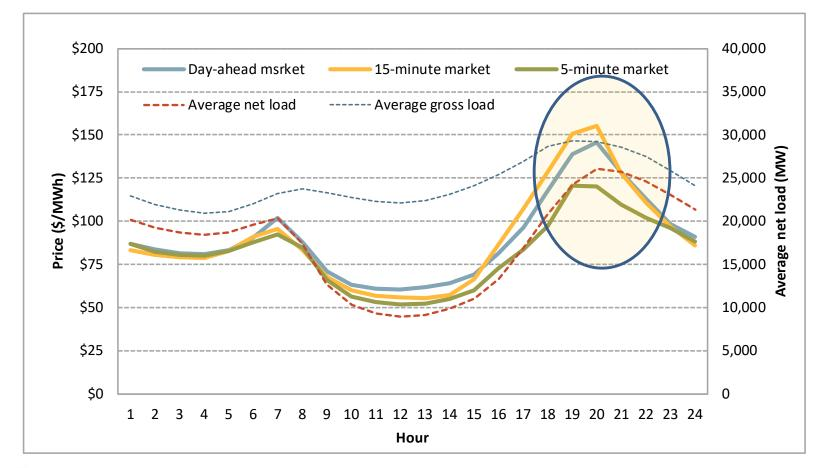
Operators adjust load forecast upward significantly in the hour-ahead and 15-minute markets to ensure more supply for uncertainty and ramping.



Load forecast adjustments - 2022 hourly averages

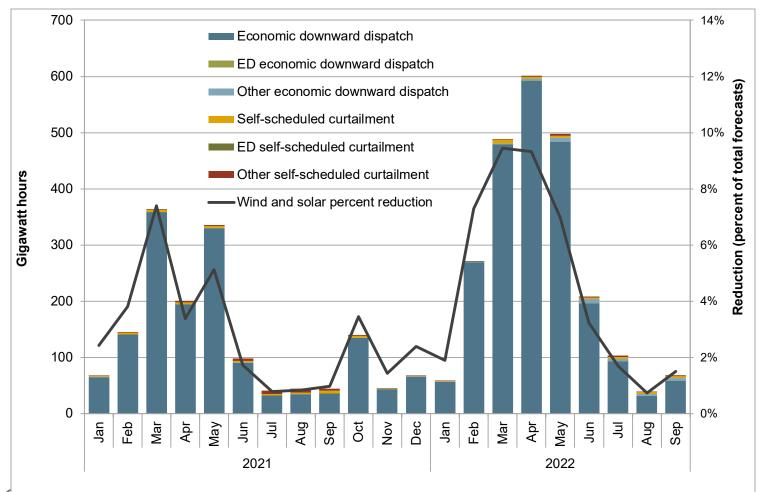
California ISO

Prices in peak "net load" hours (HE 18-22) reflect operator interventions to manage net load uncertainty and ramping needs



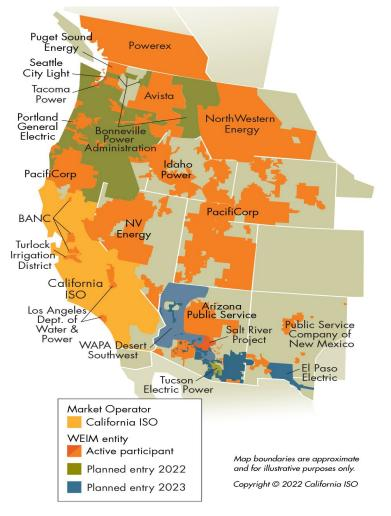


About 4.3% of solar and wind energy was curtailed in 2022 – almost all through market bids.



1

Regional integration through the real-time Western Energy Imbalance Market (WEIM)

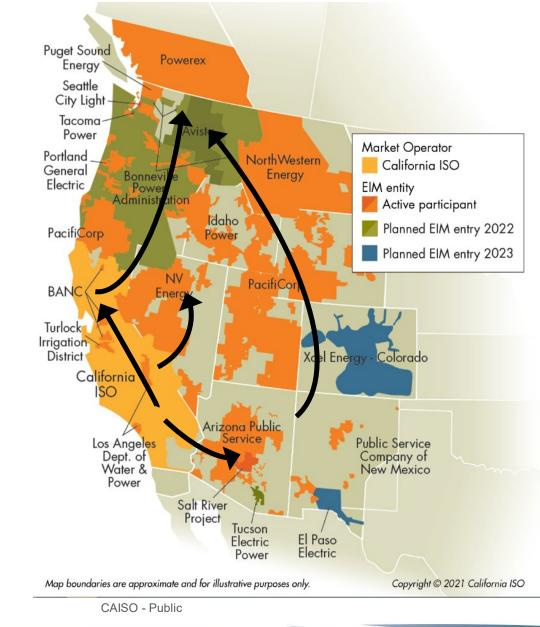


California ISO

	Peak load		Load during WEIM system peak (06-Sep-22)	
BAA	Date	Load (MW)	Load (MW)	Percentage
CISO	6-Sep-22	49,312	49,269	37.9%
PACE	6-Sep-22	9,408	9,408	7.2%
NEVP	12-Jul-22	8,867	8,682	6.7%
ВСНА	19-Dec-22	11,899	7,800	6.0%
BPAT	22-Dec-22	10,941	7,305	5.6%
SRP	11-Jul-22	7,512	6,850	5.3%
AZPS	11-Jul-22	7,373	6,720	5.2%
LADWP	6-Sep-22	6,041	5,941	4.6%
BANC	6-Sep-22	4,744	4,710	3.6%
PGE	2-Jun-22	4,354	3,481	2.7%
IPCO	3-Aug-22	3,793	3,413	2.6%
PACW	23-Feb-22	3,976	3,234	2.5%
PSEI	22-Dec-22	5,017	2,950	2.3%
TEPC	11-Jul-22	2,890	2,462	1.9%
PNM	19-Jul-22	2,617	2,163	1.7%
NWMT	22-Dec-22	2,016	1,586	1.2%
AVA	22-Dec-22	2,206	1,562	1.2%
SCL	22-Dec-22	1,863	1,109	0.9%
TIDC	6-Sep-22	728	722	0.6%
TPWR	24-Mar-22	1,310	505	0.4%
Total			129,872	

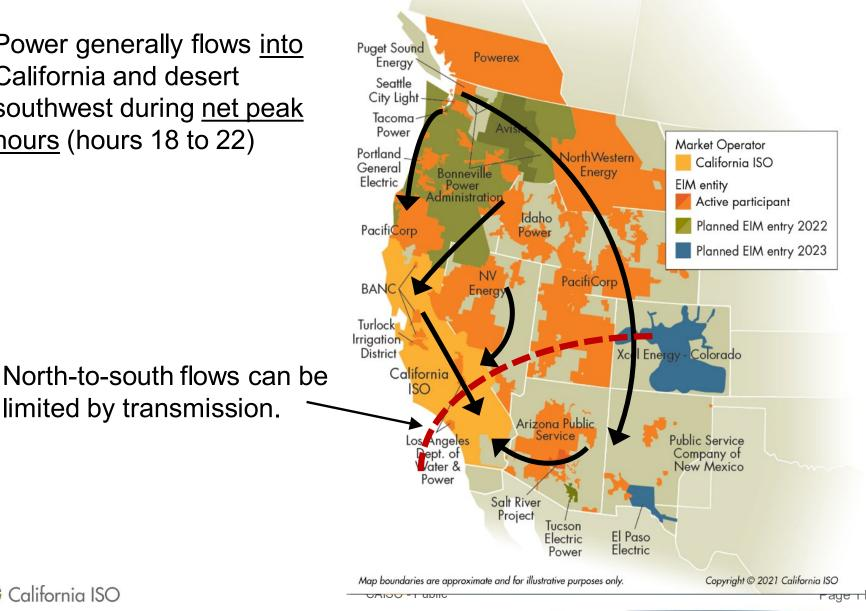
Power generally flows out of California and desert southwest during <u>mid-day hours</u> when solar output is high.

Regional integration through the WEIM has avoid curtailment of solar and wind output.





Power generally flows into California and desert southwest during <u>net peak</u> hours (hours 18 to 22)





Flexible ramping product

- Began as non-priced constraint in real-time market 10 years ago
- Evolved into flexible ramping product implemented 6 years ago
- Procures upward and downward ramping capacity over 15- to 30minute look ahead in real time market.
- Procured based on demand curve, with maximum demand based on forecast ramping needs plus uncertainty
- Rarely results in positive market price
- Continues to be "enhanced"
 - On Feb 1, CAISO switched from system level procurement to locational procurement



Flexible ramping product (continued)

Market Monitors opinion ...

- Product has not been effective at meeting ramping needs,
 - Operators have increasingly relied on other manual actions to create ramp and defend against uncertainty
- Recent changes to add locational procurement requirements may improve product effectiveness and prices.
- To be really effective, the product needs to be based on longer time horizon

– e.g. 2 to 3 hours in advance vs 15 to 30 minutes

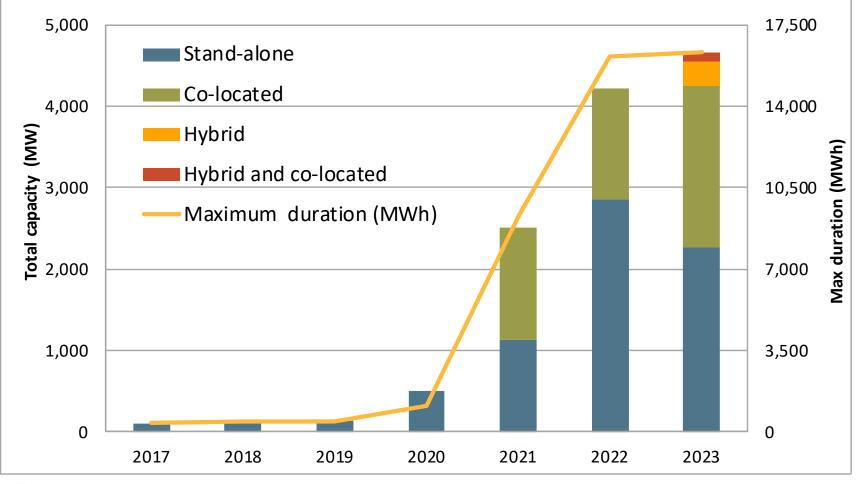


Manual actions by grid operators remain very important for managing uncertainty and ramping needs

- Day-ahead residual unit commitment (RUC) process
 - Operators adjust load used in RUC process up significantly many hours/days.
 - This load adjustment can cause more units to be committed and fewer exports to clear in RUC process
- Direct manual dispatches
 - Commitment of gas-fired units
 - Ramp up gas-fired units up to higher operating level in late afternoon
 - Maintain state-of-charge of batteries in hours prior to net peak
- Upward adjustment (or bias) of load forecast used in hour-ahead and 15-minute real-time dispatch process
 - Helps position units to operate at higher levels in advance
 - Can cause <u>more imports</u> and <u>fewer exports</u> to clear hour-ahead scheduling process
- Battery capacity prevented from discharging before early evening hours by operators on very high load days

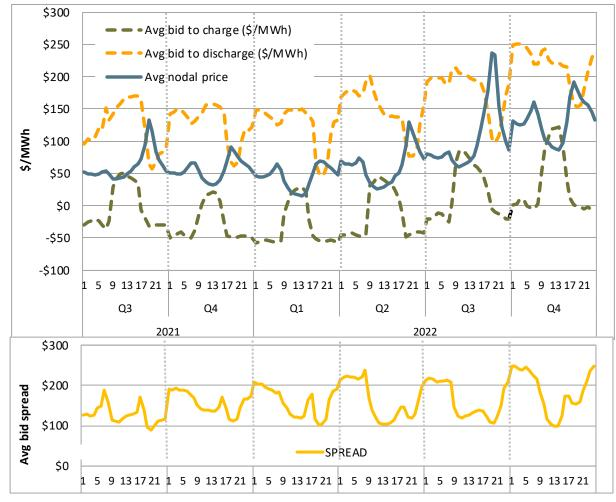


Most batteries being designed so that they can discharge at maximum capacity for 4 hours.



California ISO

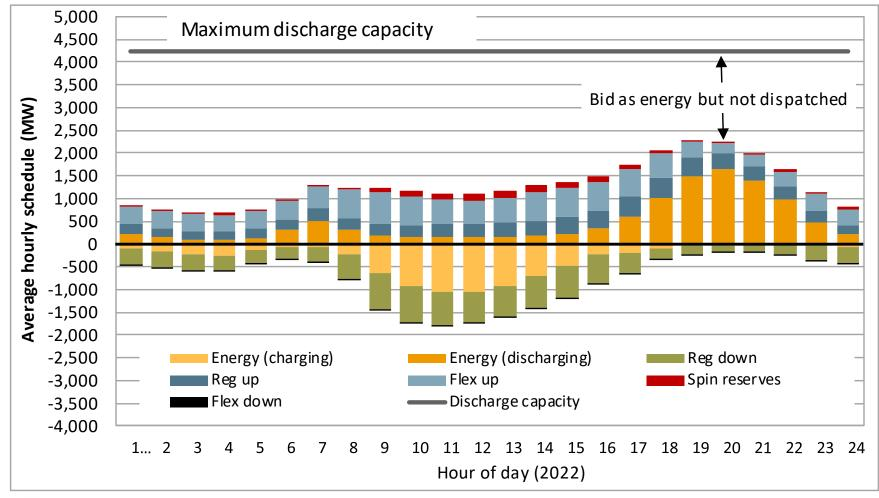
Batteries bid to charge in low priced hours and discharge during higher priced net peak hours (HE 18-22)





CAISO - Public

Batteries provided average of 4.4% of energy during hour ending 20 during 2022.



California ISO