

February 26, 2018

The Honorable Kimberly D. Bose Secretary Federal Energy Regulatory Commission 888 First Street, NE Washington, DC 20426

Re: California Independent System Operator Corporation

Docket No. ER15-2565-___

January 2018 Informational Report

Energy Imbalance Market – Transition Period Report – Portland

General Electric

Dear Secretary Bose:

The California Independent System Operator Corporation (CAISO) hereby submits its report on the transition period of Portland General Electric (PGE) during its first six months of participation in the western energy imbalance market (EIM) for January 2018.

The CAISO will continue filing such reports, consistent with the Commission's order, through the six-month reporting period.

Please contact the undersigned with any questions.

Respectfully submitted

By: /s/ Anna A. McKenna

Roger E. Collanton
General Counsel
Anna A. McKenna
Assistant General Counsel
California Independent System
Operator Corporation
250 Outcropping Way
Folsom, CA 95630

Tel: (916) 608-7182 Fax: (916) 608-7222 amckenna@caiso.com



Energy Imbalance Market January 1 – January 31, 2018

Transition Period Report Portland General Electric Entity

February 26, 2018

California ISO Department of Market Quality and Renewable Integration

I. Introduction and Background

On October 29, 2015, the Federal Energy Regulatory Commission (Commission) approved the California Independent System Operator Corporation's (CAISO) proposed tariff amendments to allow a transition period for new Energy Imbalance Market (EIM) entities during the first six months of EIM participation, effective November 1, 2015. Portland General Electric (PGE) entered the EIM on October 1, 2017, and the transition period will apply to the PGE balancing authority area (BAA) until April 1, 2018.

During the six-month transition period, the pricing of energy in the new EIM entity's BAA is not subject to the pricing parameters that normally apply when the market optimization relaxes a transmission constraint or the power balance constraint. Instead, during the six-month transition period, the CAISO will clear the market based on the marginal economic energy bid (referred to herein as "transition period pricing"). In addition, during the six-month transition period, the CAISO sets the flexible ramping constraint relaxation parameter for the new EIM entity's BAA between \$0 and \$0.01, but only when the power balance or transmission constraints are relaxed in the relevant EIM BAA. This is necessary to allow the market software to determine the marginal energy bid price.

Consistent with the Commission's October 29 Order, the CAISO and the Department of Market Monitoring (DMM) will file informational reports at 30-day intervals during the six-month transition period for any new EIM entity. The CAISO provides this report for PGE to comply with the Commission's requirements in the October 29 Order. The CAISO anticipates filing these reports on a monthly basis. However, because the complete set of data is not available immediately at the end of the applicable month,² and depending on the market performance each month, along with the need to coordinate with the EIM entity, the CAISO expects to continue to file the monthly reports approximately 25 days after the end of each month in order to provide the prior full month's data.

California Indep. Sys. Operator Corp., 153 FERC ¶ 61,104 (2015) (October 29 Order).

The earliest the CAISO can start gathering the data is 10 business days after the last day for the reporting month since this is when the price correction window expires.

II. Highlights

Overall, PGE's transition into the EIM was smooth and without significant consequence, with the exception of some transitional data issues. Since PGE's EIM implementation on October 1, 2017, the market results have been uneventful. The fourth month's market performance highlights are as follows:

- In January, prices continued to be stable and within reasonable ranges, with the monthly average PGE BAA prices being \$23.05/MWh in the fifteen-minute market (FMM) and \$21.59/MWh in the real-time dispatch (RTD).
- Power balance constraint infeasibilities for under-supply conditions in the PGE BAA were minimal with no infeasibilities in the FMM and 0.03 percent of the total intervals in the RTD. With such low frequency of infeasibilities, the transitional period provisions for price discovery had a negligible impact on market prices.
- As part of the resource sufficiency test performed for each EIM entity prior to the real-time markets, PGE successfully passed over 98.79 percent of its balancing tests in January.
- Also as part of the resource sufficiency test, PGE passed successfully over 99.87 percent of its upward flexible ramping sufficiency tests in January.
- The price for upward flexible ramping capacity in the FMM for the PGE BAA averaged \$0.65/MWh in January, while prices for the downward flexible ramping product were zero most of the time.

III. Market Performance Related to the Transitional Period

a. Prices

Figure 1 shows that average prices in the PGE EIM Load Aggregation Point (ELAP) for October 1, 2017 through January 31, 2018. The January monthly average price in the FMM was \$23.05/MWh and \$21.59/MWh in the RTD. The proxy price for the PGE BAA, referenced as a grey dotted line, is the simple average from the Mid C hub price from Powerdex. On January 3, 2018, the daily average FMM PGE ELAP price was \$40.33/MWh, which was the maximum daily average price for the month. On this day in the hour ending 18, the system-wide price reached as high as \$366/MWh due to increases in system-wide demand requirements and re-dispatch of resources to manage congestion in Southern California.

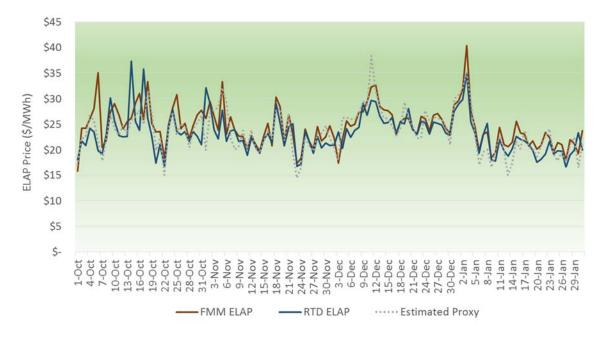


Figure 1: Daily average prices for the PGE BAA.

Under the CAISO's price correction authority in Section 35 of the CAISO tariff, the CAISO may correct prices posted on its Open Access Same-Time Information System (OASIS) if it finds: (1) that the prices were the product of an invalid market solution; (2) the market solution produced an invalid price due to data input failures, hardware or software failures; or (3) a result that is inconsistent with the CAISO tariff. The prices presented in Figure 1 include all

prices produced by the CAISO consistent with its tariff requirements.³ That is, the trends represent: (1) prices as produced in the market that the CAISO deemed valid; (2) prices that the CAISO could, and did, correct pursuant to Section 35 of the CAISO tariff; and (3) any prices the CAISO adjusted pursuant to the transition period pricing reflected in Section 29.27 of the CAISO tariff. In January, the CAISO adjusted two intervals in the RTD pursuant to the transition period pricing reflected in Section 29.27 of the CAISO tariff.

b. Frequency of Power Balance Constraint Infeasibilities

Figures 2 and 3 show the frequency of intervals in which the power balance constraint relaxed for under-supply conditions in the PGE BAA for the FMM and RTD, respectively. The under-supply infeasibilities are categorized into "valid," "load conformance," and "correctable" instances. Prices for the intervals that fell in the "valid" category are instances with under-supply infeasibilities that were not in error and are subject to the transitional period pricing.

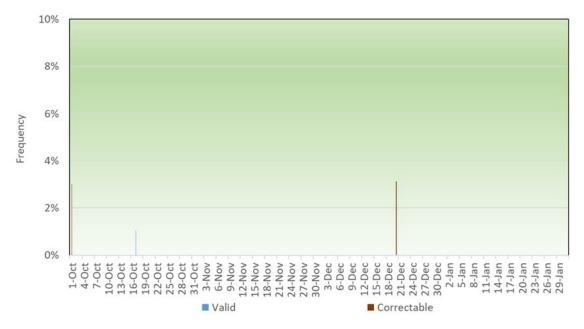


Figure 2: Frequency of FMM under-supply power balance infeasibilities in the PGE BAA.

Instances labeled as "load conformance" are the valid infeasibilities observed when a load conformance was in place for that market interval. Whereas the infeasibilities that fell in the "correctable" category had a correction

Figure 1 also provides an estimated proxy price, which for PGE is the simple average of Mid C hub price taken from the Intercontinental Exchange (ICE).

based on the provisions of Section 35 of the CAISO tariff due to either a software or a data error.

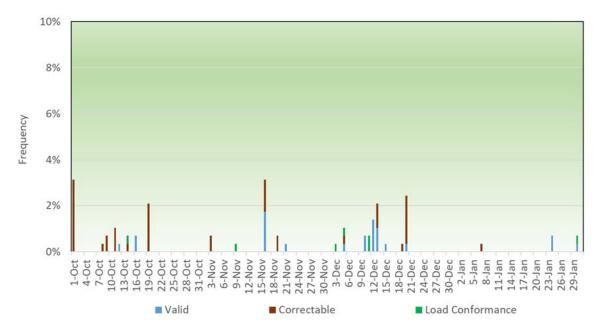


Figure 3: Frequency of RTD under-supply power balance in feasibilities in the PGE BAA.

In the PGE BAA, there was no under-supply infeasibility in the FMM and there were 3 (0.03 percent of the time) valid under-supply infeasibilities in the RTD. The reasons for these infeasibilities were:

- i) January 24, 2018, RTD. There were two single intervals with under-supply infeasibility in hour ending 23 intervals two and three due to deviation of a resource in another BAA. As a result, EIM transfers flowing into PGE were retracted, which caused the infeasibility.
- ii) January 30, 2018, RTD. There was a singe interval with undersupply infeasibility in hour ending eight, interval nine, due to a forced outage of a generating unit.

On January 24, 2018, PGE observed a two-interval infeasibility in hour ending 23 intervals two and three due to deviation of a resource in another BAA. PGE had passed the flexible ramping sufficiency test for this hour, so it had the ability to rely on economic import EIM transfers from an adjacent BAA to meet its imbalance needs. In these two intervals, the neighboring BAA resource was slow to respond to its dispatch instructions, which resulted in a lack of transfers to PGE, thus resulting in a power balance infeasibility. On January 30, 2018, in hour

ending eight interval nine, a PGE resource suffered a forced outage that drove the power balance infeasibility.

There was one interval in the five-minute market for the PGE BAA that coincided with the load conformance limiter. The CAISO uses the load conformance limiter to prevent over-adjustments, and thus prevent an artificial infeasibility – one that does not reflect actual scarcity. When the quantity of the infeasibility is less than the operator's adjustment, and the infeasibility is in the same direction as the adjustment, the load conformance limiter automatically limits the operator's adjustments to at or below the infeasibility. In the pricing run, the limiter will remove an infeasibility that is less than or equal to the operator's adjustment, i.e., the load conformance. The limiter will not apply to infeasibilities greater than or in the opposite direction of the load conformance. Use of the load conformance limiter in the CAISO BAA has avoided invalid constraints that arise through operational adjustments that do not reflect supply issues. During the transition period, the CAISO does not apply the load conformance limiter because it applies the transition period pricing, which obviates the need for the load conformance limiter. Therefore, Figure 3 illustrates the infeasibilities that would have been covered by the load conformance limiter were it in effect instead of transition period pricing during the transition period in the PGE BAA.

Tables 1 and 2 list the FMM and RTD intervals with infeasibilities observed in January, including the amount of load conformance to reflect the instances in which the load conformance limiter would have been triggered and offset the infeasibility. As stated above, there were no FMM under-supply infeasibilities for January 2018.

Table 1: List of valid FMM under-supply infeasibilities in the PGE balancing authority area.

Trade Date	Trade	Trade	MW	Load
	Hour	Interval	Infeasibility	Conformance

Table 2: List of valid RTD under-supply infeasibilities in the PGE balancing authority area.

Trade Date	Trade Hour	Trade Interval	MW Infeasibility	Load Conformance
24-Jan-18	23	2	96.92	20
24-Jan-18	23	3	45.28	20
30-Jan-18	8	9	3.82	0
30-Jan-18	8	10	70.53	80

c. Balancing and Sufficiency Test Failures

The EIM provides an opportunity to various BAAs to serve its load while realizing the benefits of increased resource diversity. Since the EIM does not include resource adequacy requirements or obligations for resources to submit bids, the CAISO performs a series of resource sufficiency tests comprised of: (i) a balancing test; (ii) a capacity test; and (iii) a flexible ramping sufficiency test. These tests occur prior to the real-time market.

Performance of a balancing test prior to each trading hour ensures that each participating BAA submits a balanced base schedule of generation and a net schedule interchange to meet its demand. In addition, the participating BAA is required to submit bids with enough ramping capability to meet its net load forecast uncertainty and net load movement requirements. Figure 4 shows the trend of balancing test outcomes for the four-month period of October 1, 2017, through January 31, 2018.⁴ The PGE BAA passed the balancing test in 98.79 percent of the intervals in January. The frequency of these failures are within expected performance tolerances for balancing tests.

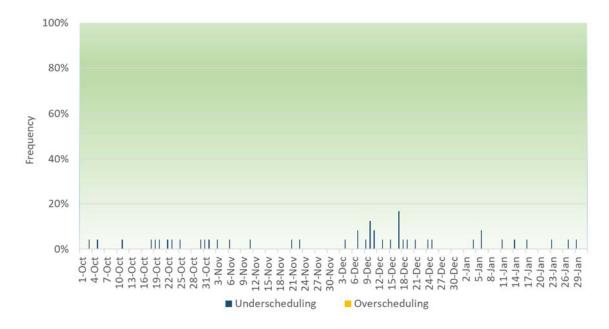


Figure 4: Frequency of Balancing test failures in the PGE BAA.

The CAISO performs resource sufficiency tests pursuant to Section 29.34(k) of the CAISO tariff.

The CAISO also performs the flexible ramping sufficiency test as specified in Section 29.34(m) of the CAISO tariff. Figure 5 shows the trend of the test failures for flexible ramping for the four-month period of October 2017 through January 2018. The PGE BAA passed the flexible ramp up test in 99.87 percent of the intervals in January. The level of failures of this test is well within the expected and typical rate observed in the EIM.

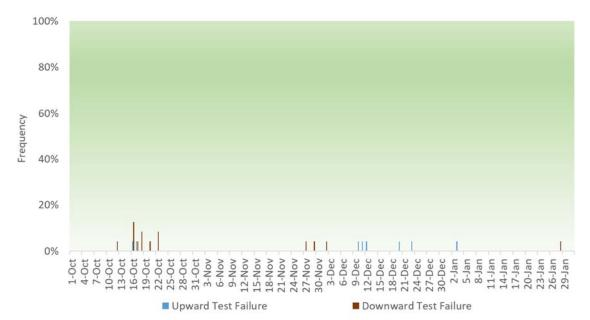


Figure 5: Frequency of flexible ramping sufficiency test failures in the PGE BAA.

d. Flexible Ramping Product

Figure 6 shows the daily average of the upward flexible ramping constraint requirement, procurement, and prices in the FMM. Figure 7 shows the daily average of the downward flexible ramping constraint requirement, procurement, and prices in the FMM. With the implementation of the flexible ramping product on November 1, 2016, calculation of the requirements consists of historical data for uncertainty with any applicable net import/export capability or credit. This effectively reduces the amount of flexible ramping the PGE BAA has to procure and, generally, the EIM system-wide area (which includes all the BAAs in the EIM, including the CAISO BAA) will drive the requirements. The market clearing process may result in procuring the PGE BAA capacity towards meeting the overall EIM-system-wide area requirement. This is the main reason why the individual PGE BAA procurement may generally fall below or be above the individual PGE BAA requirement.

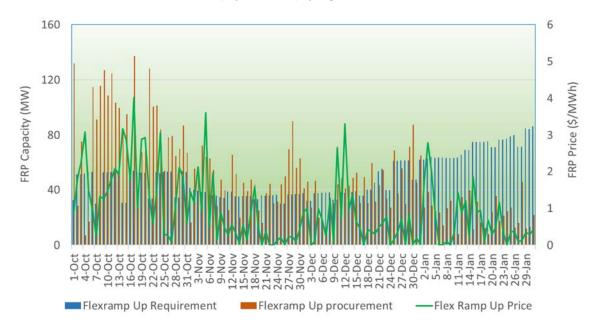


Figure 6: Daily Average requirement, procurement, and price of upward flexible ramping in the FMM in the PGE BAA.

In addition, the price trend provided in Figure 6 and Figure 7 is the nested price determined by the summation of the shadow price of the individual PGE BAA plus the shadow price of the EIM system-wide area. In January, the average upward flexible ramping capacity price was \$0.65 /MWh and the average downward flexible ramping capacity price was \$0/MWh.

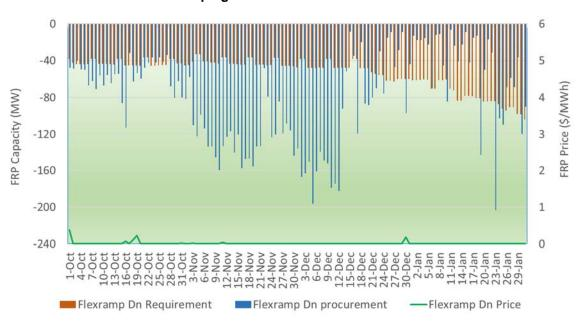


Figure 7: Daily Average requirement, procurement, and price of downward flexible ramping in the FMM in the PGE BAA.

For most of the time, the flexible ramping procurement was above the area requirements, which naturally will lead to zero prices in the PGE BAA. Still, with the EIM area binding, the net price in the PGE BAA may be greater than zero.

e. Impact on Non-EIM Nodes

With the implementation of the EIM with PacifiCorp's BAAs (PAC East and PAC West) with the first trading day on November 1, 2014, there was a price reporting issue for shared locations between the CAISO market and the EIM. These shared locations schedule energy for the CAISO BAA and are located in the EIM system-wide BAA, and have associated mirror resources. In late 2014, the CAISO worked on improving these shared locations' modelling, and reported its progress in the corresponding transitional period reports for the PAC East and PAC West BAAs. Since, there has not been an issue related to these types of locations.

Currently, the CAISO has identified a software defect that has impacted these types of locations, which were introduced in July 2017. The issue that has impacted these types of locations has to do with incorrectly adding the congestion price of EIM transfers into the market price for schedules settled at the intertie locations; this may impact schedules for imports and exports coming into the CAISO BAA, and not the transactions for EIM entities. The CAISO has been doing price corrections since the end of January and is currently evaluating the market impact retrospectively.

CERTIFICATE OF SERVICE

I hereby certify that I have served the foregoing document upon the parties listed on the official service list in the above-referenced proceeding, in accordance with the requirements of Rule 2010 of the Commission's Rules of Practice and Procedure (18 C.F.R. § 385.2010).

Dated at Folsom, California this 26th day of February, 2018.

/s/ Grace Clark
Grace Clark