

Summer Market Performance Report June 2021

Guillermo Bautista Alderete, Ph.D.

Director, Market Analysis and Forecasting

Stakeholder Meeting August 2, 2021

New instructions for raising your hand to ask a question

- If you are connected to audio through your computer or used the "call me" option, select the raise hand icon babove the chat window located on the bottom right corner of the screen. **Note**: #2 only works if you dialed into the meeting.
- If you need technical assistance during the meeting, please send a chat to the event producer.
- Please remember to state your name and affiliation before making your comment.
- You may also send your question via chat to the meeting host - Kristina Osborne.



The objective of this analysis effort is to timely assess market performance during the Summer 2021

- Report on ISO's market performance and system conditions during summer 2021 when California power grid and the Western Interconnection are particularly constrained
- Published for each month through September 2021
- Informational call scheduled after report is posted
 - Call on Monday, Aug 2 to discuss June's report
 - Visit miscellaneous stakeholder meetings webpage for more information http://www.caiso.com/informed/Pages/MeetingsEvents/MiscellaneousStakeholderMeetings/Default.aspx



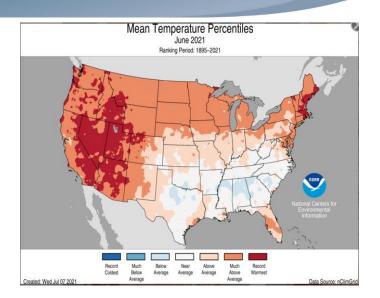
Enhancements are coming this summer as part of the Summer Readiness Initiative

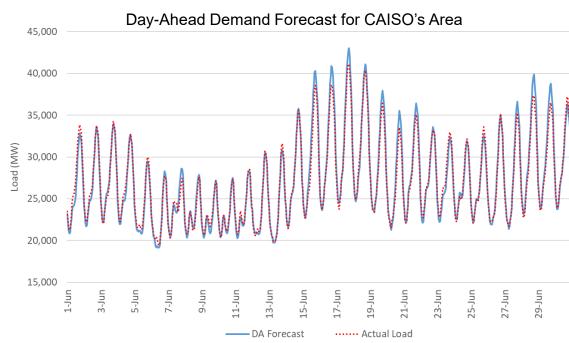
Summer enhancement	Date Implemented	Trigger	Dates/Hours Triggered
1. EIM resource capacity sufficiency test	15-Jun	Permanent feature	All the time
2. Import market incentives during tight system conditions	15-Jun	Warning or Emergency	June 17, 6-9pm
3. Intertie schedules information on OASIS	26-Jul	Permanent feature	All the time
4. Enhanced real-time pricing signals during tight supply conditions	15-Jun	Warning or Emergency	June 17, 6-9pm
5. Management of storage resources during tight system conditions	30-Jun	RUC undersupply	Not triggered
6. Reliability demand response dispatch and real-time price impacts	4-Aug	Activation of RDRR	Not active yet
Load, export and wheeling priorities	4-Aug	Permanent feature ¹	Not active yet
Interconnection process enhancements	25-May	Permanent feature	Not used yet 29-May, 11-Jun, 15-Jun,
CAISO's public communication protocols	29-May	System Event driven	27-Jun
Today's Outlook displays	4-Aug	Permanent feature	Not active yet



June's Conditions

- Two Significant Heat Events:
 - June 12 -20, 2021
 - June 24-30, 2021
- Drought Conditions throughout Western U.S leading to lower hydro production
- CAISO's system peaked on June 17 at about 41,345 MW
- Flex alerts triggered on June
 17 and 18
- Hourly Energy Conservation load reductions from 77 to 735 MWs during the net peak hours.







Page 5

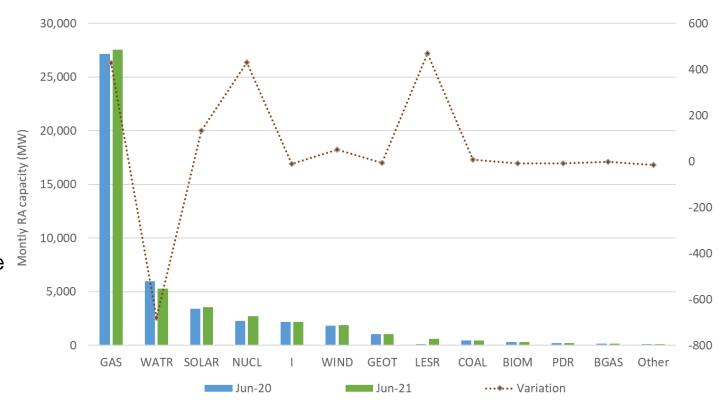
Monthly RA showings for June 2021 RA is comparable to June's 2020 values

Gas: +420MW

Hydro: -670MW

Storage: +460MW

Imports: About the same



RA June 2021: 46,113MW

RA June 2020: 45,323MW

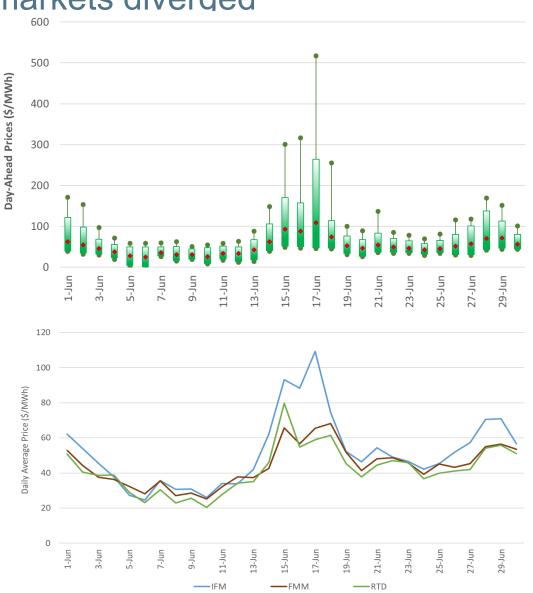


Prices across CAISO's markets diverged

Prices in the day-ahead market were higher than those in real time

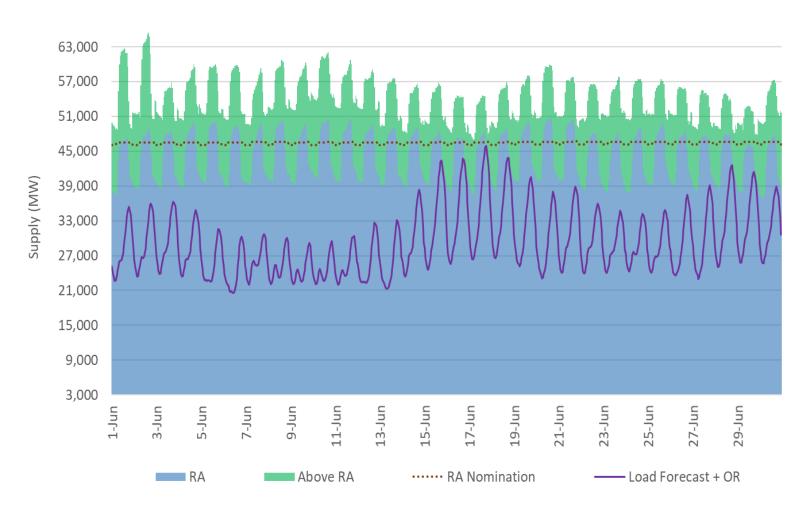
Lower demand realized in real-time

Economic transfers available in realtime



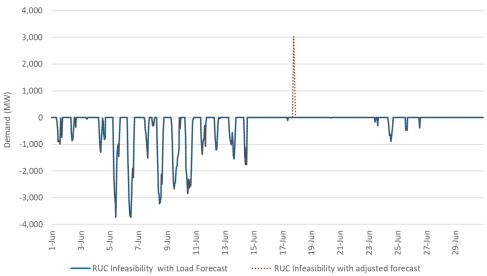


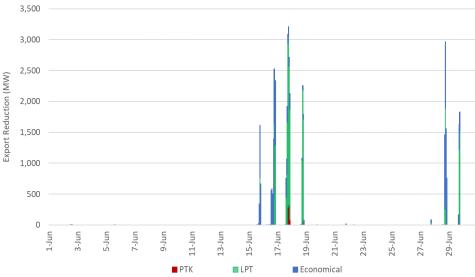
RA supply in the market was largely sufficient to cover CAISO's load needs





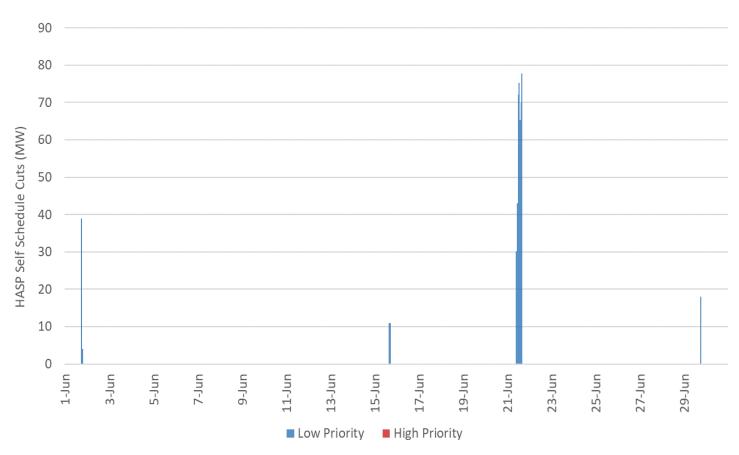
RUC had an infeasibility only on June 17, while Export were reduced in several days





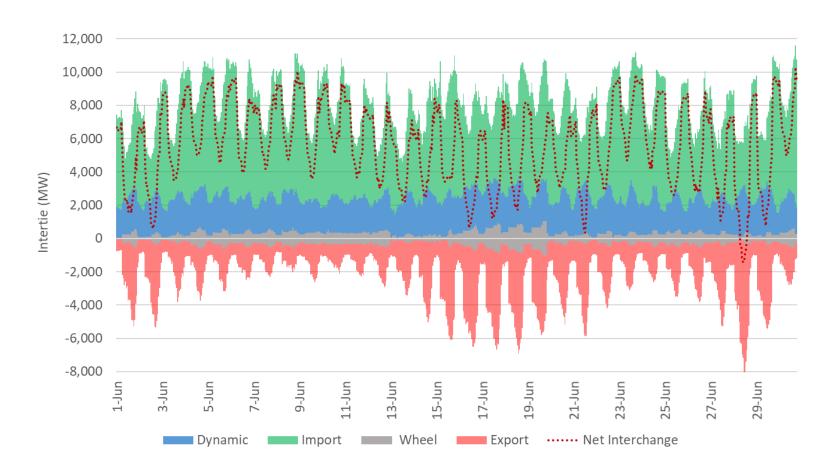


Export cuts in real-time were minimal in June since feasibility of exports is largely determined in the day-ahead timeframe



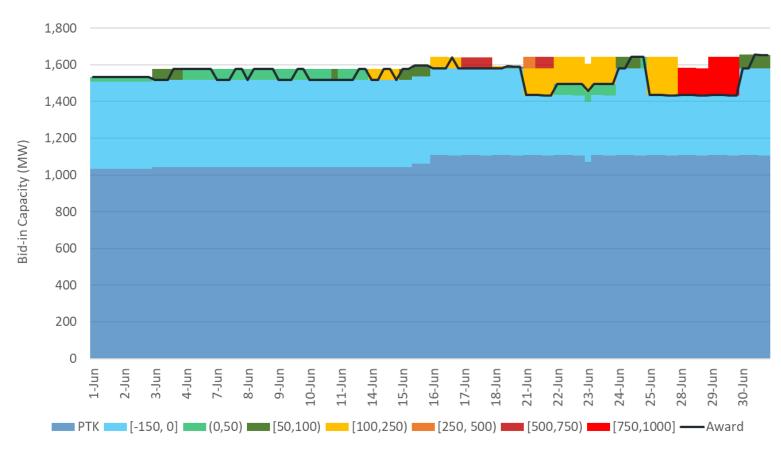


The net interchange during the two heat waves reached the low levels, becoming a net export on June 28



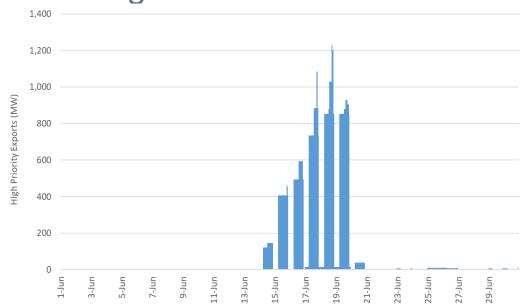


The vast majority of Static RA imports bid in the market with either a self schedule or at a prices of \$0/MWh or lower





Over 1,200MW of self scheduled wheels came in during the mid June heatwave



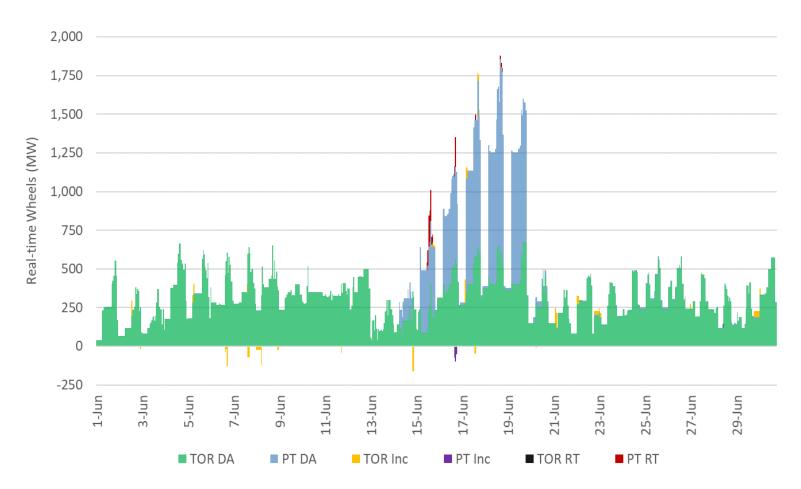
Given the existing scheduling priorities in June, all self schedule wheels were fully cleared

The maximum volume of wheels through were from the Northwest to the Southwest

	Sink						
Source	MEAD230	PaloVerde	MCCULLOUG500	MIR2	MDWP		
CFEROA	100	75					
CFETIJ		100					
CRAG	37	79					
Malin	11	317	133				
MEAD230				89			
NOB	250	413	142		125		
SYLMAR		122	122				



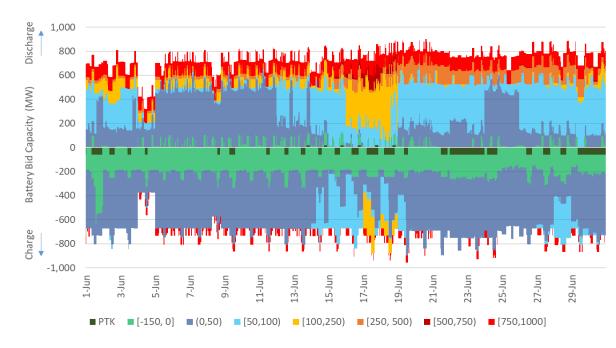
The majority of wheels cleared in the day-ahead market came as self schedules into the real-time market

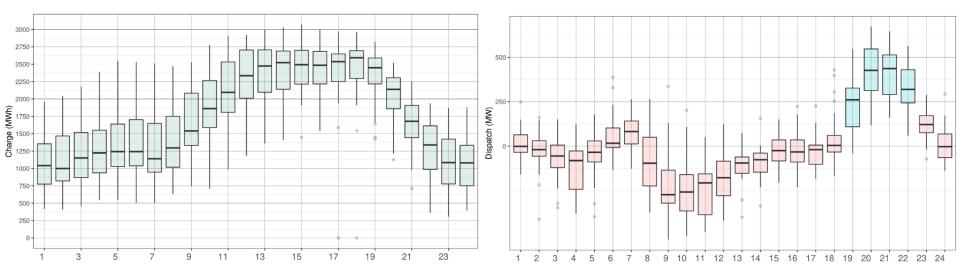




Storage resources were dispatch over 600 during peak hours, while charging in the early hours of the day

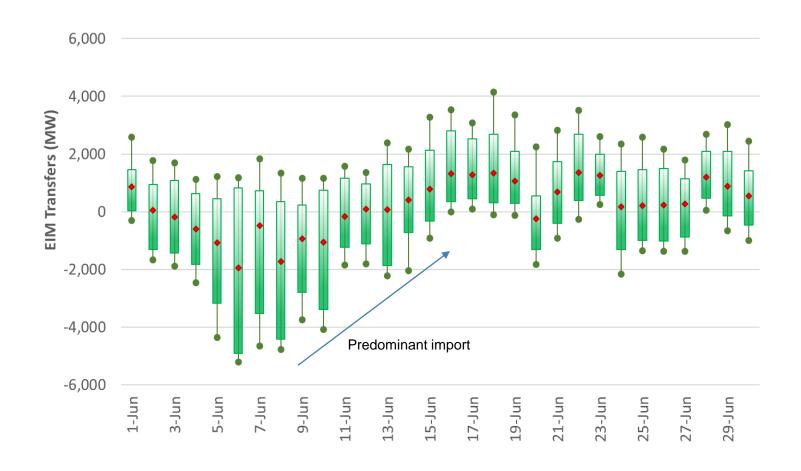
California ISO





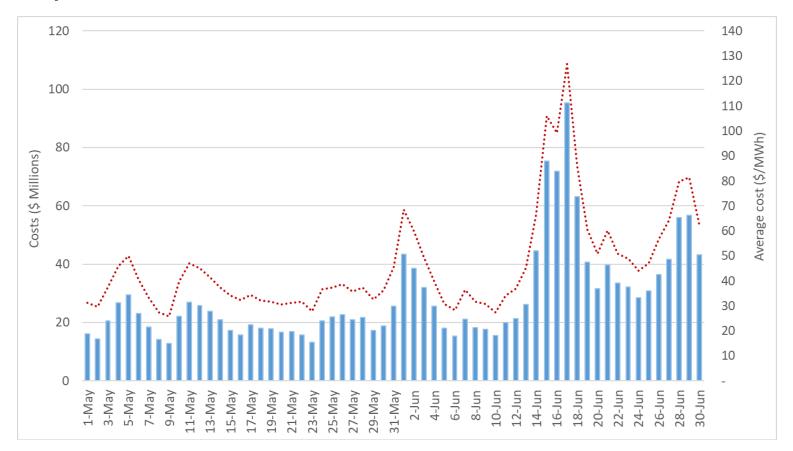
ISO Public

EIM transfers to CAISO during the mid June heatwave were predominantly in the import direction





Comparable to previous summer times, CAISO's market cost went up in mid June as higher demand settled at higher prices*



^{*}This a preliminary estimate based on settlements data, which is still subject to change



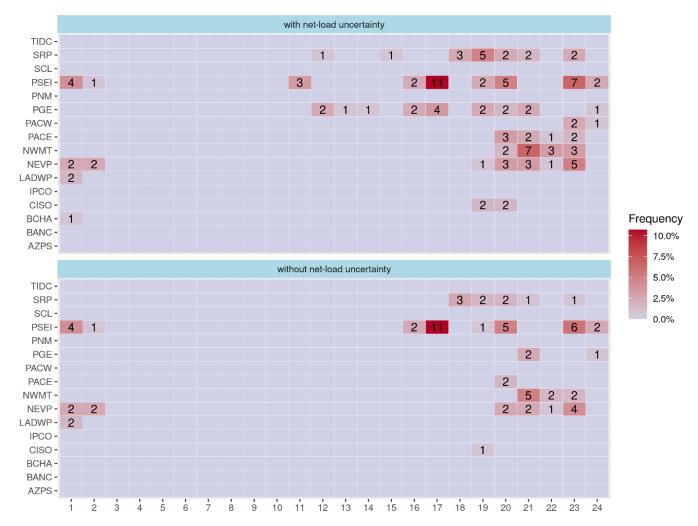
Assessment of Summer Enhancement

- A few enhancements were in production in the June timeframe
- Real-time market incentives for Imports
 - Triggered on June 17 but data not available yet to assess performance and impact
- Real-time pricing
 - A warning activated on June 17 but no Spin/Non-spin resources were released for energy
- Uncertainty component added to the capacity test
 - It increased the number of test failures across EIM areas
- Assessment of all summer enhancements will be done as they are activated in Production and data becomes available

Page 18

Enhancement to the capacity test on June 15 resulted in an increasing number of test failures across EIM

areas





Thank you!

- The presentation and report are available on the Miscellaneous Stakeholder Meetings webpage at http://www.caiso.com/informed/Pages/MeetingsEvents/MiscellaneousStakeholderMeetings/Default.aspx
- Please contact Kristina Osborne at <u>kosborne@caiso.com</u> if you have any questions following today's call.