

## Wind and Solar Curtailment February 23, 2017

This report is produced daily to provide a detailed accounting of the wind and solar renewable generation that was curtailed and the reasons why¹. This report should be read in the context of the Renewables Watch report for a more complete understanding of both renewable curtailment and generation².

Wind and solar curtailments are grouped into the following categories:

- 1. Economic Local: Market dispatch of generators with economic bids to mitigate local congestion<sup>3</sup>.
- Economic System: Market dispatch of generators with economic bids to mitigate systemwide oversupply⁴.
- 3. SelfSchCut Local: Market dispatch of self-schedules to mitigate local congestion.
- SelfSchCut System: Market dispatch of self-schedules to mitigate system-wide oversupply.
- 5. ExDispatch Local: Exceptional dispatch to mitigate local congestion.
- 6. ExDispatch System: Exceptional dispatch to mitigate system-wide oversupply.

Note: Amounts smaller than 1 MW are filtered out for simplicity. Such small curtailments are occasionally observed when forecasts are lower than Pmin when market will de-commit the unit and send the 0 MW dispatch.

CAISO/HZ 1 February 23, 2017

<sup>&</sup>lt;sup>1</sup>Only wind and solar resources can be reported in this manner because these resources have a forecast. Curtailment is defined as the difference between actual production and the forecast when actual production is less than the forecast.

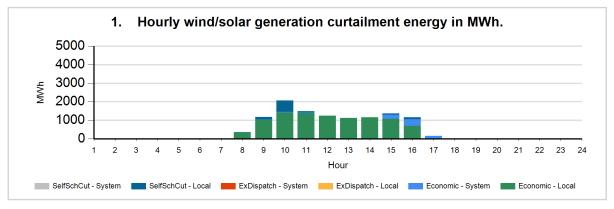
<sup>&</sup>lt;sup>2</sup>The Renewables Watch report provides daily actual renewable production within the ISO grid. It is available at: <a href="http://www.caiso.com/green/renewableswatch.html">http://www.caiso.com/green/renewableswatch.html</a>.

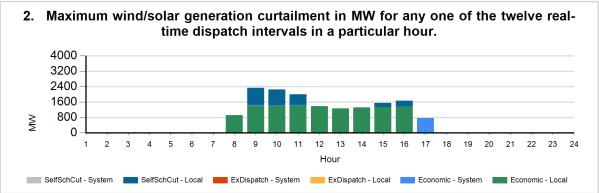
<sup>&</sup>lt;sup>3</sup>Congestion occurs when available, least-cost energy cannot be delivered to some loads because transmission facilities do not have sufficient capacity to deliver the energy.

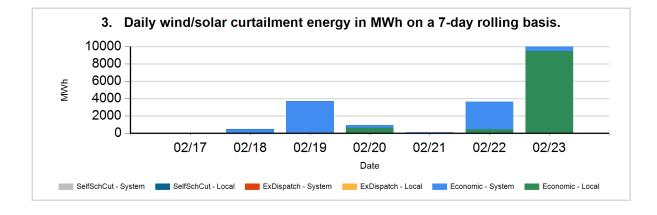
<sup>&</sup>lt;sup>4</sup>For more information on oversupply conditions, please see: https://www.caiso.com/Documents/FlexibleResourcesHelpRenewables FastFacts.pdf

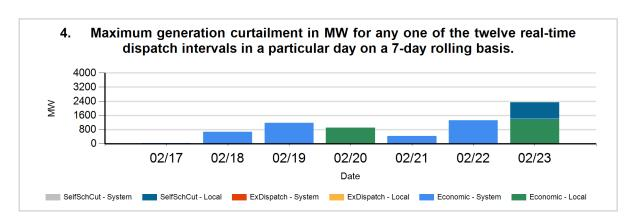


The following charts show the daily and 7-day rolling wind and solar curtailment by category, if any.









CAISO/HZ 2 February 23, 2017



## Data used to produce hourly charts

DATE	HOUR	CURT TYPE	REASON	FUEL TYPE	CURTAILED MWH	CURTAILED MW
02/23	7	Economic	Local	SOLR	0	1
02/23	8	Economic	Local	SOLR	312	843
02/23	8	Economic	Local	WIND	32	66
02/23	8	Economic	System	SOLR	5	
02/23	8	Economic	System	WIND	4	
02/23	9	Economic	Local	SOLR	856	1140
02/23	9	Economic	Local	WIND	175	258
02/23	9	Economic	System	SOLR	3	13
02/23	9	Economic	System	WIND	4	33
02/23	9	SelfSchCut	Local	SOLR	102	575
02/23	9	SelfSchCut	Local	WIND	40	309
02/23	10	Economic	Local	SOLR	1184	1193
02/23	10	Economic	Local	WIND	231	212
02/23	10	Economic	System	SOLR	14	17
02/23	10	Economic	System	WIND	24	17
02/23	10	SelfSchCut	Local	SOLR	394	512
02/23	10	SelfSchCut	Local	WIND	220	308
02/23	10	SelfSchCut	System	SOLR	2	
02/23	10	SelfSchCut	System	WIND	1	
02/23	11	Economic	Local	SOLR	1166	1158
02/23	11	Economic	Local	WIND	221	251
02/23	11	Economic	System	SOLR	11	18
02/23	11	Economic	System	WIND	13	26
02/23	11	SelfSchCut	Local	SOLR	45	298
02/23	11	SelfSchCut	Local	WIND	32	253
02/23	12	Economic	Local	SOLR	1151	1180
02/23	12	Economic	Local	WIND	100	210
02/23	13	Economic	Local	SOLR	1064	1140
02/23	13	Economic	Local	WIND	56	125



02/23	14	Economic	Local	SOLR	1059	1050
02/23	14	Economic	Local	WIND	92	262
02/23	15	Economic	Local	SOLR	888	1129
02/23	15	Economic	Local	WIND	187	211
02/23	15	Economic	System	SOLR	189	
02/23	15	Economic	System	WIND	39	
02/23	15	SelfSchCut	Local	SOLR	61	215
02/23	16	Economic	Local	SOLR	568	1112
02/23	16	Economic	Local	WIND	125	232
02/23	16	Economic	System	SOLR	297	18
02/23	16	Economic	System	WIND	69	12
02/23	16	SelfSchCut	Local	SOLR	93	270
02/23	16	SelfSchCut	Local	WIND	3	24
02/23	17	Economic	Local	SOLR	3	10
02/23	17	Economic	System	SOLR	134	706
02/23	17	Economic	System	WIND	17	49
02/23	18	Economic	Local	SOLR	0	
02/23	18	Economic	System	SOLR	0	2

The information contained in this report is preliminary and subject to change without notice. No inference, decision or conclusion should be made based on the information in this report or any series of these reports. All values are hourly average unless otherwise stated. Questions about this report should be directed to Hong Zhou at hzhou@caiso.com.

CAISO/HZ 4 February 23, 2017