

## Wind and Solar Curtailment January 28, 2023

This report is produced daily to provide a detailed accounting of the wind and solar renewable generation that was curtailed and the reasons why¹. This report should be read in the context of the Renewables Watch report for a more complete understanding of both renewable curtailment and generation².

Wind and solar curtailments are grouped into the following categories:

- 1. Economic Local: Market dispatch of generators with economic bids to mitigate local congestion<sup>3</sup>.
- 2. Economic System: Market dispatch of generators with economic bids to mitigate system-wide oversupply.
- 3. SelfSchCut Local: Market dispatch of self-schedules to mitigate local congestion.
- 4. SelfSchCut System: Market dispatch of self-schedules to mitigate system-wide oversupply.
- 5. ExDispatch Local: Exceptional dispatch to mitigate local congestion.
- 6. ExDispatch System: Exceptional dispatch to mitigate system-wide oversupply.

Note: Amounts smaller than 1 MW are filtered out for simplicity. Such small curtailments are occasionally observed when forecasts are lower than Pmin when market will de-commit the unit and send the 0 MW dispatch.

<sup>1</sup>Only wind and solar resources can be reported in this manner because these resources have a forecast. Curtailment is defined as the difference between actual production and the forecast when actual production is less than the forecast.

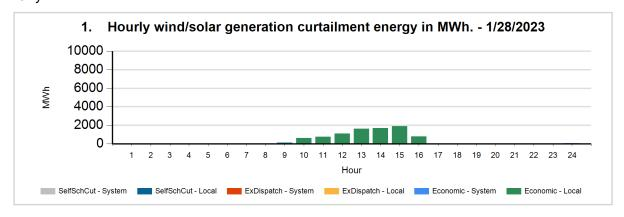
<sup>2</sup>The Renewables Watch report provides daily actual renewable production within the ISO grid. It is available at: <a href="http://www.caiso.com/green/renewableswatch.html">http://www.caiso.com/green/renewableswatch.html</a>.

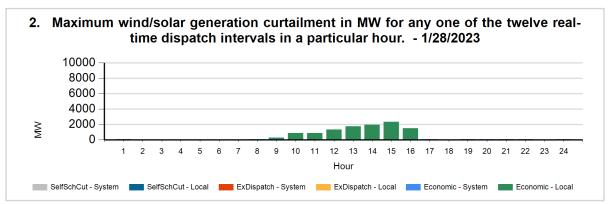
<sup>3</sup>Congestion occurs when available, least-cost energy cannot be delivered to some loads because transmission facilities do not have sufficient capacity to deliver the energy.

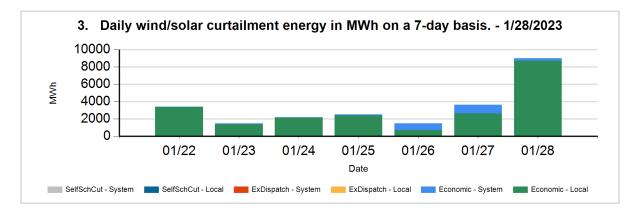
For more information on oversupply conditions, please see: <a href="https://www.caiso.com/Documents/FlexibleResourcesHelpRenewables\_FastFacts.pdf">https://www.caiso.com/Documents/FlexibleResourcesHelpRenewables\_FastFacts.pdf</a>

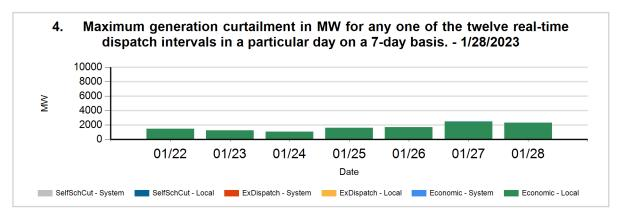


The following charts show the daily and 7-day wind and solar curtailment by category, if any.



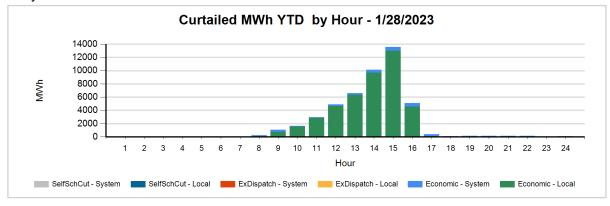




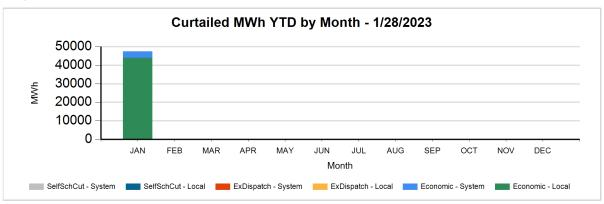




The following charts show hourly year to date wind and solar curtailment by category, if any.



The following charts show monthly year to date wind and solar curtailment by category, if any.



TYPE	YTD CURTAILED MWH - 1/28/2023
LocalEconomic	43,885
LocalSelfSchCut	0
SystemEconomic	3,583
TOTAL	47,468



## Data used to produce hourly chart

DATE	HOU R	CURT TYPE	REASON	FUEL TYPE	CURTAILED MWH	CURTAILED MW
01/28	1	Economic	Local	WIND	37	59
01/28	1	Economic	System	WIND	10	
01/28	2	Economic	Local	WIND	22	53
01/28	2	Economic	System	WIND	19	
01/28	3	Economic	Local	WIND	5	34
01/28	3	Economic	System	WIND	6	
01/28	4	Economic	Local	WIND	2	
01/28	4	Economic	System	WIND	10	22
01/28	5	Economic	Local	WIND	10	57
01/28	5	Economic	System	WIND	23	
01/28	6	Economic	Local	WIND	11	50
01/28	6	Economic	System	WIND	11	
01/28	8	Economic	System	SOLR	25	52
01/28	8	Economic	System	WIND	3	9
01/28	9	Economic	Local	SOLR	75	208
01/28	9	Economic	Local	WIND	10	11
01/28	9	Economic	System	SOLR	56	57
01/28	9	Economic	System	WIND	7	
01/28	10	Economic	Local	SOLR	631	885
01/28	10	Economic	Local	WIND	3	
01/28	11	Economic	Local	SOLR	748	856
01/28	11	Economic	Local	WIND	1	2
01/28	12	Economic	Local	SOLR	1089	1323
01/28	12	Economic	Local	WIND	2	2
01/28	13	Economic	Local	SOLR	1610	1756
01/28	13	Economic	Local	WIND	1	
01/28	14	Economic	Local	SOLR	1686	1971
01/28	14	Economic	Local	WIND	1	4
01/28	15	Economic	Local	SOLR	1886	2314
01/28	15	Economic	Local	WIND	1	
01/28	16	Economic	Local	SOLR	797	1481



01/28	16	Economic	Local	WIND	1	
01/28	17	Economic	Local	SOLR	7	
01/28	17	Economic	Local	WIND	0	
01/28	17	Economic	System	SOLR	25	95
01/28	17	Economic	System	WIND	1	2
01/28	19	Economic	Local	WIND	6	73
01/28	19	Economic	System	WIND	20	
01/28	20	Economic	Local	WIND	8	
01/28	20	Economic	System	WIND	39	78
01/28	21	Economic	Local	WIND	12	79
01/28	21	Economic	System	WIND	14	
01/28	22	Economic	Local	WIND	16	83
01/28	22	Economic	System	WIND	12	
01/28	24	Economic	Local	WIND	10	
01/28	24	Economic	System	WIND	43	82

The information contained in this report is preliminary and subject to change without notice. No inference, decision or conclusion should be made based on the information in this report or any series of these reports. All values are hourly average unless otherwise stated. Questions about this report should be directed to Short-Term Forecasting at ShortTermForecasting@caiso.com.