

Wind and Solar Curtailment March 05, 2023

This report is produced daily to provide a detailed accounting of the wind and solar renewable generation that was curtailed and the reasons why¹. This report should be read in the context of the Renewables Watch report for a more complete understanding of both renewable curtailment and generation².

Wind and solar curtailments are grouped into the following categories:

- Economic Local: Market dispatch of generators with economic bids to mitigate local congestion³.
- 2. Economic System: Market dispatch of generators with economic bids to mitigate system-wide oversupply.
- 3. SelfSchCut Local: Market dispatch of self-schedules to mitigate local congestion.
- 4. SelfSchCut System: Market dispatch of self-schedules to mitigate system-wide oversupply.
- 5. ExDispatch Local: Exceptional dispatch to mitigate local congestion.
- 6. ExDispatch System: Exceptional dispatch to mitigate system-wide oversupply.

Note: Amounts smaller than 1 MW are filtered out for simplicity. Such small curtailments are occasionally observed when forecasts are lower than Pmin when market will de-commit the unit and send the 0 MW dispatch.

¹Only wind and solar resources can be reported in this manner because these resources have a forecast. Curtailment is defined as the difference between actual production and the forecast when actual production is less than the forecast.

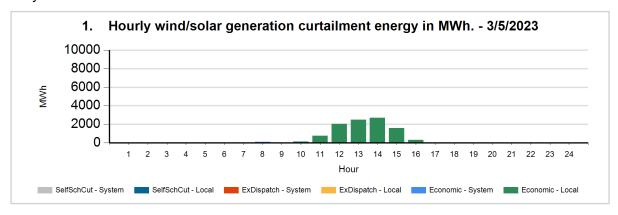
²The Renewables Watch report provides daily actual renewable production within the ISO grid. It is available at: http://www.caiso.com/green/renewableswatch.html.

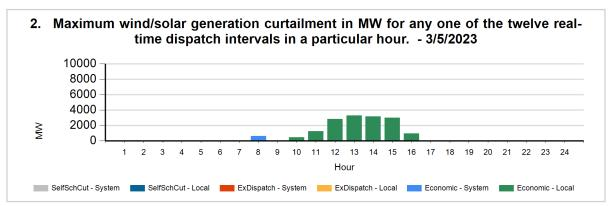
³Congestion occurs when available, least-cost energy cannot be delivered to some loads because transmission facilities do not have sufficient capacity to deliver the energy.

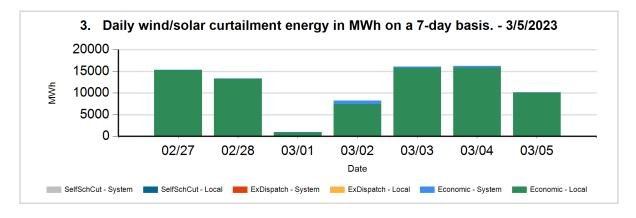
For more information on oversupply conditions, please see: https://www.caiso.com/Documents/FlexibleResourcesHelpRenewables FastFacts.pdf

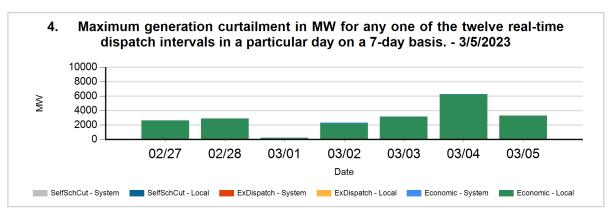


The following charts show the daily and 7-day wind and solar curtailment by category, if any.



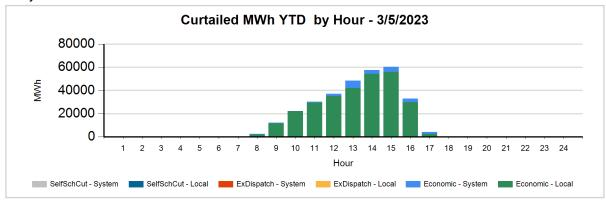




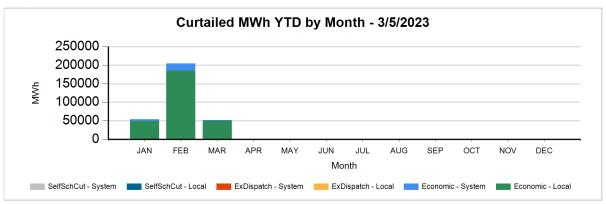




The following charts show hourly year to date wind and solar curtailment by category, if any.



The following charts show monthly year to date wind and solar curtailment by category, if any.



TYPE	YTD CURTAILED MWH - 3/5/2023
LocalEconomic	284,527
LocalSelfSchCut	7
SystemEconomic	24,300
TOTAL	308,834



Data used to produce hourly chart

DATE	HOU R	CURT TYPE	REASON	FUEL TYPE	CURTAILED MWH	CURTAILED MW
03/05	7	Economic	Local	SOLR	2	11
03/05	8	Economic	Local	SOLR	11	
03/05	8	Economic	System	SOLR	88	620
03/05	8	Economic	System	WIND	3	16
03/05	9	Economic	Local	SOLR	1	6
03/05	10	Economic	Local	SOLR	91	339
03/05	10	Economic	Local	WIND	45	107
03/05	11	Economic	Local	SOLR	612	1030
03/05	11	Economic	Local	WIND	145	235
03/05	12	Economic	Local	SOLR	1702	2408
03/05	12	Economic	Local	WIND	346	439
03/05	13	Economic	Local	SOLR	2088	2754
03/05	13	Economic	Local	WIND	388	522
03/05	14	Economic	Local	SOLR	2238	2562
03/05	14	Economic	Local	WIND	461	619
03/05	15	Economic	Local	SOLR	1239	2413
03/05	15	Economic	Local	WIND	356	595
03/05	16	Economic	Local	SOLR	224	732
03/05	16	Economic	Local	WIND	80	223
03/05	17	Economic	Local	SOLR	0	
03/05	17	Economic	Local	WIND	5	48
03/05	17	Economic	System	WIND	1	
03/05	18	Economic	Local	WIND	1	
03/05	18	Economic	System	WIND	3	4
03/05	19	Economic	Local	WIND	0	
03/05	19	Economic	System	WIND	2	4
03/05	20	Economic	Local	WIND	0	
03/05	20	Economic	System	WIND	3	4
03/05	21	Economic	System	WIND	4	4
03/05	22	Economic	Local	WIND	1	
03/05	22	Economic	System	WIND	2	4



03/05	23	Economic	Local	WIND	2	4
03/05	23	Economic	System	WIND	2	
03/05	24	Economic	Local	WIND	1	4
03/05	24	Economic	System	WIND	2	

The information contained in this report is preliminary and subject to change without notice. No inference, decision or conclusion should be made based on the information in this report or any series of these reports. All values are hourly average unless otherwise stated. Questions about this report should be directed to Short-Term Forecasting at ShortTermForecasting@caiso.com.