

## Wind and Solar Curtailment May 15, 2022

This report is produced daily to provide a detailed accounting of the wind and solar renewable generation that was curtailed and the reasons why¹. This report should be read in the context of the Renewables Watch report for a more complete understanding of both renewable curtailment and generation².

Wind and solar curtailments are grouped into the following categories:

- 1. Economic Local: Market dispatch of generators with economic bids to mitigate local congestion<sup>3</sup>.
- 2. Economic System: Market dispatch of generators with economic bids to mitigate system-wide oversupply.
- 3. SelfSchCut Local: Market dispatch of self-schedules to mitigate local congestion.
- 4. SelfSchCut System: Market dispatch of self-schedules to mitigate system-wide oversupply.
- 5. ExDispatch Local: Exceptional dispatch to mitigate local congestion.
- 6. ExDispatch System: Exceptional dispatch to mitigate system-wide oversupply.

Note: Amounts smaller than 1 MW are filtered out for simplicity. Such small curtailments are occasionally observed when forecasts are lower than Pmin when market will de-commit the unit and send the 0 MW dispatch.

<sup>1</sup>Only wind and solar resources can be reported in this manner because these resources have a forecast. Curtailment is defined as the difference between actual production and the forecast when actual production is less than the forecast.

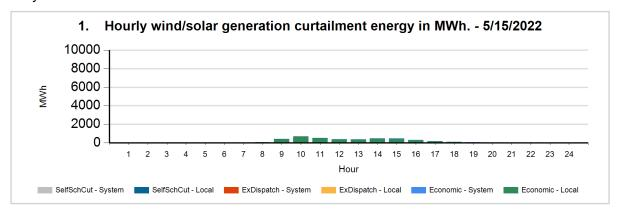
<sup>2</sup>The Renewables Watch report provides daily actual renewable production within the ISO grid. It is available at: <a href="http://www.caiso.com/green/renewableswatch.html">http://www.caiso.com/green/renewableswatch.html</a>.

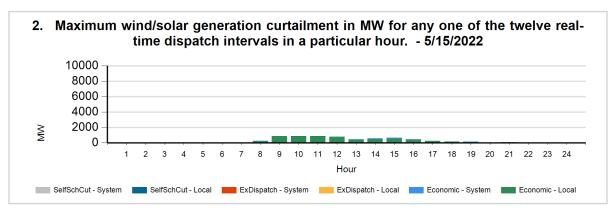
<sup>3</sup>Congestion occurs when available, least-cost energy cannot be delivered to some loads because transmission facilities do not have sufficient capacity to deliver the energy.

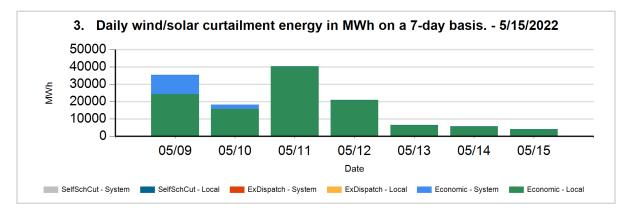
For more information on oversupply conditions, please see: <a href="https://www.caiso.com/Documents/FlexibleResourcesHelpRenewables">https://www.caiso.com/Documents/FlexibleResourcesHelpRenewables</a> FastFacts.pdf

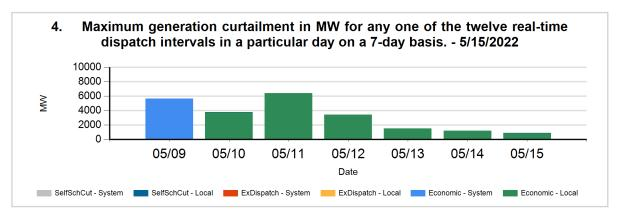


The following charts show the daily and 7-day wind and solar curtailment by category, if any.



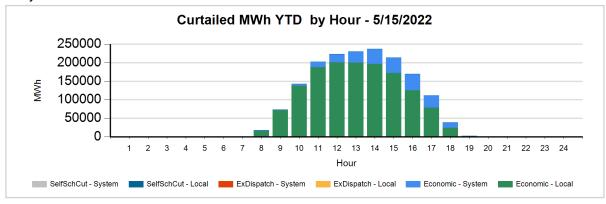




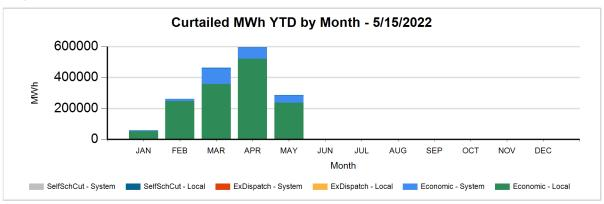




The following charts show hourly year to date wind and solar curtailment by category, if any.



The following charts show monthly year to date wind and solar curtailment by category, if any.



TYPE	YTD CURTAILED MWH - 5/15/2022
LocalEconomic	1,412,326
LocalSelfSchCut	4,650
SystemEconomic	249,211
TOTAL	1,666,186



## Data used to produce hourly chart

DATE	HOU R	CURT TYPE	REASON	FUEL TYPE	CURTAILED MWH	CURTAILED MW
05/15	7	Economic	Local	SOLR	3	22
05/15	7	Economic	System	SOLR	4	
05/15	8	Economic	Local	SOLR	47	186
05/15	8	Economic	Local	WIND	1	10
05/15	8	Economic	System	SOLR	19	20
05/15	8	SelfSchCut	Local	SOLR	2	12
05/15	9	Economic	Local	SOLR	393	844
05/15	9	Economic	Local	WIND	8	17
05/15	9	Economic	System	SOLR	1	
05/15	9	SelfSchCut	Local	SOLR	2	
05/15	10	Economic	Local	SOLR	685	866
05/15	10	Economic	Local	WIND	0	
05/15	10	Economic	System	SOLR	4	
05/15	10	Economic	System	WIND	2	
05/15	10	SelfSchCut	Local	SOLR	1	8
05/15	11	Economic	Local	SOLR	526	877
05/15	11	Economic	Local	WIND	0	
05/15	11	Economic	System	SOLR	3	
05/15	11	SelfSchCut	Local	SOLR	2	9
05/15	12	Economic	Local	SOLR	371	778
05/15	12	Economic	Local	WIND	2	2
05/15	12	Economic	System	SOLR	5	
05/15	12	SelfSchCut	Local	SOLR	2	
05/15	13	Economic	Local	SOLR	338	441
05/15	13	Economic	Local	WIND	0	
05/15	13	Economic	System	SOLR	22	8
05/15	14	Economic	Local	SOLR	439	480
05/15	14	Economic	Local	WIND	0	
05/15	14	Economic	System	SOLR	28	81
05/15	15	Economic	Local	SOLR	414	536
05/15	15	Economic	Local	WIND	2	1



05/15	15	Economic	System	SOLR	51	110
05/15	16	Economic	Local	SOLR	283	428
05/15	16	Economic	Local	WIND	2	3
05/15	16	Economic	System	SOLR	11	6
05/15	17	Economic	Local	SOLR	174	248
05/15	17	Economic	Local	WIND	2	2
05/15	17	Economic	System	SOLR	2	
05/15	17	SelfSchCut	Local	SOLR	2	
05/15	18	Economic	Local	SOLR	99	165
05/15	18	Economic	Local	WIND	2	2
05/15	19	Economic	Local	SOLR	38	79
05/15	19	Economic	Local	WIND	1	2
05/15	19	Economic	System	SOLR	22	89
05/15	19	SelfSchCut	Local	SOLR	0	
05/15	20	Economic	Local	WIND	22	50
05/15	20	Economic	System	SOLR	0	
05/15	21	Economic	Local	WIND	21	65
05/15	22	Economic	Local	WIND	2	2
05/15	23	Economic	Local	WIND	1	2
05/15	24	Economic	Local	WIND	0	2

The information contained in this report is preliminary and subject to change without notice. No inference, decision or conclusion should be made based on the information in this report or any series of these reports. All values are hourly average unless otherwise stated. Questions about this report should be directed to Short-Term Forecasting at ShortTermForecasting@caiso.com.