

## Wind and Solar Curtailment September 29, 2019

This report is produced daily to provide a detailed accounting of the wind and solar renewable generation that was curtailed and the reasons why¹. This report should be read in the context of the Renewables Watch report for a more complete understanding of both renewable curtailment and generation².

Wind and solar curtailments are grouped into the following categories:

- 1. Economic Local: Market dispatch of generators with economic bids to mitigate local congestion<sup>3</sup>.
- 2. Economic System: Market dispatch of generators with economic bids to mitigate system-wide oversupply.
- 3. SelfSchCut Local: Market dispatch of self-schedules to mitigate local congestion.
- 4. SelfSchCut System: Market dispatch of self-schedules to mitigate system-wide oversupply.
- 5. ExDispatch Local: Exceptional dispatch to mitigate local congestion.
- 6. ExDispatch System: Exceptional dispatch to mitigate system-wide oversupply.

Note: Amounts smaller than 1 MW are filtered out for simplicity. Such small curtailments are occasionally observed when forecasts are lower than Pmin when market will de-commit the unit and send the 0 MW dispatch.

<sup>1</sup>Only wind and solar resources can be reported in this manner because these resources have a forecast. Curtailment is defined as the difference between actual production and the forecast when actual production is less than the forecast.

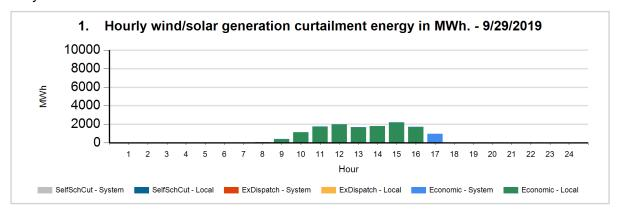
<sup>2</sup>The Renewables Watch report provides daily actual renewable production within the ISO grid. It is available at: <a href="http://www.caiso.com/green/renewableswatch.html">http://www.caiso.com/green/renewableswatch.html</a>.

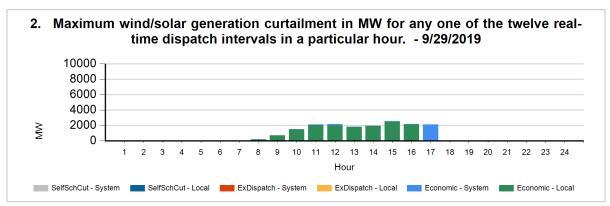
<sup>3</sup>Congestion occurs when available, least-cost energy cannot be delivered to some loads because transmission facilities do not have sufficient capacity to deliver the energy.

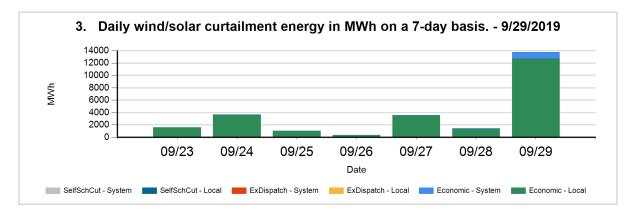
For more information on oversupply conditions, please see: https://www.caiso.com/Documents/FlexibleResourcesHelpRenewables FastFacts.pdf

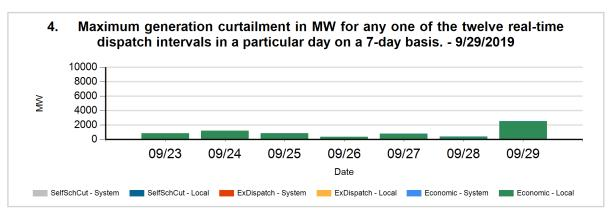


The following charts show the daily and 7-day wind and solar curtailment by category, if any.



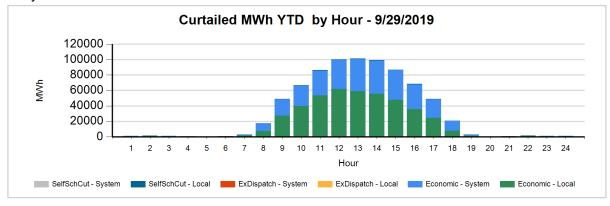




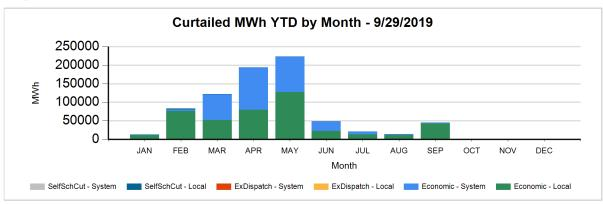




The following charts show hourly year to date wind and solar curtailment by category, if any.



The following charts show monthly year to date wind and solar curtailment by category, if any.



TYPE	YTD CURTAILED MWH - 9/29/2019
LocalEconomic	433,937
LocalSelfSchCut	6,096
SystemEconomic	322,859
TOTAL	762,892



Data used to produce hourly chart



DATE	HOU R	CURT TYPE	REASON	FUEL TYPE	CURTAILED MWH	CURTAILED MW
09/29	7	Economic	Local	SOLR	2	24
09/29	8	Economic	Local	SOLR	53	198
09/29	8	Economic	Local	WIND	0	1
09/29	8	Economic	System	SOLR	0	3
09/29	9	Economic	Local	SOLR	382	674
09/29	9	Economic	Local	WIND	12	15
09/29	10	Economic	Local	SOLR	1110	1496
09/29	10	Economic	Local	WIND	30	8
09/29	10	SelfSchCut	Local	SOLR	0	2
09/29	11	Economic	Local	SOLR	1646	1899
09/29	11	Economic	Local	WIND	91	157
09/29	11	Economic	System	SOLR	28	50
09/29	12	Economic	Local	SOLR	1748	1716
09/29	12	Economic	Local	WIND	232	302
09/29	12	Economic	System	SOLR	26	153
09/29	13	Economic	Local	SOLR	1546	1686
09/29	13	Economic	Local	WIND	125	129
09/29	13	Economic	System	SOLR	14	5
09/29	14	Economic	Local	SOLR	1660	1677
09/29	14	Economic	Local	WIND	145	290
09/29	15	Economic	Local	SOLR	1948	2209
09/29	15	Economic	Local	WIND	265	309
09/29	15	Economic	System	SOLR	5	5
09/29	16	Economic	Local	SOLR	1517	1860
09/29	16	Economic	Local	WIND	200	276
09/29	16	Economic	System	SOLR	17	43
09/29	17	Economic	Local	SOLR	7	7
09/29	17	Economic	System	SOLR	878	1890
09/29	17	Economic	System	WIND	62	239
09/29	18	Economic	Local	SOLR	1	5
09/29	22	Economic	Local	WIND	0	1
09/29	23	Economic	Local	WIND	1	2



The information contained in this report is preliminary and subject to change without notice. No inference, decision or conclusion should be made based on the information in this report or any series of these reports. All values are hourly average unless otherwise stated. Questions about this report should be directed to Short-Term Forecasting at ShortTermForecasting@caiso.com.